

Himachal Pradesh **Assembly Factbook**[™] Shimla Rural Assembly Constituency



Key Electoral Data of Shimla Rural Assembly Constituency (Vidhan Sabha)

indiastat publications

Himachal Pradesh **Assembly Factbook**[™] Shimla Rural Assembly Constituency



Shimla Rural Vidhan Sabha

Editor & Director

Dr. R.K. Thukral

Research Editor

Dr. Shafeeq Rahman

Compiled, Researched and Published by

Datanet India Pvt. Ltd.

D-100, 1st Floor, Okhla Industrial Area, Phase-I, New Delhi- 110020. Ph.: 91-11- 43580781-84 Email : support@indiastatpublications.com Website : www.indiastatelections.com

Online Book Store :

www.indiastatpublications.com

Report No. : AFB/HP-64-0125

ISBN: 978-93-5822-929-5

First Edition : January, 2018

Eighth Updated Edition : January, 2025

Price : Rs.11500/-

US\$ 310

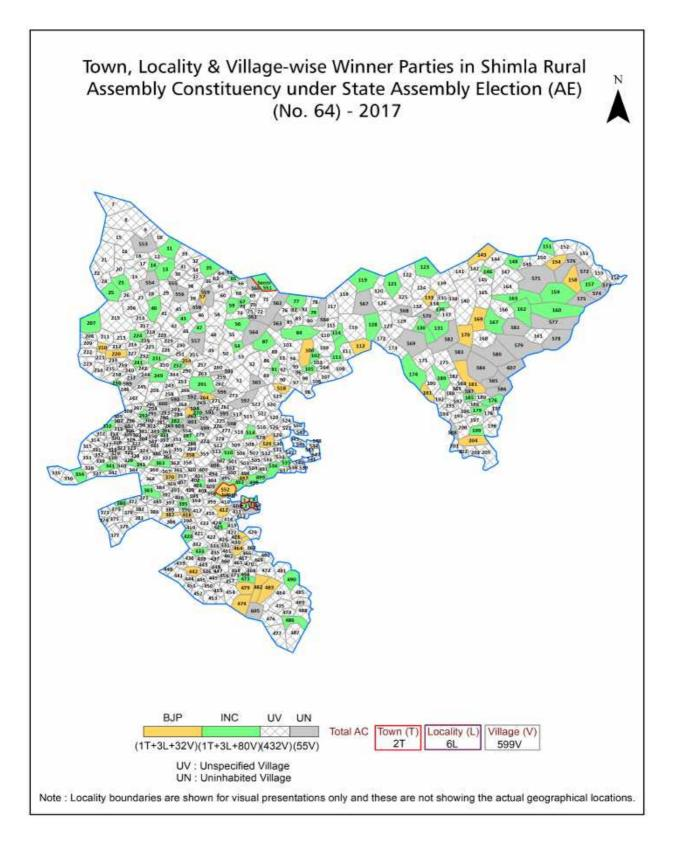
© Datanet India Pvt. Ltd.

All rights reserved. No part of this book may be reproduced, stored in a retrieval system or transmitted in any form or by any means, mechanical photocopying, photographing, scanning, recording or otherwise without the prior written permission of the publisher. Please refer to Disclaimer at page no. 162 for the use of this publication.

Printed in India

No.	Particulars	Page No.
1	Introduction Assembly Constituency - (Vidhan Sabha) at a Glance Features of Assembly as per Delimitation Commission of India (2008)	1-2
2	Location and Political Maps Location Map Boundaries of Assembly Constituency - (Vidhan Sabha) in District Boundaries of Assembly Constituency under Parliamentary Constituency - (Lok Sabha) Town, Locality & Village-wise Winner Parties- 2024, 2022, 2019, 2017, 2014, 2012 and 2009	3-11
3	Administrative Setup (2011) District Sub-district Towns Villages Inhabited Villages Uninhabited Villages Village Panchayat Intermediate Panchayat	12-39
4	Demographics (2011) Population Households Rural/Urban Population Towns and Villages by Population Size Sex Ratio (Total & 0-6 Years) Religious Population Social Population Literacy Rate	40-41
5	Electoral Features Important Dates of Last Elections Held Electors by Gender Service Electors Voters Voters Turnout Polling Stations & Average Number of Electors per Polling Station Electors by Age Group Present Elected Representatives	42-47
6	Historical Summary Election Results Vote Share of Major Parties Winning Margin (Number & Percentage) Polarity of Parties Summary Result of Assembly Segment of Parliamentary Elections 2024, 2019, 2014 and 2009 Summary Result of Assembly Elections 2022, 2017 and 2012	48-57
7	Polling Station Level Election Results Name and Number of Polling Station 2024, 2022, 2019, 2017, 2014, 2012 and 2009 Polling Station-wise Electors, Voters & Voters Turnout 2024, 2022, 2019, 2017, 2014, 2012 and 2009 Polling Station wise Elections Results 2024, 2022, 2019, 2017, 2014, 2012 and 2009	58-142
8	Share of Assembly Constituency Share of Assembly Constituency - (Vidhan Sabha) in State, District and Parliamentary Constituency - (Lok Sabha)	143
9	Socio-Economic Amenities (2011) Access to Administrative Units Agricultural, Manufacturing and Industrial Commodities Demographic Indicators Education Health & Manpower Drinking Water Supply Sanitation Entertainment and Recreations Infrastructure Power Food Allocation Distribution and Marketing of Agriculture Commodities Infrastructure Transport and Road Infrastructure Communication Banking and Financial Services Land Use Irrigation Source	145-159
10	Abbreviation & Sources	160-161
11	Disclaimer	162

Location & Political Map



Administrative Setup

List of Village Panchayat & Intermediate Panchayat (Block) Name - 2011

Village Name	Village Panchayat Name	Intermediate Panchayat Name
Aimbari (128)	Basantpur	Basantpur
Aisha (7)	Dharogra (BP)	Basantpur
Androli (51)	Ganeog (Nehra)	Mashobra
Anji (33/362)	Rampur Keonthal	Mashobra
Anji (5/74)	Chaily	Mashobra
Annun (206)	Juni	Basantpur
Anu (3)	Bag (BP)	Basantpur
Arlot (38)	Halog (Dhami)	Mashobra
Ayan (134)	Kot	Mashobra
Bachharag (23)	Bainsh	Basantpur
Badhawani (7/92)	Baicheri	Mashobra
Badog (14/159)	Ghech (Kohbag)	Mashobra
Badoh (338)	Bagi	Mashobra
Badua (67)	Shakrah	Mashobra
Bag (14/161)	Ghech (Kohbag)	Mashobra
Bag (150)	Pahal	Basantpur
Bag (62)	Khatnol	Basantpur
Bag -I (165/1)	Rewag	Basantpur
Bagagli (337)	Dhamoon	Mashobra
Bagain (126)	Shakrori	Basantpur
Bagh	-	-
Bagh (1)	Bag (BP)	Basantpur
Bagna (343)	Bagi	Mashobra
Bagri (36)	Himri (BP)	Basantpur
Baikar (1)	Okhru	Basantpur
Bain (388)	Thadi	Mashobra
Bainsh (15)	Bainsh	Basantpur
Bajhol (157)	Kotla	Basantpur
Bajhyar (27)	Halog (Dhami)	Mashobra

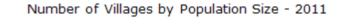


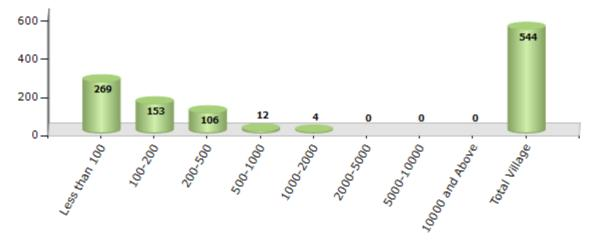


Demographics

Number of Villages by Population Size - 2011

Less than 100	100- 200	200- 500	500- 1000	1000- 2000	2000- 5000	5000- 10000	10000 and Above	Total Village	
269	153	106	12	4	0	0	0	544	

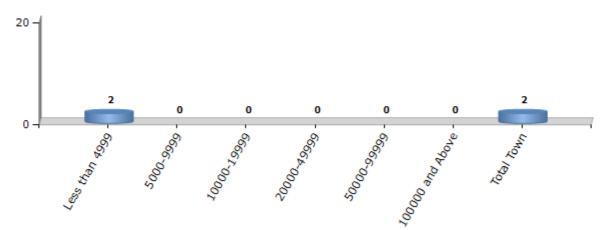




Number of Towns by Population Size - 2011

Less than	5000-9999	10000-	20000-	50000-	100000 and	Total
4999		19999	49999	99999	Above	Town
2	0	0	0	0	0	2

Number of Towns by Population Size - 2011





indiastatelections

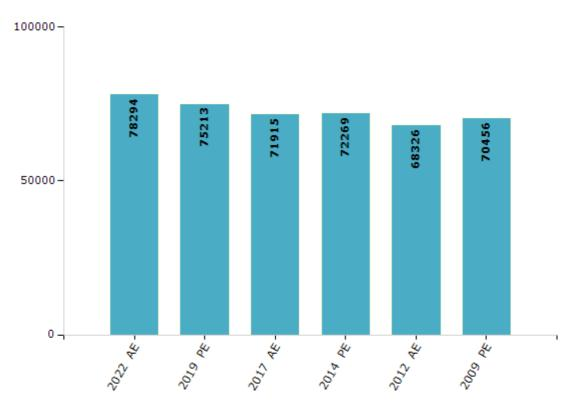


Electoral Features

Electors by Male & Female

Year	Male	Female	Others	Total	Year	Male	Female	Others	Total
2022 AE	40027	38267	0	78294	1998 AE	-	-	-	-
2019 PE	38883	36330	0	75213	1993 AE	-	-	-	-
2017 AE	37271	34644	0	71915	1990 AE	-	-	-	-
2014 PE	37628	34641	0	72269	1985 AE	-	-	-	-
2012 AE	35350	32976	0	68326	1982 AE	-	-	-	-
2009 PE	36555	33901	-	70456	1977 AE	-	-	-	-
2007 AE	-	-	-	-	1972 AE	-	-	-	-
2004 PE	-	-	-	-	1967 AE	-	-	-	-
2003 AE	-	-	-	-	1952 AE	-	-	-	-
1999 PE	-	-	-	-					

Number of Electors



Note : AE : Assembly Election, PE : Assembly Segment of Parliamentary Election

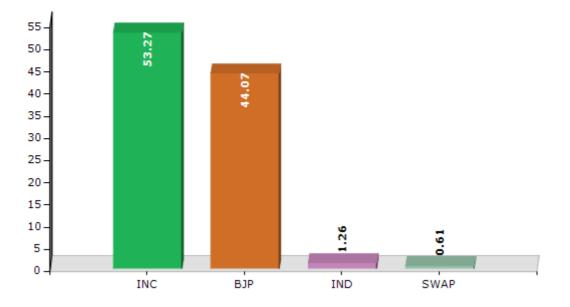
indiastatelections



Historical Summary Election Results

Summary Result of Assembly Election - 2017

Candidate Name	Party	Votes	Votes %
Vikramaditya Singh	INC	28275	53.27
Dr. Pramod Sharma	BJP	23395	44.07
M.D. Sharma	IND	668	1.26
Kushal Raj	SWAP	325	0.61
	ΝΟΤΑ	420	0.79



Votes Percentage of Top Parties - 2017



Polling Station Level Election Results

Number and Name of Polling Stations (PS) (2022)

Number of Polling Stations	Name of Polling Stations	Number of Polling Stations	Name of Polling Stations
1	Nehra	22	Basantpur 2
2	Chanawag	23	Khera
3	Macharyana	24	Padain
4	Mandolghat	25	Lunsu
5	Kandola	26	Kadarghat
6	Jamog	27	Malgi
7	Dargi	28	Ogli
8	Mandri	29	Pandoa
9	Hiwan	30	Sainj
10	Rewag	31	Kayalu
11	Sunni	32	Sandoa
12	Kangri	33	Sraiya
13	Gharyana	34	Dharogra
14	Nadukhar	35	Aisha
15	Shakrori	36	Banuna
16	Makarcha	37	Gadheri
17	Neen	38	Tharu
18	Matehni	39	Himri
19	Evag	40	Shadoh
20	Mandyalu	41	Khatnol
21	Basantpur 1	42	Devla Contd



Polling Station Level Election Results

Polling Station-wise Votes Secured by Overall Top Five Parties in Shimla Rural Assembly in Assembly Election (AE) under Shimla Parliamentary Constituency in Himachal Pradesh (2022)

Number of Polling Station	Winner - Vikramaditya Singh (INC)	Runner- up - Ravi Kumar Mehta (BJP)	3rd - Puran Dutt (RTRYDVBHMP)	4th - Balvinder Kumar Singh (BSP)	5th - Prem Kumar (AAP)	ΝΟΤΑ	Other	Total Votes Secured
36	240	97	1	1	2	1	1	343
37	220	136	7	0	1	2	4	370
38	208	156	0	3	3	1	3	374
39	102	63	1	1	1	3	0	171
40	91	108	4	0	1	1	1	206
41	294	231	89	1	5	5	2	627
42	312	176	58	1	2	2	0	551
43	70	48	30	0	1	0	0	149
44	263	156	20	4	0	0	1	444
45	313	186	8	2	1	0	0	510
46	67	75	2	1	0	0	0	145
47	397	211	18	1	0	2	2	631
48	84	38	6	0	1	1	0	130
49	250	115	5	1	3	6	1	381
50	171	81	9	4	1	3	1	270
51	75	24	2	1	0	1	0	103
52	101	36	2	0	0	0	4	143
53	82	52	1	0	1	1	2	139
54	294	98	2	2	1	7	1	405
55	135	65	2	0	0	0	1	203
56	359	162	1	2	2	0	1	527
57	507	188	3	0	3	1	3	705
58	271	101	5	1	0	0	2	380
59	366	131	30	2	3	1	0	533
60	206	140	6	2	0	3	3	360
61	142	71	4	0	2	1	1	221
62	225	85	3	2	1	0	0	316
63	113	108	3	0	0	0	0	224
64	129	142	4	1	2	0	0	278
65	338	184	7	4	0	0	1	534
66	131	62	2	0	0	2	2	199
67	25	46	0	1	0	0	0	72
68	405	260	13	1	0	2	2	683
69	377	223	14	5	3	4	1	627
70	410	148	2	2	1	5	1	569

Polling Station Level Election Results

Winner, Runner-up and 3rd Party Position & Winning Margin According to Polling Stations in Shimla Rural Assembly in Assembly Election (AE) under Shimla Parliamentary Constituency in Himachal Pradesh (2022)

73 INC 236 (63.44) BJP 124 (33.33) 112 (30.11) AAP 6 (1.61) 6 (1.61) 74 INC 203 (59.36) BJP 131 (38.3) 72 (21.06) RTRYDVBHMP 4 (1.17) 4 (1.17) 75 INC 448 (66.85) BJP 224 (30.68) 264 (36.17) RTRYDVBHMP 2 (0.5) 4 (1) 76 INC 246 (61.35) BJP 245 (39.64) 115 (8.61) RTRYDVBHMP 2 (0.69) 6 (2.07) 78 INC 145 (50) BJP 214 (33.39) 204 (31.22) RTRYDVBHMP 5 (0.78) 4 (0.62) 80 INC 230 (65.57) BJP 151 (40.05) 72 (19.1) RTRYDVBHP 5 (0.78) 4 (0.62) 81 INC 236 (51.51) BJP 110 (30.3) 136 (37.47) BSP 3 (0.83) 4 (1.11) 84 INC 349 (58.56) BJP 129 (47.82) 16 (3.49) AAP 2 (0.44) 2 (0.44) 85 INC 235 (51.31) BJP <th>Polling Station Number</th> <th>Winner Party</th> <th>Winner Votes (%)</th> <th>Runner- up Party</th> <th>Runner- up Votes (%)</th> <th>Winning Margin Votes (%)</th> <th>Third Party</th> <th>Third Party Votes (%)</th> <th>Other Votes (%)</th>	Polling Station Number	Winner Party	Winner Votes (%)	Runner- up Party	Runner- up Votes (%)	Winning Margin Votes (%)	Third Party	Third Party Votes (%)	Other Votes (%)
73 INC 236 (63.44) BJP 124 (33.33) 112 (30.11) AAP 6 (1.61) 6 (1.61) 74 INC 203 (59.36) BJP 131 (38.3) 72 (21.06) RTRVDVBHMP 4 (1.17) 4 (1.17) 75 INC 448 (66.85) BJP 224 (30.68) 264 (36.17) RTRVDVBHMP 9 (1.23) 9 (1.23) 76 INC 246 (61.35) BJP 244 (30.68) 264 (36.17) RTRVDVBHMP 2 (0.5) 4 (1) 77 INC 306 (58.25) BJP 214 (33.39) 204 (31.22) RTRVDVBHMP 5 (0.78) 4 (0.62) 80 INC 236 (55.7) BJP 151 (40.05) 72 (19.1) RTRVDVBHP 5 (1.17) 4 (0.64) 81 INC 246 (67.77) BJP 110 (30.3) 136 (37.47) BSP 3 (0.83) 4 (1.11) 84 INC 349 (58.56) BJP 219 (47.82) 16 (3.49) AAP 2 (0.44) 2 (0.44) 85 INC 235 (51.31) BJP	71	INC	130 (84.42)	BJP	21 (13.64)	109 (70.78)	RTRYDVBHMP	2 (1.3)	1 (0.65)
74 INC 203 (59.36) BJP 131 (38.3) 72 (21.06) RTRYDVBHMP 4 (1.17) 4 (1.17) 75 INC 488 (66.85) BJP 224 (30.68) 264 (36.17) RTRYDVBHMP 9 (1.23) 9 (1.23) 76 INC 246 (61.35) BJP 149 (37.16) 97 (24.19) RTRYDVBHMP 2 (0.5) 4 (1) 77 INC 360 (58.25) BJP 245 (39.64) 115 (18.61) RTRYDVBHMP 7 (0.5) 4 (0.67) 78 INC 413 (55.21) BJP 131 (32.32) 142 (33.25) RTRYDVBHMP 5 (0.78) 4 (0.62) 80 INC 280 (65.57) BJP 138 (32.32) 142 (33.25) RTRYDVBHMP 5 (1.17) 4 (0.94) 81 INC 223 (59.15) BJP 151 (40.05) 72 (19.1) RTRYDVBHMP 3 (0.8) 0 (0) 82 INC 349 (58.56) BJP 236 (3.6) 113 (18.96) BSP 3 (0.5) 8 (1.41) 84 INC 235 (51.31)	72	INC	264 (57.02)	BJP	182 (39.31)	82 (17.71)	RTRYDVBHMP	8 (1.73)	9 (1.94)
75 INC 488 (66.85) BJP 224 (30.68) 264 (36.17) RTRYDVBHMP 9 (1.23) 76 INC 246 (61.35) BJP 149 (37.16) 97 (24.19) RTRYDVBHMP 2 (0.5) 4 (1) 77 INC 360 (58.25) BJP 245 (39.64) 115 (18.61) RTRYDVBHMP 7 (0.69) 6 (2.07) 78 INC 418 (50) BJP 137 (47.24) 8 (2.76) RTRYDVBHMP 5 (0.69) 6 (2.07) 79 INC 418 (65.57) BJP 138 (32.32) 142 (33.29) RTRYDVBHMP 5 (1.17) 4 (0.64) 81 INC 223 (59.15) BJP 151 (40.05) 72 (19.1) RTRYDVBHMP 3 (0.8) 0 (0) 82 INC 246 (67.77) BJP 110 (30.3) 136 (37.47) BSP 3 (0.5) 8 (1.13) 84 INC 233 (55.0 BJP 236 (39.6) 113 (18.96) BSP 3 (0.5) 8 (1.33) 87 INC 339 (65.7) BJP 159 (27.8) </td <td>73</td> <td>INC</td> <td>236 (63.44)</td> <td>BJP</td> <td>124 (33.33)</td> <td>112 (30.11)</td> <td>AAP</td> <td>6 (1.61)</td> <td>6 (1.61)</td>	73	INC	236 (63.44)	BJP	124 (33.33)	112 (30.11)	AAP	6 (1.61)	6 (1.61)
76 INC 246 (61.35) BJP 149 (37.16) 97 (24.19) RTRYDVBHMP 2 (0.5) 4 (1) 77 INC 360 (58.25) BJP 245 (39.64) 115 (18.61) RTRYDVBHMP 7 (1.13) 6 (0.97) 78 INC 145 (50) BJP 137 (47.24) 8 (2.76) RTRYDVBHMP 2 (0.69) 6 (2.07) 79 INC 418 (65.21) BJP 214 (33.39) 204 (31.82) RTRYDVBHMP 5 (0.78) 4 (0.62) 80 INC 280 (65.57) BJP 138 (32.32) 142 (33.25) RTRYDVBHMP 5 (0.78) 4 (0.62) 81 INC 246 (61.15) BJP 151 (40.05) 72 (19.1) RTRYDVBHMP 3 (0.8) 0.010 82 INC 246 (67.77) BJP 110 (30.3) 136 (37.47) BSP 3 (0.5) 8 (1.34) 85 INC 235 (51.31) BJP 219 (47.82) 16 (2.49) AAP 2 (0.44) 2 (0.44) 86 INC 239 (55.7) BJP </td <td>74</td> <td>INC</td> <td>203 (59.36)</td> <td>BJP</td> <td>131 (38.3)</td> <td>72 (21.06)</td> <td>RTRYDVBHMP</td> <td>4 (1.17)</td> <td>4 (1.17)</td>	74	INC	203 (59.36)	BJP	131 (38.3)	72 (21.06)	RTRYDVBHMP	4 (1.17)	4 (1.17)
77 INC 360 (58.25) BJP 245 (39.64) 115 (18.61) RTRYDVBHMP 7 (1.13) 6 (0.97) 78 INC 145 (50) BJP 137 (47.24) 8 (2.76) RTRYDVBHMP 2 (0.69) 6 (2.07) 79 INC 418 (65.21) BJP 214 (33.39) 204 (31.82) RTRYDVBHMP 5 (0.78) 4 (0.62) 80 INC 280 (65.57) BJP 138 (32.32) 142 (33.25) RTRYDVBHMP 5 (0.78) 4 (0.62) 81 INC 223 (59.15) BJP 138 (32.32) 142 (33.25) RTRYDVBHMP 3 (0.8) 0 (0) 82 INC 446 (61.15) BJP 216 (36.8) 185 (24.27) AAP 7 (0.92) 8 (1.65) 83 INC 236 (57.7) BJP 110 (30.3) 136 (37.47) BSP 3 (0.5) 8 (1.34) 85 INC 235 (51.31) BJP 219 (47.82) 16 (3.49) AAP 2 (0.44) 2 (0.44) 86 INC 339 (65.7) BJP <td>75</td> <td>INC</td> <td>488 (66.85)</td> <td>BJP</td> <td>224 (30.68)</td> <td>264 (36.17)</td> <td>RTRYDVBHMP</td> <td>9 (1.23)</td> <td>9 (1.23)</td>	75	INC	488 (66.85)	BJP	224 (30.68)	264 (36.17)	RTRYDVBHMP	9 (1.23)	9 (1.23)
78 INC 145 (50) BJP 137 (47.24) 8 (2.76) RTRYDVBHMP 2 (0.69) 6 (2.07) 79 INC 418 (65.21) BJP 214 (33.39) 204 (31.82) RTRYDVBHMP 5 (0.78) 4 (0.62) 80 INC 280 (65.57) BJP 138 (32.32) 142 (33.25) RTRYDVBHMP 5 (0.78) 4 (0.62) 81 INC 223 (59.15) BJP 138 (32.32) 142 (33.25) RTRYDVBHMP 3 (0.8) 0 (0) 82 INC 466 (61.15) BJP 281 (36.88) 185 (24.27) AAP 7 (0.92) 8 (1.05) 83 INC 246 (67.77) BJP 110 (30.3) 136 (37.47) BSP 3 (0.83) 4 (1.1) 84 INC 233 (51.31) BJP 219 (47.82) 16 (3.49) AAP 2 (0.44) 2 (0.44) 85 INC 233 (55.7) BJP 169 (32.75) 170 (32.95) BSP 4 (0.78) 4 (0.78) 88 INC 164 (50.46) BJP	76	INC	246 (61.35)	BJP	149 (37.16)	97 (24.19)	RTRYDVBHMP	2 (0.5)	4 (1)
79 INC 418 (65.21) BJP 214 (33.39) 204 (31.82) RTRYDVBHMP 5 (0.78) 4 (0.62) 80 INC 280 (65.57) BJP 138 (32.32) 142 (33.25) RTRYDVBHMP 5 (1.17) 4 (0.94) 81 INC 223 (59.15) BJP 151 (40.05) 72 (19.1) RTRYDVBHMP 3 (0.8) 0 (0) 82 INC 466 (61.15) BJP 281 (36.8) 185 (24.27) AAP 7 (0.92) 8 (1.05) 83 INC 246 (67.77) BJP 110 (30.3) 136 (37.47) BSP 3 (0.8) 4 (1.1) 84 INC 349 (58.56) BJP 219 (47.82) 101 (2.44) BSP 2 (0.44) 2 (0.44) 86 INC 139 (55.7) BJP 153 (47.08) 11 (3.38) RTRYDVBHMP 2 (0.62) 6 (1.83) 88 INC 164 (50.46) BJP 153 (47.08) 11 (3.38) RTRYDVBHMP 2 (0.62) 6 (1.81) 90 BJP 271 (50.47) INC <td>77</td> <td>INC</td> <td>360 (58.25)</td> <td>BJP</td> <td>245 (39.64)</td> <td>115 (18.61)</td> <td>RTRYDVBHMP</td> <td>7 (1.13)</td> <td>6 (0.97)</td>	77	INC	360 (58.25)	BJP	245 (39.64)	115 (18.61)	RTRYDVBHMP	7 (1.13)	6 (0.97)
B0 INC 280 (65.57) BJP 138 (32.32) 142 (33.25) RTRYDVBHMP 5 (1.17) 4 (0.94) 81 INC 223 (59.15) BJP 151 (40.05) 72 (19.1) RTRYDVBHMP 3 (0.8) 0 (0) 82 INC 466 (61.15) BJP 281 (36.88) 185 (24.27) AAP 7 (0.92) 8 (1.05) 83 INC 246 (67.77) BJP 110 (30.3) 136 (37.47) BSP 3 (0.83) 4 (1.1) 84 INC 349 (58.56) BJP 226 (39.6) 113 (18.96) BSP 3 (0.5) 8 (1.34) 85 INC 235 (51.31) BJP 192 (38.87) 101 (20.44) BSP 5 (1.01) 4 (0.81) 86 INC 164 (50.46) BJP 159 (47.08) 11 (3.38) RTRYDVBHMP 2 (0.62) 6 (1.85) 88 INC 164 (50.46) BJP 104 (41.6) 37 (14.8) BSP 2 (0.8) 3 (12) 90 BJP 271 (50.47) INC 2	78	INC	145 (50)	BJP	137 (47.24)	8 (2.76)	RTRYDVBHMP	2 (0.69)	6 (2.07)
B1 INC 223 (59.15) BJP 151 (40.05) 72 (19.1) RTRYDVBHMP 3 (0.8) 0 (0) B2 INC 466 (61.15) BJP 281 (36.88) 185 (24.27) AAP 7 (0.92) 8 (1.05) B3 INC 246 (67.77) BJP 110 (30.3) 136 (37.47) BSP 3 (0.83) 4 (1.1) B4 INC 349 (58.56) BJP 236 (39.6) 113 (18.96) BSP 3 (0.5) 8 (1.34) B5 INC 233 (55.7) BJP 192 (38.87) 101 (20.44) BSP 5 (1.01) 4 (0.81) B7 INC 339 (65.7) BJP 199 (32.75) 170 (32.95) BSP 4 (0.78) 4 (0.78) B8 INC 164 (50.46) BJP 104 (41.6) 37 (14.8) BSP 2 (0.62) 6 (1.85) B9 INC 210 (51.76) BJP 197 (46.35) 23 (5.41) BSP 2 (0.47) 6 (1.12) 12 (2.23) 91 INC 220 (51.76) BJP	79	INC	418 (65.21)	BJP	214 (33.39)	204 (31.82)	RTRYDVBHMP	5 (0.78)	4 (0.62)
B2 INC 466 (61.15) BJP 281 (36.88) 185 (24.27) AAP 7 (0.92) 8 (1.05) B3 INC 246 (67.77) BJP 110 (30.3) 136 (37.47) BSP 3 (0.83) 4 (1.1) B4 INC 349 (58.56) BJP 236 (39.6) 113 (18.96) BSP 3 (0.5) 8 (1.34) 85 INC 235 (51.31) BJP 219 (47.82) 16 (3.49) AAP 2 (0.44) 2 (0.44) 86 INC 293 (59.31) BJP 192 (38.87) 101 (20.44) BSP 5 (1.01) 4 (0.81) 87 INC 164 (50.46) BJP 153 (47.08) 11 (3.38) RTRYDVBHMP 2 (0.62) 6 (1.85) 88 INC 141 (56.4) BJP 104 (41.6) 37 (14.8) BSP 2 (0.8) 3 (1.2) 90 BJP 271 (50.47) INC 248 (46.18) 23 (4.29) IND (PK) 6 (1.12) 12 (2.23) 91 INC 220 (51.76) BJP 218 (31	80	INC	280 (65.57)	BJP	138 (32.32)	142 (33.25)	RTRYDVBHMP	5 (1.17)	4 (0.94)
83 INC 246 (67.77) BJP 110 (30.3) 136 (37.47) BSP 3 (0.83) 4 (1.1) 84 INC 349 (58.56) BJP 236 (39.6) 113 (18.96) BSP 3 (0.5) 8 (1.34) 85 INC 235 (51.31) BJP 219 (47.82) 16 (3.49) AAP 2 (0.44) 2 (0.44) 86 INC 293 (59.31) BJP 192 (38.87) 101 (20.44) BSP 5 (1.01) 4 (0.81) 87 INC 339 (65.7) BJP 169 (32.75) 170 (32.95) BSP 4 (0.78) 4 (0.78) 88 INC 164 (50.46) BJP 104 (41.6) 37 (14.8) BSP 2 (0.62) 6 (1.85) 89 INC 141 (56.4) BJP 197 (46.35) 23 (5.41) BSP 2 (0.47) 6 (1.41) 90 BJP 271 (50.47) INC 248 (46.18) 23 (4.29) IND (PK) 6 (1.2) 12 (2.23) 91 INC 205 (51.76) BJP 218 (31.28) <td>81</td> <td>INC</td> <td>223 (59.15)</td> <td>BJP</td> <td>151 (40.05)</td> <td>72 (19.1)</td> <td>RTRYDVBHMP</td> <td>3 (0.8)</td> <td>0 (0)</td>	81	INC	223 (59.15)	BJP	151 (40.05)	72 (19.1)	RTRYDVBHMP	3 (0.8)	0 (0)
84 INC 349 (58.56) BJP 236 (39.6) 113 (18.96) BSP 3 (0.5) 8 (1.34) 85 INC 235 (51.31) BJP 219 (47.82) 16 (3.49) AAP 2 (0.44) 2 (0.44) 86 INC 293 (59.31) BJP 192 (38.87) 101 (20.44) BSP 5 (1.01) 4 (0.81) 87 INC 339 (65.7) BJP 169 (32.75) 170 (32.95) BSP 4 (0.78) 4 (0.78) 88 INC 164 (50.46) BJP 153 (47.08) 11 (3.38) RTRYDVBHMP 2 (0.62) 6 (1.85) 89 INC 141 (56.4) BJP 104 (41.6) 37 (14.8) BSP 2 (0.8) 3 (1.2) 90 BJP 271 (50.47) INC 248 (46.18) 23 (4.29) IND (PK) 6 (1.12) 12 (2.23) 91 INC 220 (51.76) BJP 197 (46.35) 23 (5.41) BSP 2 (0.47) 6 (1.41) 92 INC 379 (59.78) BJP 218 (31.	82	INC	466 (61.15)	BJP	281 (36.88)	185 (24.27)	AAP	7 (0.92)	8 (1.05)
85INC235 (51.31)BJP219 (47.82)16 (3.49)AAP2 (0.44)2 (0.44)86INC293 (59.31)BJP192 (38.87)101 (20.44)BSP5 (1.01)4 (0.81)87INC339 (65.7)BJP169 (32.75)170 (32.95)BSP4 (0.78)4 (0.78)88INC164 (50.46)BJP153 (47.08)11 (3.38)RTRYDVBHMP2 (0.62)6 (1.85)89INC141 (56.4)BJP104 (41.6)37 (14.8)BSP2 (0.8)3 (1.2)90BJP271 (50.47)INC248 (46.18)23 (4.29)IND (PK)6 (1.12)12 (2.23)91INC220 (51.76)BJP197 (46.35)23 (5.41)BSP2 (0.47)6 (1.41)92INC468 (67.14)BJP224 (35.33)155 (24.45)BSP12 (1.89)19 (3)94INC217 (68.24)BJP96 (30.19)121 (38.05)BSP2 (0.63)3 (0.94)95INC364 (68.94)BJP154 (29.17)210 (39.77)IND (PK)4 (0.76)6 (1.14)96INC201 (52.76)BJP174 (45.67)27 (7.09)BSP2 (0.52)4 (1.05)97INC191 (47.63)BJP157 (39.15)34 (8.48)IND (PK)43 (10.72)10 (2.49)98BJP185 (51.53)INC163 (45.4)22 (6.13)RTRYDVBHMP5 (1.39)6 (1.72)99INC306 (64.69)BJP158 (33.4)<	83	INC	246 (67.77)	BJP	110 (30.3)	136 (37.47)	BSP	3 (0.83)	4 (1.1)
86 INC 293 (59.31) BJP 192 (38.87) 101 (20.44) BSP 5 (1.01) 4 (0.81) 87 INC 339 (65.7) BJP 169 (32.75) 170 (32.95) BSP 4 (0.78) 4 (0.78) 88 INC 164 (50.46) BJP 153 (47.08) 11 (3.38) RTRYDVBHMP 2 (0.62) 6 (1.85) 89 INC 141 (56.4) BJP 104 (41.6) 37 (14.8) BSP 2 (0.8) 3 (1.2) 90 BJP 271 (50.47) INC 248 (46.18) 23 (4.29) IND (PK) 6 (1.12) 12 (2.23) 91 INC 220 (51.76) BJP 197 (46.35) 23 (5.41) BSP 2 (0.47) 6 (1.41) 92 INC 468 (67.14) BJP 218 (31.28) 250 (35.86) AAP 4 (0.57) 7 (1) 93 INC 379 (59.78) BJP 224 (35.33) 155 (24.45) BSP 12 (1.89) 19 (3) 94 INC 217 (68.24) BJP 96 (30.1	84	INC	349 (58.56)	BJP	236 (39.6)	113 (18.96)	BSP	3 (0.5)	8 (1.34)
87 INC 339 (65.7) BJP 169 (32.75) 170 (32.95) BSP 4 (0.78) 4 (0.78) 88 INC 164 (50.46) BJP 153 (47.08) 11 (3.38) RTRYDVBHMP 2 (0.62) 6 (1.85) 89 INC 141 (56.4) BJP 104 (41.6) 37 (14.8) BSP 2 (0.8) 3 (1.2) 90 BJP 271 (50.47) INC 248 (46.18) 23 (4.29) IND (PK) 6 (1.12) 12 (2.23) 91 INC 220 (51.76) BJP 197 (46.35) 23 (5.41) BSP 2 (0.47) 6 (1.41) 92 INC 468 (67.14) BJP 218 (31.28) 250 (35.86) AAP 4 (0.57) 7 (1) 93 INC 379 (59.78) BJP 224 (35.33) 155 (24.45) BSP 12 (1.89) 19 (3) 94 INC 217 (68.24) BJP 96 (30.19) 121 (38.05) BSP 2 (0.63) 3 (0.94) 95 INC 364 (68.94) BJP 154 (29.1	85	INC	235 (51.31)	BJP	219 (47.82)	16 (3.49)	AAP	2 (0.44)	2 (0.44)
88 INC 164 (50.46) BJP 153 (47.08) 11 (3.38) RTRYDVBHMP 2 (0.62) 6 (1.85) 89 INC 141 (56.4) BJP 104 (41.6) 37 (14.8) BSP 2 (0.8) 3 (1.2) 90 BJP 271 (50.47) INC 248 (46.18) 23 (4.29) IND (PK) 6 (1.12) 12 (2.23) 91 INC 220 (51.76) BJP 197 (46.35) 23 (5.41) BSP 2 (0.47) 6 (1.41) 92 INC 468 (67.14) BJP 218 (31.28) 250 (35.86) AAP 4 (0.57) 7 (1) 93 INC 379 (59.78) BJP 224 (35.33) 155 (24.45) BSP 12 (1.89) 19 (3) 94 INC 217 (68.24) BJP 96 (30.19) 121 (38.05) BSP 2 (0.63) 3 (0.94) 95 INC 364 (68.94) BJP 154 (29.17) 210 (39.77) IND (PK) 4 (0.76) 6 (1.14) 96 INC 201 (52.76) BJP 157	86	INC	293 (59.31)	BJP	192 (38.87)	101 (20.44)	BSP	5 (1.01)	4 (0.81)
89INC141 (56.4)BJP104 (41.6)37 (14.8)BSP2 (0.8)3 (1.2)90BJP271 (50.47)INC248 (46.18)23 (4.29)IND (PK)6 (1.12)12 (2.23)91INC220 (51.76)BJP197 (46.35)23 (5.41)BSP2 (0.47)6 (1.41)92INC468 (67.14)BJP218 (31.28)250 (35.86)AAP4 (0.57)7 (1)93INC379 (59.78)BJP224 (35.33)155 (24.45)BSP12 (1.89)19 (3)94INC217 (68.24)BJP96 (30.19)121 (38.05)BSP2 (0.63)3 (0.94)95INC364 (68.94)BJP154 (29.17)210 (39.77)IND (PK)4 (0.76)6 (1.14)96INC201 (52.76)BJP174 (45.67)27 (7.09)BSP2 (0.52)4 (1.05)97INC191 (47.63)BJP157 (39.15)34 (8.48)IND (PK)43 (10.72)10 (2.49)98BJP185 (51.53)INC163 (45.4)22 (6.13)RTRYDVBHMP5 (1.39)6 (1.67)99INC306 (64.69)BJP158 (33.4)148 (31.29)AAP3 (0.63)6 (1.27)100INC240 (61.38)BJP130 (29.08)165 (36.92)AAP9 (2.01)13 (2.91)101INC295 (66)BJP130 (29.08)165 (36.92)AAP9 (2.01)13 (2.91)	87	INC	339 (65.7)	BJP	169 (32.75)	170 (32.95)	BSP	4 (0.78)	4 (0.78)
90BJP271 (50.47)INC248 (46.18)23 (4.29)IND (PK)6 (1.12)12 (2.23)91INC220 (51.76)BJP197 (46.35)23 (5.41)BSP2 (0.47)6 (1.41)92INC468 (67.14)BJP218 (31.28)250 (35.86)AAP4 (0.57)7 (1)93INC379 (59.78)BJP224 (35.33)155 (24.45)BSP12 (1.89)19 (3)94INC217 (68.24)BJP96 (30.19)121 (38.05)BSP2 (0.63)3 (0.94)95INC364 (68.94)BJP154 (29.17)210 (39.77)IND (PK)4 (0.76)6 (1.14)96INC201 (52.76)BJP174 (45.67)27 (7.09)BSP2 (0.52)4 (1.05)97INC191 (47.63)BJP157 (39.15)34 (8.48)IND (PK)43 (10.72)10 (2.49)98BJP185 (51.53)INC163 (45.4)22 (6.13)RTRYDVBHMP5 (1.39)6 (1.57)99INC306 (64.69)BJP158 (33.4)148 (31.29)AAP3 (0.63)6 (1.27)100INC240 (61.38)BJP130 (29.08)165 (36.92)AAP9 (2.01)13 (2.91)	88	INC	164 (50.46)	BJP	153 (47.08)	11 (3.38)	RTRYDVBHMP	2 (0.62)	6 (1.85)
91INC220 (51.76)BJP197 (46.35)23 (5.41)BSP2 (0.47)6 (1.41)92INC468 (67.14)BJP218 (31.28)250 (35.86)AAP4 (0.57)7 (1)93INC379 (59.78)BJP224 (35.33)155 (24.45)BSP12 (1.89)19 (3)94INC217 (68.24)BJP96 (30.19)121 (38.05)BSP2 (0.63)3 (0.94)95INC364 (68.94)BJP154 (29.17)210 (39.77)IND (PK)4 (0.76)6 (1.14)96INC201 (52.76)BJP174 (45.67)27 (7.09)BSP2 (0.52)4 (1.05)97INC191 (47.63)BJP157 (39.15)34 (8.48)IND (PK)43 (10.72)10 (2.49)98BJP185 (51.53)INC163 (45.4)22 (6.13)RTRYDVBHMP5 (1.39)6 (1.67)99INC306 (64.69)BJP158 (33.4)148 (31.29)AAP3 (0.63)6 (1.27)100INC240 (61.38)BJP130 (29.08)165 (36.92)AAP9 (2.01)13 (2.91)	89	INC	141 (56.4)	BJP	104 (41.6)	37 (14.8)	BSP	2 (0.8)	3 (1.2)
92INC468 (67.14)BJP218 (31.28)250 (35.86)AAP4 (0.57)7 (1)93INC379 (59.78)BJP224 (35.33)155 (24.45)BSP12 (1.89)19 (3)94INC217 (68.24)BJP96 (30.19)121 (38.05)BSP2 (0.63)3 (0.94)95INC364 (68.94)BJP154 (29.17)210 (39.77)IND (PK)4 (0.76)6 (1.14)96INC201 (52.76)BJP174 (45.67)27 (7.09)BSP2 (0.52)4 (1.05)97INC191 (47.63)BJP157 (39.15)34 (8.48)IND (PK)43 (10.72)10 (2.49)98BJP185 (51.53)INC163 (45.4)22 (6.13)RTRYDVBHMP5 (1.39)6 (1.67)99INC306 (64.69)BJP158 (33.4)148 (31.29)AAP3 (0.63)6 (1.27)100INC240 (61.38)BJP130 (29.08)165 (36.92)AAP9 (2.01)13 (2.91)	90	BJP	271 (50.47)	INC	248 (46.18)	23 (4.29)	IND (PK)	6 (1.12)	12 (2.23)
93INC379 (59.78)BJP224 (35.33)155 (24.45)BSP12 (1.89)19 (3)94INC217 (68.24)BJP96 (30.19)121 (38.05)BSP2 (0.63)3 (0.94)95INC364 (68.94)BJP154 (29.17)210 (39.77)IND (PK)4 (0.76)6 (1.14)96INC201 (52.76)BJP174 (45.67)27 (7.09)BSP2 (0.52)4 (1.05)97INC191 (47.63)BJP157 (39.15)34 (8.48)IND (PK)43 (10.72)10 (2.49)98BJP185 (51.53)INC163 (45.4)22 (6.13)RTRYDVBHMP5 (1.39)6 (1.67)99INC306 (64.69)BJP158 (33.4)148 (31.29)AAP3 (0.63)6 (1.27)100INC240 (61.38)BJP143 (36.57)97 (24.81)RTRYDVBHMP2 (0.51)6 (1.53)101INC295 (66)BJP130 (29.08)165 (36.92)AAP9 (2.01)13 (2.91)	91	INC	220 (51.76)	BJP	197 (46.35)	23 (5.41)	BSP	2 (0.47)	6 (1.41)
94 INC 217 (68.24) BJP 96 (30.19) 121 (38.05) BSP 2 (0.63) 3 (0.94) 95 INC 364 (68.94) BJP 154 (29.17) 210 (39.77) IND (PK) 4 (0.76) 6 (1.14) 96 INC 201 (52.76) BJP 174 (45.67) 27 (7.09) BSP 2 (0.52) 4 (1.05) 97 INC 191 (47.63) BJP 157 (39.15) 34 (8.48) IND (PK) 43 (10.72) 10 (2.49) 98 BJP 185 (51.53) INC 163 (45.4) 22 (6.13) RTRYDVBHMP 5 (1.39) 6 (1.67) 99 INC 306 (64.69) BJP 158 (33.4) 148 (31.29) AAP 3 (0.63) 6 (1.27) 100 INC 240 (61.38) BJP 143 (36.57) 97 (24.81) RTRYDVBHMP 2 (0.51) 6 (1.53) 101 INC 295 (66) BJP 130 (29.08) 165 (36.92) AAP 9 (2.01) 13 (2.91)	92	INC	468 (67.14)	BJP	218 (31.28)	250 (35.86)	AAP	4 (0.57)	7 (1)
95INC364 (68.94)BJP154 (29.17)210 (39.77)IND (PK)4 (0.76)6 (1.14)96INC201 (52.76)BJP174 (45.67)27 (7.09)BSP2 (0.52)4 (1.05)97INC191 (47.63)BJP157 (39.15)34 (8.48)IND (PK)43 (10.72)10 (2.49)98BJP185 (51.53)INC163 (45.4)22 (6.13)RTRYDVBHMP5 (1.39)6 (1.67)99INC306 (64.69)BJP158 (33.4)148 (31.29)AAP3 (0.63)6 (1.27)100INC240 (61.38)BJP143 (36.57)97 (24.81)RTRYDVBHMP2 (0.51)6 (1.53)101INC295 (66)BJP130 (29.08)165 (36.92)AAP9 (2.01)13 (2.91)	93	INC	379 (59.78)	BJP	224 (35.33)	155 (24.45)	BSP	12 (1.89)	19 (3)
96 INC 201 (52.76) BJP 174 (45.67) 27 (7.09) BSP 2 (0.52) 4 (1.05) 97 INC 191 (47.63) BJP 157 (39.15) 34 (8.48) IND (PK) 43 (10.72) 10 (2.49) 98 BJP 185 (51.53) INC 163 (45.4) 22 (6.13) RTRYDVBHMP 5 (1.39) 6 (1.67) 99 INC 306 (64.69) BJP 158 (33.4) 148 (31.29) AAP 3 (0.63) 6 (1.27) 100 INC 240 (61.38) BJP 143 (36.57) 97 (24.81) RTRYDVBHMP 2 (0.51) 6 (1.53) 101 INC 295 (66) BJP 130 (29.08) 165 (36.92) AAP 9 (2.01) 13 (2.91)	94	INC	217 (68.24)	BJP	96 (30.19)	121 (38.05)	BSP	2 (0.63)	3 (0.94)
97 INC 191 (47.63) BJP 157 (39.15) 34 (8.48) IND (PK) 43 (10.72) 10 (2.49) 98 BJP 185 (51.53) INC 163 (45.4) 22 (6.13) RTRYDVBHMP 5 (1.39) 6 (1.67) 99 INC 306 (64.69) BJP 158 (33.4) 148 (31.29) AAP 3 (0.63) 6 (1.27) 100 INC 240 (61.38) BJP 143 (36.57) 97 (24.81) RTRYDVBHMP 2 (0.51) 6 (1.53) 101 INC 295 (66) BJP 130 (29.08) 165 (36.92) AAP 9 (2.01) 13 (2.91)	95	INC	364 (68.94)	BJP	154 (29.17)	210 (39.77)	IND (PK)	4 (0.76)	6 (1.14)
98 BJP 185 (51.53) INC 163 (45.4) 22 (6.13) RTRYDVBHMP 5 (1.39) 6 (1.67) 99 INC 306 (64.69) BJP 158 (33.4) 148 (31.29) AAP 3 (0.63) 6 (1.27) 100 INC 240 (61.38) BJP 143 (36.57) 97 (24.81) RTRYDVBHMP 2 (0.51) 6 (1.53) 101 INC 295 (66) BJP 130 (29.08) 165 (36.92) AAP 9 (2.01) 13 (2.91)	96	INC	201 (52.76)	BJP	174 (45.67)	27 (7.09)	BSP	2 (0.52)	4 (1.05)
99 INC 306 (64.69) BJP 158 (33.4) 148 (31.29) AAP 3 (0.63) 6 (1.27) 100 INC 240 (61.38) BJP 143 (36.57) 97 (24.81) RTRYDVBHMP 2 (0.51) 6 (1.53) 101 INC 295 (66) BJP 130 (29.08) 165 (36.92) AAP 9 (2.01) 13 (2.91)	97	INC	191 (47.63)	BJP	157 (39.15)	34 (8.48)	IND (PK)	43 (10.72)	10 (2.49)
100 INC 240 (61.38) BJP 143 (36.57) 97 (24.81) RTRYDVBHMP 2 (0.51) 6 (1.53) 101 INC 295 (66) BJP 130 (29.08) 165 (36.92) AAP 9 (2.01) 13 (2.91)	98	BJP	185 (51.53)	INC	163 (45.4)	22 (6.13)	RTRYDVBHMP	5 (1.39)	6 (1.67)
101 INC 295 (66) BJP 130 (29.08) 165 (36.92) AAP 9 (2.01) 13 (2.91)	99	INC	306 (64.69)	BJP	158 (33.4)	148 (31.29)	AAP	3 (0.63)	6 (1.27)
	100	INC	240 (61.38)	BJP	143 (36.57)	97 (24.81)	RTRYDVBHMP	2 (0.51)	6 (1.53)
102 INC 215 (70.72) BJP 64 (21.05) 151 (49.67) AAP 22 (7.24) 3 (0.99)	101	INC	295 (66)	BJP	130 (29.08)	165 (36.92)	AAP	9 (2.01)	13 (2.91)
	102	INC	215 (70.72)	BJP	64 (21.05)	151 (49.67)	AAP	22 (7.24)	3 (0.99)
103 INC 200 (64.31) BJP 102 (32.8) 98 (31.51) AAP 5 (1.61) 4 (1.29)	103	INC	200 (64.31)	BJP	102 (32.8)	98 (31.51)	AAP	5 (1.61)	4 (1.29)
104 INC 354 (60.51) BJP 218 (37.26) 136 (23.25) AAP 7 (1.2) 6 (1.03)	104	INC	354 (60.51)	BJP	218 (37.26)	136 (23.25)	AAP	7 (1.2)	6 (1.03)
105 INC 277 (55.96) BJP 210 (42.42) 67 (13.54) AAP 5 (1.01) 3 (0.61)	105	INC	277 (55.96)	ВЈР	210 (42.42)	67 (13.54)	AAP	5 (1.01)	3 (0.61)





Socio-Economic Amenities - Rural

Access to Education Facilities

	s (% of Popu	lation)				
Particulars	Available	Not Available	If Not Available (Distance of Nearest Facility)			
			Α	В	С	
Govt. Primary School	231 (61)	313 (39)	301 (37)	10 (1)	1 (0)	
Private Primary School	2 (3)	542 (97)	1 (2)	0 (0)	0 (0)	
Govt. Middle School	94 (28)	450 (72)	383 (62)	62 (9)	3 (0)	
Private Middle School	7 (5)	537 (95)	1 (0)	0 (0)	0 (0)	
Govt. Secondary School	47 (16)	497 (84)	307 (56)	166 (24)	21 (3)	
Private Secondary School	3 (1)	541 (99)	2 (1)	0 (0)	0 (0)	
Govt. Senior Secondary School	30 (12)	514 (88)	238 (45)	202 (30)	74 (12)	
Private Senior Secondary School	2 (0)	542 (100)	0 (0)	0 (0)	0 (0)	
Govt. Arts and Science Degree College	0 (0)	544 (100)	13 (3)	45 (10)	486 (86)	
Private Arts and Science Degree College	0 (0)	544 (100)	0 (0)	0 (0)	0 (0)	
Govt. Engineering College	0 (0)	544 (100)	2 (1)	2 (0)	294 (52)	
Private Engineering College	0 (0)	544 (100)	1 (0)	13 (4)	232 (43)	
Govt. Medicine College	0 (0)	544 (100)	2 (2)	29 (7)	513 (91)	
Private Medicine College	0 (0)	544 (100)	0 (0)	0 (0)	0 (0)	
Govt. Management Institute	0 (0)	544 (100)	2 (2)	32 (7)	509 (90)	
Private Management Institute	0 (0)	544 (100)	0 (0)	0 (0)	1 (0)	
Govt. Polytechnic	0 (0)	544 (100)	0 (0)	0 (0)	537 (98)	
Private Polytechnic	0 (0)	544 (100)	0 (0)	0 (0)	7 (2)	
Govt. Vocational Training School/ITI	1 (0)	543 (100)	2 (2)	32 (8)	508 (90)	
Private Vocational Training School/ITI	0 (0)	544 (100)	0 (0)	0 (0)	1 (0)	
Govt. Non Formal Training Centre	0 (0)	544 (100)	10 (4)	43 (10)	489 (86)	
Private Non Formal Training Centre	0 (0)	544 (100)	1 (0)	0 (0)	1 (0)	
Govt. School For Disabled	0 (0)	544 (100)	2 (2)	30 (7)	512 (91)	
Private School For Disabled	0 (0)	544 (100)	0 (0)	0 (0)	0 (0)	
Government Others	1 (0)	543 (100)	0 (0)	0 (0)	7 (1)	
Private Others	0 (0)	544 (100)	0 (0)	0 (0)	0 (0)	

Note : Distance A : Less than 5 km; B : Between 5-10 km; C : 10+ km.; Source : Data Analysis is based on 2011 Census.



DISCLAIMER

The Terms of Use and Disclaimer of Datanet India Private Limited (hereinafter referred to as "Datanet") for use of this analysis report of **Shimla Rural Assembly Constituency (Shimla Rural Vidhan Sabha)** :-

- 1. **Assembly Factbook**[™] is a Registered Trade Mark owned by Datanet.
- 2. All the maps are sketched and graphical representation only and have not been drawn to the scale and also not to represent the actual geographical area or boundary of the unit.
- 3. The data for the aforesaid analysis is based on authentic sources and has been culled from the various publications of Census, CSO and NSSO for district and block level data, various central and state government departments, Central & State Elections Commissions and the concerned Returning Officers' releases, Electoral Rolls, Election results and allied publications, internal assessment, surveys, estimates and analysis. Therefore, certain adjustment of data at micro level may have been done to arrive closer to the macro data.
- 4. Data have been provided on an "As Is" and "As AVAILABLE" basis
- 5. The colours shown in the maps or diagram and charts of a particular party, alliance or AC are indicative and do not represent them.
- 6. This publication which includes maps, sheets, graphs and data would be the property under copyright of Datanet only. The user may use these for its internal study, analysis and research purposes. It's public display, re-selling or any commercial uses by the user are not allowed.
- 7. Datanet has taken due care and caution in compilation and processing of data and allied information, but does not guarantee the accuracy, adequacy or completeness of any information/analysis and will be not responsible for any errors or omissions or for the results obtained from the use of such information/analysis.
- 8. All the contents for the publication have been culled from various authentic sources and Datanet reasonably believes such sources to be reliable, but does not make any representations, express or implied as to the accuracy or fitness of use of such information. The information or contents of the information/analysis do not constitute advice and should not be relied upon in making (or refraining from making) any decision. Any reliance placed upon the information provided by Datanet is the sole responsibility and strictly at the user's risk.
- 9. In no event will Datanet be liable for any damages (including, without limitation, damages for loss of business projects, or loss of profits) arising in contract, tort or otherwise from the use of or inability to use any of its contents, or from any action taken (or refrained from being taken) as a result of using the analysis or any of its contents. Datanet its directors, owners, editors, officials, employees, distributor and agents or any associate will not be liable for any errors in the information contained or any consequences arising from the use of the contents of the provided information/analysis.
- 10. If any provision of these terms and conditions is held invalid or illegal or unenforceable for any reason by any court of competent jurisdiction, such provision shall be severed and the remainder of provisions of the terms and conditions shall continue in full force and effect as if the Term of Use had been executed with the invalid, illegal or unenforceable provision eliminated.
- 11. If there are any discrepancies in the information provided, please bring it to attention of Datanet for suitable rectification measures.

Buy Online This Complete Book At

Datanet India eBooks Store

www.indiastatpublications.com

or go directly at

http://www.indiastatpublications.com/ Assembly_factbook/Himachal Pradesh/Shimla/ Shimla_Rural

indiastatelections

