

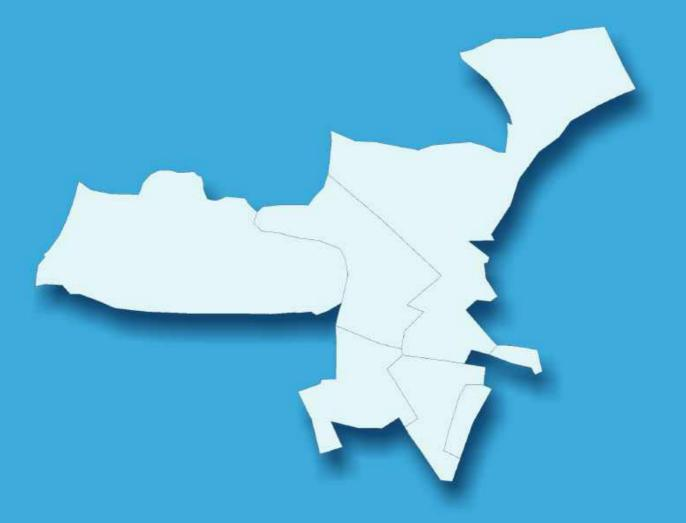
# Gujarat **Assembly Factbook**<sup>™</sup> Rajkot West Assembly Constituency



Key Electoral Data of Rajkot West Assembly Constituency (Vidhan Sabha)



# Gujarat Assembly Factbook<sup>™</sup> Rajkot West Assembly Constituency



## **Rajkot West Vidhan Sabha**

#### **Editor & Director**

Dr. R.K. Thukral

#### **Research Editor**

Dr. Shafeeq Rahman

#### Compiled, Researched and Published by

Datanet India Pvt. Ltd.

D-100, 1st Floor, Okhla Industrial Area, Phase-I, New Delhi- 110020. Ph.: 91-11- 43580781-84 Email : support@indiastatpublications.com Website : www.indiastatelections.com

#### **Online Book Store :**

www.indiastatpublications.com

Report No. : AFB/GJ-069-0125

**ISBN :** 978-93-5822-928-8

First Edition : January, 2018

#### Eighth Updated Edition : January, 2025

Price : Rs. 11500/-

US\$ 310

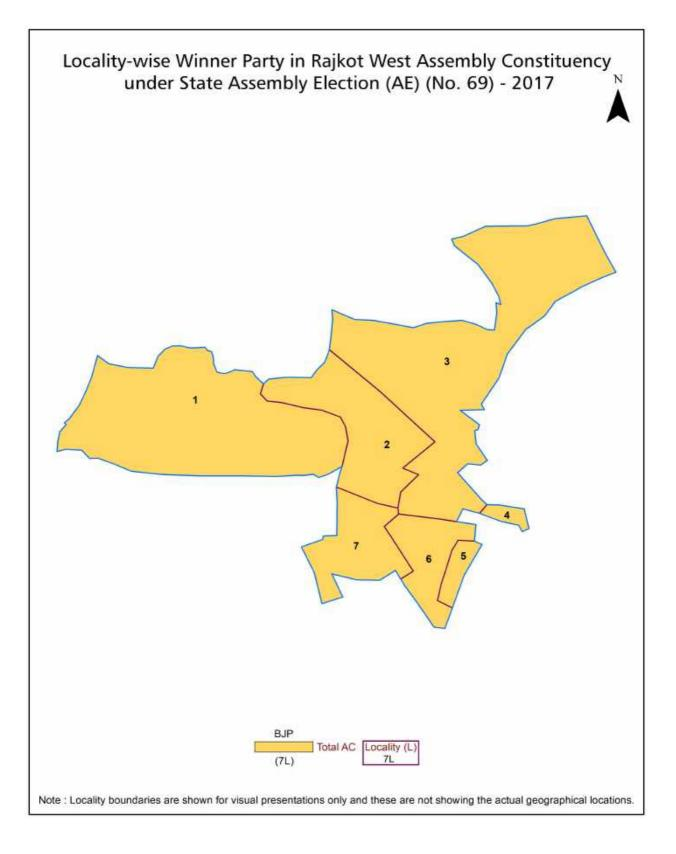
#### © Datanet India Pvt. Ltd.

All rights reserved. No part of this book may be reproduced, stored in a retrieval system or transmitted in any form or by any means, mechanical photocopying, photographing, scanning, recording or otherwise without the prior written permission of the publisher. Please refer to Disclaimer at page no. 212 for the use of this publication.

Printed in India

No.	Particulars	Page No.			
1	Introduction Assembly Constituency - (Vidhan Sabha) at a Glance   Features of Assembly as per Delimitation Commission of India (2008)	1-2			
2	Location and Political Maps Location Map   Boundaries of Assembly Constituency - (Vidhan Sabha) in District   Boundaries of Assembly Constituency under Parliamentary Constituency - (Lok Sabha)   Locality-wise Winner Parties- 2024, 2022, 2019, 2017, 2014, 2012 and 2009	3-11			
3	Administrative Setup (2011) District   Sub-district   Towns   Villages   Inhabited Villages   Uninhabited Villages   Village Panchayat   Intermediate Panchayat	12			
4	<b>Demographics (2011)</b> Population   Households   Rural/Urban Population   Sex Ratio (Total & 0-6 Years)   Religious Population   Social Population   Literacy Rate	13			
5	<b>Electoral Features</b> Important Dates of Last Elections Held   Electors by Gender   Service Electors   Voters   Voters Turnout   Polling Stations & Average Number of Electors per Polling Station   Electors by Age Group   Present Elected Representatives				
6	Historical Summary Election Results Vote Share of Major Parties   Winning Margin (Number & Percentage)   Polarity of Parties   Summary Result of Assembly Segment of Parliamentary Elections 2024, 2019, 2014 and 2009   Summary Result of Assembly Elections 2022, 2017 and 2012	20-29			
7	Polling Station Level Election Results Name and Number of Polling Station 2024, 2022, 2019, 2017, 2014, 2012 and 2009   Polling Station-wise Electors, Voters & Voters Turnout 2024, 2022, 2019, 2017, 2014, 2012 and 2009   Polling Station wise Elections Results 2024, 2022, 2019, 2017, 2014, 2012 and 2009	30-207			
8	Share of Assembly Constituency Share of Assembly Constituency - (Vidhan Sabha) in State, District and Parliamentary Constituency - (Lok Sabha)	208			
9	Abbreviation & Sources	210-211			
10	Disclaimer	212			

### Location & Political Map



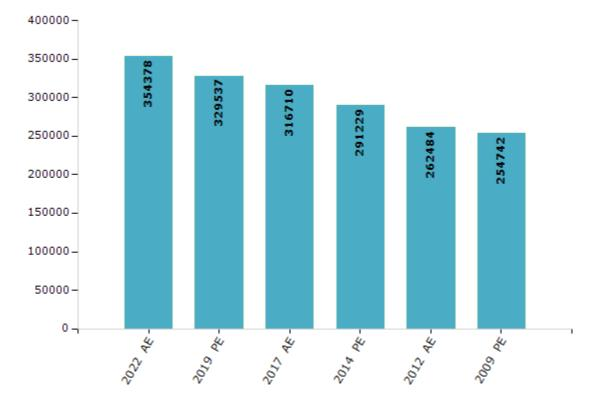


#### **Electoral Features**

#### **Electors by Male & Female**

Year	Male	Female	Others	Total	Year	Male	Female	Others	Total
2022 AE	179798	174574	6	354378	1998 AE	-	-	-	-
2019 PE	167612	161918	7	329537	1995 AE	-	-	-	-
2017 AE	161268	155439	3	316710	1990 AE	-	-	-	-
2014 PE	148374	142850	5	291229	1985 AE	-	-	-	-
2012 AE	134223	128257	4	262484	1980 AE	-	-	-	-
2009 PE	129795	124947	-	254742	1975 AE	-	-	-	-
2007 AE	-	-	-	-	1972 AE	-	-	-	-
2004 PE	-	-	-	-	1967 AE	-	-	-	-
2002 AE	-	-	-	-	1962 AE	-	-	-	-
1999 PE	-	-	-	-					

Number of Electors



Note : AE : Assembly Election, PE : Assembly Segment of Parliamentary Election

### indiastatelections



#### **Historical Summary Election Results**

#### Summary Result of Assembly Election - 2017

Candidate Name	Party	Votes	Votes %
Vijay Rupani	BJP	131586	60.67
Indranil Rajguru	INC	77831	35.89
Parmar Vijaybhai Somabhai	BSP	1198	0.55
Ketan Mansukhbhai Chandarana	SHS	578	0.27
Rajendrakumar Shamjibhai Chauhan	IND	509	0.23
Haribhai Parmar	IND	437	0.2
Mashru Vallabhbhai Vijaykumar	IND	288	0.13
Maheshbhai Keshubhai Bhut	GJCP	242	0.11
Bina Dipakbhai Ladani	IND	210	0.1
Jadeja Siddhrajsinh Sanjaysinh	IND	189	0.09
Naran M. Vakatar	IND	119	0.05
Dhanrajsinh H Chauhan	IND	116	0.05
Chimanlal Kurjibhai Bhuva	IND	96	0.04
Virani Bharatbhai Nagajibhai	RMNMP	89	0.04
Upaddhyay Dharmesh Hasmukhrai	IND	86	0.04
	NOTA	3309	1.53



#### **Polling Station Level Election Results**

#### Number and Name of Polling Stations (PS) (2022)

Number of Polling Stations	Name of Polling Stations
1	Dr. Zakir Hussain Primary School No. 91, Room No. 3, Raiyadhar, Rajkot
2	Dr. Zakir Hussain Primary School No. 91, Room No. 6, Raiyadhar, Rajkot
3	Dr. Zakir Hussain Primary School No. 91, Room No- 2, Raiyadhar, Rajkot
4	Dr. Zakir Hussain Primary School No. 91, Room No. 1, Raiyadhar, Rajkot
5	Dr. Zakir Hussain Primary School No. 91, Room No. 11, Raiyadhar, Rajkot
6	Dr. Zakir Hussain Primary School No. 91, Room No- 7, Raiyadhar, Rajkot
7	Dr. Zakir Hussain Primary School No. 91, Room No. 9, Raiyadhar, Rajkot
8	Dr. Zakir Hussain Primary School No. 91, Room No4, Raiyadhar, Rajkot
8A	Dr. Zakir Hussain Primary School No. 91, Room No4, Raiyadhar, Rajkot
9	Dr. Zakir Hussain Primary School No 91, Anganwadi Room No 1, Old Building, Raiya Dhar, Rajkot
10	Samaj Kalyan(V.J), Adarsh Nivashi School, (Store Room)Room No.8, Ranima Rudima Chowk,Raiyadhar, Rajkot
11	Samaj Kalyan(V.J), Adarsh Nivashi School, (Library Room) Room No 6, Ranima Rudima Chowk,Raiyadhar, Rajkot
12	Samaj Kalyan(V.J), Adarsh Nivashi School, (Prayer Room ) Room No.1, Ranima Rudima Chowk,Raiyadhar, Rajkot
13	Samaj Kalyan(V.J), Adarsh Nivashi School, (Computer Room) Room No.9, Ranima Rudima Chowk,Raiyadhar, Rajkot
14	Akshar Gyan Mandir Primary School, Room No. 1, Shivam Park Main Road, Rajkot
15	Akshar Gyan Mandir Primary School, Room No 2, Shivam Park Main Road, Rajkot
16	Dharti Vidhyalaya, Room No. 1, Harsidhdhi Society, Rajkot
17	Dharti Vidhyalaya, Room No 4, Harsidhdhi Society, Rajkot
18	Dharti Vidhyalaya, Room No. 2, Harsidhdhi Society, Rajkot
19	Dharti Vidhyalaya, Room No. 3, Harsidhdhi Society, Rajkot
20	Purusharth Vidhyalaya, Room No. 2, Mochinagar-6, Rajkot

Number of Polling Stations	Name of Polling Stations
21	Purusharth Vidhyalaya, Room No 7, Mochinagar-6, Rajkot
22	Purusharth Vidhyalaya, Room No. 4, Mochinagar-6, Rajkot
23	Purusharth Vidhyalaya, Room No. 1, Mochinagar-6, Rajkot
24	Purusharth Vidhyalaya, Room No 5, Mochinagar-6, Rajkot
25	Vivekanand Vidhyalaya, Room No. 6, Rajkot
26	Vivekanand Vidhyalaya, Room No. 4, Rajkot
27	Gandhigram Primary School No.90 New Building, Room No. 1, Jivantikanagar, Rajkot
28	Gandhigram Primary School No.90 New Building, Room No. 2, Jivantikanagar, Rajkot
29	Gandhigram Primary School No.90 New Building, Room No-3, Jivantikanagar, Rajkot
30	Krishna School, Room No. 1, 3/4 Akshar Nagar, Gandhigram, Rajkot
31	Krishna School, Room No 4, 3/4 Akshar Nagar, Gandhigram, Rajkot
32	Krishna School, Room No. 2, 3/4 Akshar Nagar, Gandhigram, Rajkot
33	Krishna School, Room No. 3, 3/4 Akshar Nagar, Gandhigram, Rajkot
34	Gyandip Vidhyalaya, Room No. 1, Mochinagar-6, Street-8, Rajkot
35	Gyandip Vidhyalaya, Room No-2, Mochinagar-6, Street-8, Rajkot
36	Divine Primary School, Room No. 2, Gandhigram, Rajkot
37	Divine Primary School, Room No. 4, Gandhigram, Rajkot
38	Divine Primary School, Room No 3, Gandhigram, Rajkot
39	Gandhigram Primary School No.90, Room No. 2, Old Building, Gandhigram, Rajkot
40	Gandhigram Primary School No.90, Room No. 1, Old Building, Gandhigram, Rajkot
41	Gandhigram Primary School No.90, Room No. 3, Old Building, Gandhigram, Rajkot

Contd....



#### **Polling Station Level Election Results**

### Polling Station-wise Votes Secured by Overall Top Five Parties in Rajkot West Assembly in Assembly Election (AE) under Rajkot Parliamentary Constituency in Gujarat (2022)

Number of Polling Station	Winner - Dr. Darshita Shah (BJP)	Runner-up - Kalariya Mansukhbhai Jadavbhai (INC)	- 3rd Dineshkumar Mohanbhai Joshi (AAP)		5th - Mehul Nathwani (IND)	ΝΟΤΑ	Other	Total Votes Secured
35	494	65	113	2	4	10	1	689
36	487	61	92	0	7	6	4	657
37	436	46	113	0	1	9	9	614
38	470	62	99	0	1	5	2	639
39	444	35	74	1	1	7	8	570
40	465	75	97	1	2	12	4	656
41	440	48	74	2	0	3	3	570
42	394	57	90	0	1	13	3	558
43	548	73	109	4	4	24	4	766
44	541	51	61	2	5	22	3	685
45	509	87	115	2	4	14	9	740
46	569	92	120	3	2	15	6	807
47	322	288	220	6	5	7	12	860
48	536	157	163	4	6	18	20	904
49	300	242	207	21	3	12	14	799
50	626	58	87	1	4	8	4	788
51	347	53	45	1	4	8	1	459
52	684	61	90	4	2	16	4	861
53	617	203	107	2	1	10	2	942
54	504	58	56	2	0	13	0	633
55	589	74	95	2	1	12	11	784
56	674	66	77	1	3	10	2	833
57	576	92	103	4	1	18	1	795
58	690	78	94	0	0	14	5	881
59	656	51	121	1	4	18	3	854
60	740	51	89	2	1	9	6	898
61	599	96	73	5	0	15	4	792
62	634	141	75	1	0	8	2	861
63	653	86	88	2	1	19	3	852
64	664	131	80	0	2	10	0	887
65	592	69	58	2	0	17	3	741
66	443	54	32	0	8	10	1	548
67	406	34	55	0	0	19	3	517
68	539	58	117	1	0	18	3	736
69	601	56	111	1	2	13	2	786

Contd....



#### **Polling Station Level Election Results**

#### Winner, Runner-up and 3rd Party Position & Winning Margin According to Polling Stations in Rajkot West Assembly in Assembly Election (AE) under Rajkot Parliamentary **Constituency in Gujarat (2022)**

Polling Station Number	Winner Party	Winner Votes (%)	Runner- up Party	Runner- up Votes (%)	Winning Margin Votes (%)	Third Party	Third Party Votes (%)	Other Votes (%)
70	BJP	594 (78.57)	INC	87 (11.51)	507 (67.06)	AAP	58 (7.67)	17 (2.25)
71	BJP	543 (76.26)	INC	81 (11.38)	462 (64.88)	AAP	64 (8.99)	24 (3.37)
72	BJP	616 (71.79)	INC	112 (13.05)	504 (58.74)	AAP	101 (11.77)	29 (3.38)
73	BJP	454 (67.56)	AAP	101 (15.03)	353 (52.53)	INC	84 (12.5)	33 (4.91)
74	BJP	309 (58.41)	INC	105 (19.85)	204 (38.56)	AAP	84 (15.88)	31 (5.86)
75	BJP	482 (72.81)	INC	86 (12.99)	396 (59.82)	AAP	71 (10.73)	23 (3.47)
76	BJP	336 (46.34)	INC	199 (27.45)	137 (18.89)	AAP	156 (21.52)	34 (4.69)
77	BJP	397 (59.34)	AAP	133 (19.88)	264 (39.46)	INC	108 (16.14)	31 (4.63)
78	BJP	515 (79.11)	INC	66 (10.14)	449 (68.97)	AAP	40 (6.14)	30 (4.61)
79	BJP	466 (71.47)	INC	87 (13.34)	379 (58.13)	AAP	84 (12.88)	15 (2.3)
80	BJP	667 (75.97)	INC	112 (12.76)	555 (63.21)	AAP	74 (8.43)	25 (2.85)
81	BJP	585 (77.79)	INC	74 (9.84)	511 (67.95)	AAP	63 (8.38)	30 (3.99)
82	BJP	555 (70.25)	INC	106 (13.42)	449 (56.83)	AAP	101 (12.78)	28 (3.54)
83	BJP	602 (75.34)	AAP	88 (11.01)	514 (64.33)	INC	83 (10.39)	26 (3.25)
84	BJP	512 (73.78)	AAP	85 (12.25)	427 (61.53)	INC	79 (11.38)	18 (2.59)
85	BJP	313 (74)	INC	75 (17.73)	238 (56.27)	AAP	30 (7.09)	5 (1.18)
86	BJP	420 (77.78)	INC	65 (12.04)	355 (65.74)	AAP	47 (8.7)	8 (1.48)
87	BJP	572 (72.5)	INC	138 (17.49)	434 (55.01)	AAP	64 (8.11)	15 (1.9)
88	BJP	449 (69.29)	INC	124 (19.14)	325 (50.15)	AAP	55 (8.49)	20 (3.09)
89	BJP	439 (65.33)	INC	119 (17.71)	320 (47.62)	AAP	92 (13.69)	22 (3.27)
90	BJP	462 (70.43)	INC	109 (16.62)	353 (53.81)	AAP	63 (9.6)	22 (3.35)
91	BJP	313 (60.19)	INC	104 (20)	209 (40.19)	AAP	78 (15)	25 (4.81)
92	BJP	579 (74.71)	INC	128 (16.52)	451 (58.19)	AAP	59 (7.61)	9 (1.16)
93	BJP	440 (76.39)	INC	101 (17.53)	339 (58.86)	AAP	22 (3.82)	13 (2.26)
94	BJP	419 (60.55)	INC	133 (19.22)	286 (41.33)	AAP	93 (13.44)	47 (6.79)
95	BJP	379 (57.34)	AAP	130 (19.67)	249 (37.67)	INC	115 (17.4)	37 (5.6)
96	BJP	544 (73.32)	INC	122 (16.44)	422 (56.88)	AAP	56 (7.55)	20 (2.7)
97	BJP	576 (75.29)	INC	89 (11.63)	487 (63.66)	AAP	73 (9.54)	27 (3.53)
98	BJP	628 (76.68)	AAP	92 (11.23)	536 (65.45)	INC	72 (8.79)	27 (3.3)
99	BJP	537 (66.87)	INC	162 (20.17)	375 (46.7)	AAP	86 (10.71)	18 (2.24)
100	BJP	563 (71.9)	INC	142 (18.14)	421 (53.76)	AAP	63 (8.05)	15 (1.92)
101	BJP	571 (69.04)	INC	185 (22.37)	386 (46.67)	AAP	57 (6.89)	14 (1.69)
102	BJP	534 (58.94)	INC	321 (35.43)	213 (23.51)	AAP	44 (4.86)	7 (0.77)
103	BJP	355 (64.43)	INC	127 (23.05)	228 (41.38)	AAP	55 (9.98)	14 (2.54)
104	BJP	536 (79.29)	INC	115 (17.01)	421 (62.28)	AAP	18 (2.66)	7 (1.04)

Contd....





#### DISCLAIMER

The Terms of Use and Disclaimer of Datanet India Private Limited (hereinafter referred to as "Datanet") for use of this analysis report of **Rajkot West Assembly Constituency (Rajkot West Vidhan Sabha)** :-

- 1. **Assembly Factbook**<sup>™</sup> is a Registered Trade Mark owned by Datanet.
- 2. All the maps are sketched and graphical representation only and have not been drawn to the scale and also not to represent the actual geographical area or boundary of the unit.
- 3. The data for the aforesaid analysis is based on authentic sources and has been culled from the various publications of Census, CSO and NSSO for district and block level data, various central and state government departments, Central & State Elections Commissions and the concerned Returning Officers' releases, Electoral Rolls, Election results and allied publications, internal assessment, surveys, estimates and analysis. Therefore, certain adjustment of data at micro level may have been done to arrive closer to the macro data.
- 4. Data have been provided on an "As Is" and "As AVAILABLE" basis
- 5. The colours shown in the maps or diagram and charts of a particular party, alliance or AC are indicative and do not represent them.
- 6. This publication which includes maps, sheets, graphs and data would be the property under copyright of Datanet only. The user may use these for its internal study, analysis and research purposes. It's public display, re-selling or any commercial uses by the user are not allowed.
- 7. Datanet has taken due care and caution in compilation and processing of data and allied information, but does not guarantee the accuracy, adequacy or completeness of any information/analysis and will be not responsible for any errors or omissions or for the results obtained from the use of such information/analysis.
- 8. All the contents for the publication have been culled from various authentic sources and Datanet reasonably believes such sources to be reliable, but does not make any representations, express or implied as to the accuracy or fitness of use of such information. The information or contents of the information/analysis do not constitute advice and should not be relied upon in making (or refraining from making) any decision. Any reliance placed upon the information provided by Datanet is the sole responsibility and strictly at the user's risk.
- 9. In no event will Datanet be liable for any damages (including, without limitation, damages for loss of business projects, or loss of profits) arising in contract, tort or otherwise from the use of or inability to use any of its contents, or from any action taken (or refrained from being taken) as a result of using the analysis or any of its contents. Datanet its directors, owners, editors, officials, employees, distributor and agents or any associate will not be liable for any errors in the information contained or any consequences arising from the use of the contents of the provided information/analysis.
- 10. If any provision of these terms and conditions is held invalid or illegal or unenforceable for any reason by any court of competent jurisdiction, such provision shall be severed and the remainder of provisions of the terms and conditions shall continue in full force and effect as if the Term of Use had been executed with the invalid, illegal or unenforceable provision eliminated.
- 11. If there are any discrepancies in the information provided, please bring it to attention of Datanet for suitable rectification measures.

### **Buy Online This Complete Book At**

## **Datanet India eBooks Store**

### www.indiastatpublications.com

or go directly at

http://www.indiastatpublications.com/ Assembly\_factbook/Gujarat/Rajkot/ Rajkot\_West

# indiastatelections

