

Gujarat Assembly Factbook[™]

Palitana Assembly Constituency



Key Electoral Data of Palitana Assembly Constituency (Vidhan Sabha)



Gujarat Assembly Factbook™

Palitana Assembly Constituency



Palitana Vidhan Sabha

Editor & Director

Dr. R.K. Thukral

Research Editor

Dr. Shafeeq Rahman

Compiled, Researched and Published by

Datanet India Pvt. Ltd.

D-100, 1st Floor, Okhla Industrial Area, Phase-I, New Delhi- 110020.

Ph.: 91-11- 43580781-84

Email: support@indiastatpublications.com Website: www.indiastatelections.com

Online Book Store:

www.indiastatpublications.com

Report No.: AFB/GJ-102-0125

ISBN: 978-93-5905-655-5

First Edition: January, 2018

Eighth Updated Edition: January, 2025

Price: Rs. 11500/-

US\$ 310

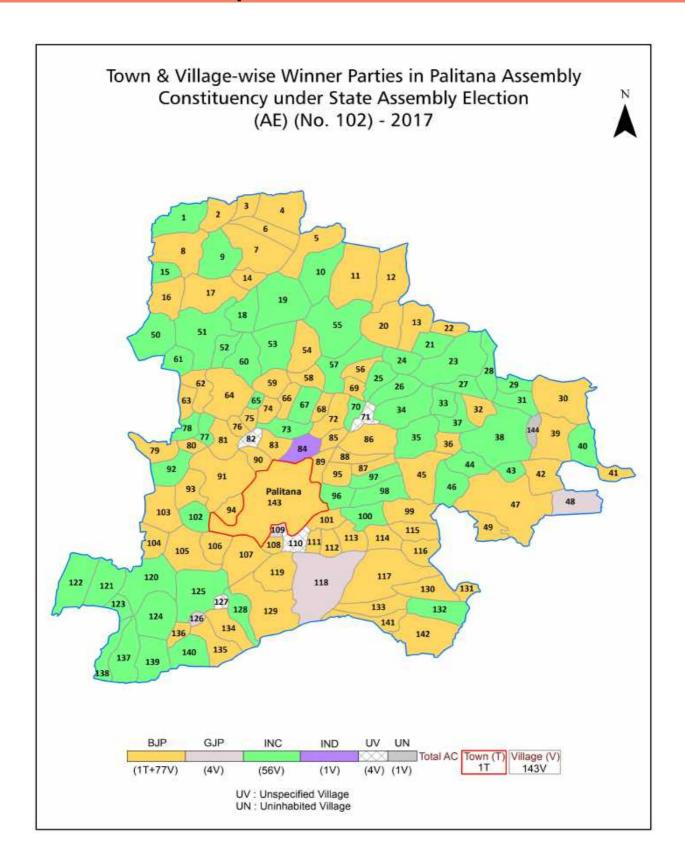
© Datanet India Pvt. Ltd.

All rights reserved. No part of this book may be reproduced, stored in a retrieval system or transmitted in any form or by any means, mechanical photocopying, photographing, scanning, recording or otherwise without the prior written permission of the publisher. Please refer to Disclaimer at page no. 249 for the use of this publication.

Printed in India

No.	Particulars	Page No.			
1	Introduction Assembly Constituency - (Vidhan Sabha) at a Glance Features of Assembly as per Delimitation Commission of India (2008)	1-2			
	Location and Political Maps				
2	Location Map Boundaries of Assembly Constituency - (Vidhan Sabha) in District Boundaries of Assembly Constituency under Parliamentary Constituency - (Lok Sabha) Town & Village-wise Winner Parties- 2024, 2022, 2019, 2017, 2014, 2012 and 2009	3-11			
	Administrative Setup (2011)				
3	District Sub-district Towns Villages Inhabited Villages Uninhabited Villages Village Panchayat Intermediate Panchayat	12-19			
	Demographics (2011)				
4	Population Households Rural/Urban Population Towns and Villages by Population Size Sex Ratio (Total & 0-6 Years) Religious Population Social Population Literacy Rate	20-21			
	Electoral Features				
5	Important Dates of Last Elections Held Electors by Gender Service Electors Voters Voters Turnout Polling Stations & Average Number of Electors per Polling Station Electors by Age Group Present Elected Representatives	22-27			
	Historical Summary Election Results				
6	Vote Share of Major Parties Winning Margin (Number & Percentage) Polarity of Parties Summary Result of Assembly Segment of Parliamentary Elections 2024, 2019, 2014, 2009, 2004 and 1999 Summary Result of Assembly Elections 2022, 2017, 2012, 2007, 2002, 1998, 1995, 1990, 1985, 1980, 1975, 1972, 1967 and 1962	28-50			
	Polling Station Level Election Results				
7	Name and Number of Polling Station 2024, 2022, 2019, 2017, 2014, 2012 and 2009 Polling Station-wise Electors, Voters & Voters Turnout 2024, 2022, 2019, 2017, 2014, 2012 and 2009 Polling Station wise Elections Results 2024, 2022, 2019, 2017, 2014, 2012 and 2009	51-228			
	Share of Assembly Constituency				
8	Share of Assembly Constituency - (Vidhan Sabha) in State, District and Parliamentary Constituency - (Lok Sabha)	229			
	Socio-Economic Amenities (2011)				
9	ress to Administrative Units Agricultural, Manufacturing and Industrial modities Demographic Indicators Education Health & Manpower king Water Supply Sanitation Entertainment and Recreations astructure Power Food Allocation Distribution and Marketing of culture Commodities Infrastructure Transport and Road Infrastructure munication Banking and Financial Services Land Use Irrigation rece				
10	Abbreviation & Sources	247-248			
11	Disclaimer	249			

Location & Political Map



Administrative Setup

List of Village Panchayat & Intermediate Panchayat (Block) Name - 2011

Village Name	Village Panchayat Name	Intermediate Panchayat Name
Adapar	Adapar	Palitana
Agiyali	Agiyali	Sihor
Amargadh	Amargadh	Sihor
Ambla	Ambla	Sihor
Anida(Kumbhan)	Anida (Kumbhan)	Palitana
Anida(Lakhavad)	Anida (Lakhavad)	Palitana
Ankolali	Ankolali	Palitana
Ayavej	Ayavej	Palitana
Badeli	Badeli	Palitana
Bahadurgadh	Bahadurgadh	Palitana
Bahadurpur	Bahadurpur	Palitana
Bekdi	Bekdi	Sihor
Bhadavav	Bhadavav	Palitana
Bhandariya	Bhandariya	Palitana
Bhankhal	Bhankhal	Sihor
Bharatimba	Ovenpur (Bharatimba)	Palitana
Bhundarakha	Bhundarakha	Palitana
Bhutiya	Bhutiya	Sihor
Bhutiya	Bhutiya	Palitana
Bodana Nes	Bodana Nes	Palitana
Bordi	Bordi	Sihor
Budhana	Budhana	Sihor
Chiroda	Chiroda	Palitana
Chok	Chok	Palitana
Chokiyapati	Chok	Palitana
Chonda	Chonda	Palitana
Chorvadala	Chorvadala	Sihor
Dedarada	Dedarada	Palitana
Depla	Depla	Palitana

Contd...

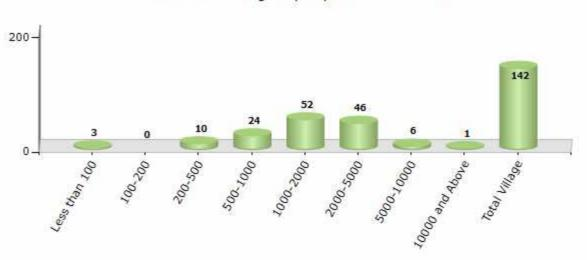


Demographics

Number of Villages by Population Size - 2011

tł	ess han .00	100- 200	200- 500	500- 1000	1000- 2000	2000- 5000	5000- 10000	10000 and Above	Total Village
	3	0	10	24	52	46	6	1	142

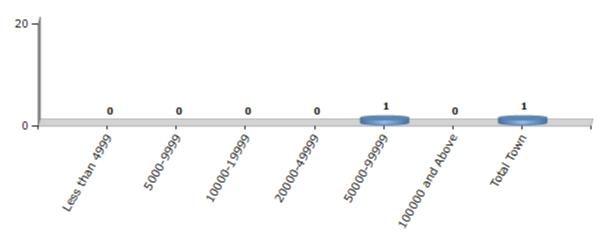




Number of Towns by Population Size - 2011

Less than 4999	5000-9999	10000- 19999	20000- 49999	50000- 99999	100000 and Above	Total Town
0	0	0	0	1	0	1

Number of Towns by Population Size - 2011



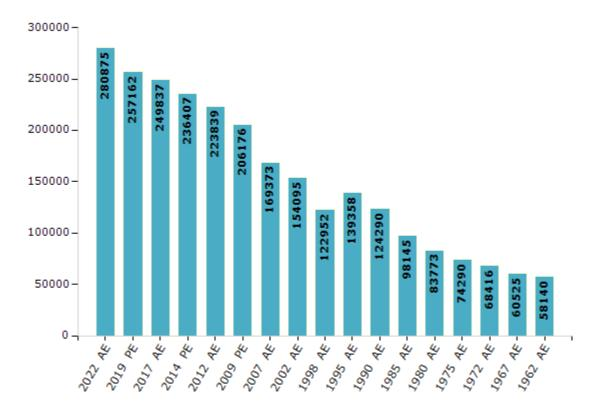
Electoral Features

Electors by Male & Female

Year	Male	Female	Others	Total
2022 AE	145235	135638	2	280875
2019 PE	134629	122532	1	257162
2017 AE	130930	118907	0	249837
2014 PE	123923	112484	0	236407
2012 AE	117671	106166	2	223839
2009 PE	106604	99572	-	206176
2007 AE	86700	82673	-	169373
2004 PE	-	-	-	-
2002 AE	79685	74410	-	154095
1999 PE	-	-	-	-

Year	Male	Female	Others	Total
1998 AE	63522	59430	-	122952
1995 AE	70983	68375	-	139358
1990 AE	63293	60997	-	124290
1985 AE	49055	49090	-	98145
1980 AE	41895	41878	-	83773
1975 AE	37147	37143	-	74290
1972 AE	34589	33827	-	68416
1967 AE	-	-	-	60525
1962 AE	-	-	-	58140

Number of Electors



Note: AE: Assembly Election, PE: Assembly Segment of Parliamentary Election



Historical Summary Election Results

Summary Result of Assembly Election - 2017

Candidate Name	Party	Votes	Votes %
Baraiya Bhikhabhai Ravajibhai	ВЈР	69479	46.46
Rathod Pravinbhai Jinabhai	INC	55290	36.97
Gadhavi Pravinbhai Mulubhai	GJCP	7784	5.21
Rathod Bharatbhai Madhubhai	AINHCP	3384	2.26
Dankhara Nanubhai Bhikhabhai	IND	2429	1.62
Laxmanbhai Jivabhai Malankiya	IND	1588	1.06
Rakesh G. Pagi	LOKSP	1354	0.91
Mevada Maheshbhai Shamjibhai	BSP	1063	0.71
Vaghela Vipulbhai Bharatbhai	JANSAPP	855	0.57
Lallubhai Jinabhai Dakhara	IND	831	0.56
Saiyad Usmanbhai Nathabhai	IND	822	0.55
Chauhan Narshibhai Ukabhai	IND	765	0.51
Nakrani Vijaybhai Maheshbhai	IND	504	0.34
Jivrajbhai Velajibhai Makwana	IND	357	0.24
Khadrani Asimbhai Pirbhai	IND	340	0.23
	NOTA	2698	1.8

Polling Station Level Election Results

Number and Name of Polling Stations (PS) (2022)

Number of Polling Stations	Name of Polling Stations	Number of Polling Stations	Name of Polling Stations
1	Primary School Kanya Shala Bhutiya, Bhutiya	22	Girls School, Room No 3, Piparadi
2	Primary School Kumar Shala Bhutiya, Bhutiya	23	Primary School Zariya, Zariya
3	New Primary School, Room No 1, Gadhula, Gadhula	24	Primary School Zariya, East Side Room No 2, Zariya
4	New Primary School, Room No 2, Gadhula, Gadhula	25	Primary School Ramdhari, Ramdhari
5	Primary School Panch Talavada, Panch Talavada	26	Primary School Ramdhari, Ramdhari
6	Primary School, Vavdi (Gajabhai)	27	Primary School, East Side Rooom, Ambla
7	Primary School, Room No 2, Vavdi (Gajabhai)	28	Primary School, North Side Room, Ambla
8	Primary School Ishwariya, Ishvariya	29	Primary School, Room No 1, Near Water Tank, Ambla
9	Primary School Ishwariya, Ishvariya	30	Primary School, Room No 2, Near Water Tank, Ambla
10	Primary School, Room No 1, Dungar Area, Ishvariya	31	Gram Panchayat, Amargadh
11	Primary School K.Shala Old Builidng Sanosara, West Side Room No 1, Sanosara	32	Anganvadi Kendra, Next To Gram Panchayat, Amargadh
12	Primary School K.Shala Old Builidng Sanosara, East Side Room No 1, Sanosara	33	Plot Vistar Primary School, Amargadh
13	Primary School, Room No 2, Sakariya Plot Area, Sanosara	34	Primary School, Near T.B.Hospital Staff Quarter, Amargadh
14	Girls School, West Side Room No 1, New Building, Sanosara	35	Primary School Panchvada, Panchvada
15	Bajarangdas Bapa High School, Sanosara	36	Primary School Sandhida, Sandhida
16	Bajarangdas Bapa High School, Sanosara	37	Primary School, Right Side Room No 3, Sarkadiya (Songadh)
17	Sanosara Vadiya Vistar Primary School, East Side Room No 1, New Building, Sanosara	38	Primary School, Right Side Room No 4, Sarkadiya (Songadh)
18	Primary School, East Side Room No 1, New Building, Sanosara	39	Primary School, Room No 2, Padapan
19	Primary School, Krishnapara, Sanosara	40	Primary School New Campus, Sarvedi
20	Primary School Piparadi, Piparadi	41	Primary School Dhankankunda, Dhankan Kunda
21	Primary School Piparadi, Piparadi	42	Anganvadi, Chorvadala

Contd....



Polling Station Level Election Results

Polling Station-wise Votes Secured by Overall Top Five Parties in Palitana Assembly in Assembly Election (AE) under Bhavnagar Parliamentary Constituency in Gujarat (2022)

Number of Polling Station	Bhikhabhai	Runner-up - Rathod Pravinbhai Jinabhai (INC)	3rd - Kheni Jinabhai Parshottam bhai (Dr.Z.P. Kheni) (AAP)	4th - Narshibhai Ukabhai Chauhan (IND)	5th - Parmar Nareshbhai Ravjibhai (BSP)	NOTA	Other	Total Votes Secured
36	183	47	84	2	1	1	4	322
37	98	65	103	2	1	4	4	277
38	66	106	135	2	3	5	2	319
39	157	167	100	5	1	2	7	439
40	307	143	152	8	3	5	14	632
41	497	224	78	5	8	12	9	833
42	236	184	316	5	9	8	7	765
43	357	193	55	3	2	2	9	621
44	382	115	33	0	3	6	9	548
45	95	242	39	1	7	2	4	390
46	135	55	22	0	6	1	2	221
47	460	129	29	9	11	5	4	647
48	197	121	36	5	3	1	6	369
49	185	113	28	1	1	5	2	335
50	91	24	10	0	0	1	0	126
51	236	189	63	0	7	2	4	501
52	333	276	95	2	7	10	2	725
53	273	112	47	2	7	13	10	464
54	303	112	79	2	5	5	5	511
55	357	282	131	2	2	3	7	784
56	200	251	92	2	5	3	20	573
57	196	203	31	2	1	6	1	440
58	403	227	22	5	5	9	2	673
59	334	230	24	2	3	12	8	613
60	356	147	32	2	2	5	3	547
61	368	251	35	3	5	6	5	673
62	221	304	199	4	4	10	7	749
63	124	49	97	1	1	8	98	378
64	208	103	104	4	3	7	5	434
65	275	173	190	2	3	8	10	661
66	94	80	13	2	0	1	2	192
67	232	341	82	7	12	9	2	685
68	257	175	54	4	6	1	4	501
69	193	271	114	7	0	6	5	596
70	150	198	217	5	9	4	7	590

Contd....



Polling Station Level Election Results

Winner, Runner-up and 3rd Party Position & Winning Margin According to Polling Stations in Palitana Assembly in Assembly Election (AE) under Bhavnagar Parliamentary Constituency in Gujarat (2022)

Polling Station Number	Winner Party	Winner Votes (%)		Runner- up Votes (%)	Winning Margin Votes (%)	Third Party	Third Party Votes (%)	Other Votes (%)
71	ВЈР	361 (64.46)	INC	129 (23.04)	232 (41.42)	AAP	55 (9.82)	15 (2.68)
72	ВЈР	240 (56.74)	INC	144 (34.04)	96 (22.7)	AAP	32 (7.57)	7 (1.65)
73	ВЈР	325 (45.08)	INC	268 (37.17)	57 (7.91)	AAP	96 (13.31)	32 (4.44)
74	ВЈР	152 (39.9)	INC	152 (39.9)	0 (0)	AAP	58 (15.22)	19 (4.99)
75	ВЈР	189 (41.54)	AAP	167 (36.7)	22 (4.84)	INC	75 (16.48)	24 (5.27)
76	ВЈР	172 (39.45)	AAP	156 (35.78)	16 (3.67)	INC	89 (20.41)	19 (4.36)
77	AAP	167 (49.12)	INC	94 (27.65)	73 (21.47)	ВЈР	69 (20.29)	10 (2.94)
78	INC	255 (42.79)	ВЈР	234 (39.26)	21 (3.53)	AAP	80 (13.42)	27 (4.53)
79	AAP	243 (42.71)	INC	214 (37.61)	29 (5.1)	ВЈР	88 (15.47)	24 (4.22)
80	AAP	234 (73.13)	ВЈР	42 (13.13)	192 (60)	INC	25 (7.81)	19 (5.94)
81	AAP	208 (32.76)	INC	202 (31.81)	6 (0.95)	ВЈР	182 (28.66)	43 (6.77)
82	ВЈР	303 (60.24)	INC	147 (29.22)	156 (31.02)	AAP	36 (7.16)	17 (3.38)
83	ВЈР	321 (59.44)	INC	166 (30.74)	155 (28.7)	AAP	31 (5.74)	22 (4.07)
84	ВЈР	207 (48.71)	INC	134 (31.53)	73 (17.18)	AAP	66 (15.53)	18 (4.24)
85	AAP	72 (47.06)	ВЈР	51 (33.33)	21 (13.73)	INC	27 (17.65)	3 (1.96)
86	ВЈР	136 (61.26)	AAP	64 (28.83)	72 (32.43)	INC	16 (7.21)	6 (2.7)
87	INC	260 (46.26)	ВЈР	223 (39.68)	37 (6.58)	AAP	62 (11.03)	17 (3.02)
88	AAP	136 (40.12)	INC	105 (30.97)	31 (9.15)	ВЈР	90 (26.55)	8 (2.36)
89	AAP	260 (43.92)	ВЈР	230 (38.85)	30 (5.07)	INC	80 (13.51)	22 (3.72)
90	ВЈР	270 (63.08)	INC	110 (25.7)	160 (37.38)	AAP	41 (9.58)	7 (1.64)
91	ВЈР	337 (55.07)	INC	201 (32.84)	136 (22.23)	AAP	60 (9.8)	14 (2.29)
92	ВЈР	395 (64.86)	INC	134 (22)	261 (42.86)	AAP	57 (9.36)	23 (3.78)
93	ВЈР	242 (41.87)	AAP	169 (29.24)	73 (12.63)	INC	144 (24.91)	23 (3.98)
94	ВЈР	347 (49.43)	INC	187 (26.64)	160 (22.79)	AAP	137 (19.52)	31 (4.42)
95	ВЈР	278 (64.5)	AAP	81 (18.79)	197 (45.71)	INC	45 (10.44)	27 (6.26)
96	ВЈР	351 (58.11)	AAP	125 (20.7)	226 (37.41)	INC	75 (12.42)	53 (8.77)
97	ВЈР	407 (56.14)	INC	130 (17.93)	277 (38.21)	AAP	107 (14.76)	81 (11.17)
98	ВЈР	339 (55.67)	AAP	125 (20.53)	214 (35.14)	INC	115 (18.88)	30 (4.93)
99	ВЈР	72 (48.32)	INC	59 (39.6)	13 (8.72)	AAP	11 (7.38)	7 (4.7)
100	ВЈР	640 (89.89)	INC	29 (4.07)	611 (85.82)	AAP	23 (3.23)	20 (2.81)
101	ВЈР	469 (59.44)	INC	250 (31.69)	219 (27.75)	AAP	39 (4.94)	31 (3.93)
102	ВЈР	131 (51.17)	AAP	64 (25)	67 (26.17)	INC	51 (19.92)	10 (3.91)
103	ВЈР	245 (48.32)	INC	169 (33.33)	76 (14.99)	AAP	77 (15.19)	16 (3.16)
104	ВЈР	301 (49.92)	AAP	188 (31.18)	113 (18.74)	INC	100 (16.58)	14 (2.32)
105	INC	197 (40.37)	ВЈР	166 (34.02)	31 (6.35)	AAP	88 (18.03)	37 (7.58)

Contd....



Socio-Economic Amenities - Rural

Access to Education Facilities

Particulars Available Not Available (Distance of Search Facility) Govt. Primary School 138 (99) 4 (1) 2 (0) 0 (0) 2 (1) Private Primary School 1 (0) 141 (100) 0 (0) 0 (0) 0 (0) Govt. Middle School 0 (0) 142 (100) 0 (0) 0 (0) 0 (0) Govt. Secondary School 1 (2) 130 (77) 23 (13) 52 (30) 51 (31) Private Middle School 4 (7) 138 (93) 0 (0) 0 (0) 0 (0) Govt. Secondary School 4 (7) 138 (93) 0 (0) 1 (0) 0 (0) Govt. Senior Secondary School 3 (4) 139 (96) 11 (9) 48 (31) 6 (3) Frivate Seciol Secondary School 6 (13) 136 (87) 7 (3) 7 (6) 0 (0) Govt. Arts and Science Degree College 0 (0) 142 (100) 8 (7) 35 (22) 93 (84) Private Arts and Science Degree College 0 (0) 142 (100) 0 (0) 0 (0) 143 (9) Govt. Engineering College 0 (0)		Nu	mber of Villages (% of Population)				
Govt. Primary School 138 (99) 4 (1) 2 (0) 0 (0) 2 (1) Private Primary School 1 (0) 141 (100) 0 (0) 1 (1) 4 (3) 6 (3) 3 (4) 139 (96) 1 (1) 4 (3) 6 (3) 3 (4) 139 (96) 1 (1) 4 (8) (31) 6 (3) 3 (3) 6 (0) 0 (0) 0 (0) 0 (0) 0 (0) 0 (0) 0 (0) 0 (0) 0 (0) 0 (0) 0 (0) 0 (0) 0 (0) 0 (0) 0 (0) 1 (2) <td< th=""><th>Particulars</th><th>Available</th><th>Not Available</th><th></th><th colspan="3"></th></td<>	Particulars	Available	Not Available				
Private Primary School 1 (0) 141 (100) 0 (0) 0 (0) 0 (0) Govt. Middle School 0 (0) 142 (100) 0 (0) 0 (0) 0 (0) Private Middle School 0 (0) 142 (100) 0 (0) 0 (0) 0 (0) Govt. Secondary School 12 (23) 130 (77) 23 (13) 52 (30) 51 (31) Private Secondary School 4 (7) 138 (93) 0 (0) 1 (0) 0 (0) Govt. Secondary School 3 (4) 139 (96) 11 (9) 48 (31) 60 (35) Private Senior Secondary School 6 (13) 136 (87) 7 (3) 7 (6) 0 (0) Govt. Arts and Science Degree College 0 (0) 142 (100) 8 (7) 35 (22) 93 (64) Private Arts and Science Degree College 0 (0) 142 (100) 0 (0) 0 (0) 138 (96) Private Engineering College 0 (0) 142 (100) 0 (0) 0 (0) 138 (96) Private Engineering College 0 (0) 142 (100) 0 (0) 0 (0) 140 (100)				A	В	С	
Govt. Middle School 0 (0) 142 (100) 0 (0) 0 (0) 0 (0) Private Middle School 0 (0) 142 (100) 0 (0) 0 (0) 0 (0) Govt. Secondary School 12 (23) 130 (77) 23 (13) 52 (30) 51 (31) Private Secondary School 4 (7) 138 (93) 0 (0) 1 (0) 0 (0) Govt. Senior Secondary School 6 (13) 136 (87) 7 (3) 7 (6) 0 (0) Govt. Arts and Science Degree College 0 (0) 142 (100) 8 (7) 35 (22) 93 (64) Private Arts and Science Degree College 0 (0) 142 (100) 0 (0) 2 (2) 4 (5) Govt. Engineering College 0 (0) 142 (100) 0 (0) 0 (0) 138 (96) Private Engineering College 0 (0) 142 (100) 0 (0) 0 (0) 138 (96) Frivate Engineering College 0 (0) 142 (100) 0 (0) 0 (0) 139 (97) Private Medicine College 1 (2) 141 (98) 0 (0) 0 (0) 141 (100)	Govt. Primary School	138 (99)	4 (1)	2 (0)	0 (0)	2 (1)	
Private Middle School 0 (0) 142 (100) 0 (0) 0 (0) 0 (0) Govt. Secondary School 12 (23) 130 (77) 23 (13) 52 (30) 51 (31) Private Secondary School 4 (7) 138 (93) 0 (0) 1 (0) 0 (0) Govt. Senior Secondary School 3 (4) 139 (96) 11 (9) 48 (31) 60 (35) Private Senior Secondary School 6 (13) 136 (87) 7 (3) 7 (6) 0 (0) Govt. Arts and Science Degree College 0 (0) 142 (100) 8 (7) 35 (22) 93 (64) Private Arts and Science Degree College 0 (0) 142 (100) 0 (0) 2 (2) 4 (5) Govt. Engineering College 0 (0) 142 (100) 0 (0) 0 (0) 138 (96) Private Engineering College 0 (0) 142 (100) 0 (0) 0 (0) 143 (10) Govt. Medicine College 1 (2) 141 (98) 0 (0) 0 (0) 2 (1) Govt. Medicine College 1 (2) 141 (98) 0 (0) 0 (0) 141 (10)	Private Primary School	1 (0)	141 (100)	0 (0)	0 (0)	0 (0)	
Govt. Secondary School 12 (23) 130 (77) 23 (13) 52 (30) 51 (31) Private Secondary School 4 (7) 138 (93) 0 (0) 1 (0) 0 (0) Govt. Senior Secondary School 3 (4) 139 (96) 11 (9) 48 (31) 60 (35) Private Senior Secondary School 6 (13) 136 (87) 7 (3) 7 (6) 0 (0) Govt. Arts and Science Degree College 0 (0) 142 (100) 8 (7) 35 (22) 93 (64) Private Arts and Science Degree College 0 (0) 142 (100) 0 (0) 2 (2) 4 (5) Govt. Engineering College 0 (0) 142 (100) 0 (0) 0 (0) 138 (96) Private Engineering College 0 (0) 142 (100) 0 (0) 0 (0) 139 (97) Private Medicine College 1 (2) 141 (98) 0 (0) 0 (0) 139 (97) Private Medicine College 1 (2) 141 (98) 0 (0) 0 (0) 141 (100) Govt. Management Institute 0 (0) 142 (100) 0 (0) 0 (0) 1(0) </td <td>Govt. Middle School</td> <td>0 (0)</td> <td>142 (100)</td> <td>0 (0)</td> <td>0 (0)</td> <td>0 (0)</td>	Govt. Middle School	0 (0)	142 (100)	0 (0)	0 (0)	0 (0)	
Private Secondary School 4 (7) 138 (93) 0 (0) 1 (0) 0 (0) Govt. Senior Secondary School 3 (4) 139 (96) 11 (9) 48 (31) 60 (35) Private Senior Secondary School 6 (13) 136 (87) 7 (3) 7 (6) 0 (0) Govt. Arts and Science Degree College 0 (0) 142 (100) 8 (7) 35 (22) 93 (64) Private Arts and Science Degree College 0 (0) 142 (100) 0 (0) 2 (2) 4 (5) Govt. Engineering College 0 (0) 142 (100) 0 (0) 0 (0) 138 (96) Private Engineering College 0 (0) 142 (100) 0 (0) 0 (0) 142 (100) Govt. Medicine College 0 (0) 142 (100) 0 (0) 0 (0) 139 (97) Private Medicine College 1 (2) 141 (98) 0 (0) 0 (0) 2 (1) Govt. Management Institute 0 (0) 142 (100) 0 (0) 0 (0) 141 (100) Private Management Institute 0 (0) 142 (100) 0 (0) 0 (0) 10 (0) <	Private Middle School	0 (0)	142 (100)	0 (0)	0 (0)	0 (0)	
Govt. Senior Secondary School 3 (4) 139 (96) 11 (9) 48 (31) 60 (35) Private Senior Secondary School 6 (13) 136 (87) 7 (3) 7 (6) 0 (0) Govt. Arts and Science Degree College 0 (0) 142 (100) 8 (7) 35 (22) 93 (64) Private Arts and Science Degree College 0 (0) 142 (100) 0 (0) 2 (2) 4 (5) Govt. Engineering College 0 (0) 142 (100) 0 (0) 0 (0) 138 (96) Private Engineering College 0 (0) 142 (100) 0 (0) 0 (0) 4 (4) Govt. Medicine College 0 (0) 142 (100) 0 (0) 0 (0) 139 (97) Private Medicine College 1 (2) 141 (98) 0 (0) 0 (0) 2 (1) Govt. Management Institute 0 (0) 142 (100) 0 (0) 0 (0) 141 (100) Frivate Management Institute 0 (0) 142 (100) 0 (0) 0 (0) 142 (100) Govt. Polytechnic 0 (0) 142 (100) 0 (0) 0 (0) 142 (100) <td>Govt. Secondary School</td> <td>12 (23)</td> <td>130 (77)</td> <td>23 (13)</td> <td>52 (30)</td> <td>51 (31)</td>	Govt. Secondary School	12 (23)	130 (77)	23 (13)	52 (30)	51 (31)	
Private Senior Secondary School 6 (13) 136 (87) 7 (3) 7 (6) 0 (0) Govt. Arts and Science Degree College 0 (0) 142 (100) 8 (7) 35 (22) 93 (64) Private Arts and Science Degree College 0 (0) 142 (100) 0 (0) 2 (2) 4 (5) Govt. Engineering College 0 (0) 142 (100) 0 (0) 0 (0) 143 (100) 0 (0) 0 (0) 4 (4) Govt. Medicine College 0 (0) 142 (100) 0 (0) 0 (0) 142 (100) 0 (0) 0 (0) 139 (97) Private Medicine College 1 (2) 141 (98) 0 (0) 0 (0) 2 (1) Govt. Medicine College 1 (2) 141 (98) 0 (0) 0 (0) 2 (1) Govt. Medicine College 1 (2) 141 (98) 0 (0) 0 (0) 2 (1) Govt. Medicine College 0 (0) 142 (100) 0 (0) 0 (0) 2 (1) Govt. Medicine College 0 (0) 142 (100) 0 (0) 0 (0) 141 (100) Govt. Medicine College 0 (Private Secondary School	4 (7)	138 (93)	0 (0)	1 (0)	0 (0)	
Govt. Arts and Science Degree College 0 (0) 142 (100) 8 (7) 35 (22) 93 (64) Private Arts and Science Degree College 0 (0) 142 (100) 0 (0) 2 (2) 4 (5) Govt. Engineering College 0 (0) 142 (100) 0 (0) 0 (0) 138 (96) Private Engineering College 0 (0) 142 (100) 0 (0) 0 (0) 138 (96) Private Engineering College 0 (0) 142 (100) 0 (0) 0 (0) 139 (97) Govt. Medicine College 0 (0) 142 (100) 0 (0) 0 (0) 139 (97) Private Medicine College 1 (2) 141 (98) 0 (0) 0 (0) 2 (1) Govt. Management Institute 0 (0) 142 (100) 0 (0) 0 (0) 141 (100) Private Management Institute 0 (0) 142 (100) 0 (0) 0 (0) 140 (10) Govt. Polytechnic 0 (0) 142 (100) 0 (0) 0 (0) 142 (100) Private Polytechnic 0 (0) 142 (100) 0 (0) 0 (0) 142 (100) Private Polytechnic 0 (0) 142 (100) 0 (0) 0 (0) 0 (0) Govt. Vocational Training School/ITI 0 (0) 142 (100) 8 (7) 38 (26) 57 (35) Private Vocational Training Centre 0 (0) 142 (100) 0 (0) 1 (0) 138 (97) Private Non Formal Training Centre 0 (0) 142 (100) 0 (0) 0 (0) 138 (97) Private School For Disabled 0 (0) 142 (100) 0 (0) 0 (0) 138 (99) Private School For Disabled 0 (0) 142 (100) 0 (0) 0 (0) 0 (0) 138 (99)	Govt. Senior Secondary School	3 (4)	139 (96)	11 (9)	48 (31)	60 (35)	
Private Arts and Science Degree College 0 (0) 142 (100) 0 (0) 2 (2) 4 (5) Govt. Engineering College 0 (0) 142 (100) 0 (0) 0 (0) 138 (96) Private Engineering College 0 (0) 142 (100) 0 (0) 0 (0) 4 (4) Govt. Medicine College 0 (0) 142 (100) 0 (0) 0 (0) 139 (97) Private Medicine College 1 (2) 141 (98) 0 (0) 0 (0) 2 (1) Govt. Management Institute 0 (0) 142 (100) 0 (0) 0 (0) 141 (100) Private Management Institute 0 (0) 142 (100) 0 (0) 0 (0) 142 (100) Govt. Polytechnic 0 (0) 142 (100) 0 (0) 0 (0) 142 (100) Private Polytechnic 0 (0) 142 (100) 0 (0) 0 (0) 0 (0) Govt. Vocational Training School/ITI 0 (0) 142 (100) 8 (7) 38 (26) 57 (35) Private Vocational Training Centre 0 (0) 142 (100) 0 (0) 1 (0) 1 (0) 1 (0) <td>Private Senior Secondary School</td> <td>6 (13)</td> <td>136 (87)</td> <td>7 (3)</td> <td>7 (6)</td> <td>0 (0)</td>	Private Senior Secondary School	6 (13)	136 (87)	7 (3)	7 (6)	0 (0)	
Govt. Engineering College 0 (0) 142 (100) 0 (0) 0 (0) 138 (96) Private Engineering College 0 (0) 142 (100) 0 (0) 0 (0) 4 (4) Govt. Medicine College 0 (0) 142 (100) 0 (0) 0 (0) 139 (97) Private Medicine College 1 (2) 141 (98) 0 (0) 0 (0) 2 (1) Govt. Management Institute 0 (0) 142 (100) 0 (0) 0 (0) 141 (100) Private Management Institute 0 (0) 142 (100) 0 (0) 0 (0) 142 (100) Govt. Polytechnic 0 (0) 142 (100) 0 (0) 0 (0) 142 (100) Private Polytechnic 0 (0) 142 (100) 0 (0) 0 (0) 0 (0) Govt. Vocational Training School/ITI 0 (0) 142 (100) 8 (7) 38 (26) 57 (35) Private Vocational Training Centre 0 (0) 142 (100) 0 (0) 1 (0) 138 (97) Private Non Formal Training Centre 0 (0) 142 (100) 0 (0) 0 (0) 3 (3)	Govt. Arts and Science Degree College	0 (0)	142 (100)	8 (7)	35 (22)	93 (64)	
Private Engineering College 0 (0) 142 (100) 0 (0) 0 (0) 4 (4) Govt. Medicine College 0 (0) 142 (100) 0 (0) 0 (0) 139 (97) Private Medicine College 1 (2) 141 (98) 0 (0) 0 (0) 2 (1) Govt. Management Institute 0 (0) 142 (100) 0 (0) 0 (0) 141 (100) Private Management Institute 0 (0) 142 (100) 0 (0) 0 (0) 142 (100) Govt. Polytechnic 0 (0) 142 (100) 0 (0) 0 (0) 142 (100) Frivate Polytechnic 0 (0) 142 (100) 0 (0) 0 (0) 0 (0) Govt. Vocational Training School/ITI 0 (0) 142 (100) 8 (7) 38 (26) 57 (35) Private Vocational Training School/ITI 1 (2) 141 (98) 0 (0) 6 (4) 32 (26) Govt. Non Formal Training Centre 0 (0) 142 (100) 0 (0) 1 (0) 138 (97) Private Non Formal Training Centre 0 (0) 142 (100) 0 (0) 0 (0) 138 (99)	Private Arts and Science Degree College	0 (0)	142 (100)	0 (0)	2 (2)	4 (5)	
Govt. Medicine College 0 (0) 142 (100) 0 (0) 0 (0) 139 (97) Private Medicine College 1 (2) 141 (98) 0 (0) 0 (0) 2 (1) Govt. Management Institute 0 (0) 142 (100) 0 (0) 0 (0) 141 (100) Private Management Institute 0 (0) 142 (100) 0 (0) 0 (0) 142 (100) Govt. Polytechnic 0 (0) 142 (100) 0 (0) 0 (0) 142 (100) Private Polytechnic 0 (0) 142 (100) 0 (0) 0 (0) 0 (0) Govt. Vocational Training School/ITI 0 (0) 142 (100) 8 (7) 38 (26) 57 (35) Private Vocational Training School/ITI 1 (2) 141 (98) 0 (0) 6 (4) 32 (26) Govt. Non Formal Training Centre 0 (0) 142 (100) 0 (0) 1 (0) 138 (97) Private Non Formal Training Centre 0 (0) 142 (100) 0 (0) 0 (0) 3 (3) Govt. School For Disabled 0 (0) 142 (100) 0 (0) 0 (0) 143 (10)	Govt. Engineering College	0 (0)	142 (100)	0 (0)	0 (0)	138 (96)	
Private Medicine College 1 (2) 141 (98) 0 (0) 0 (0) 2 (1) Govt. Management Institute 0 (0) 142 (100) 0 (0) 0 (0) 141 (100) Private Management Institute 0 (0) 142 (100) 0 (0) 0 (0) 142 (100) Govt. Polytechnic 0 (0) 142 (100) 0 (0) 0 (0) 0 (0) Frivate Polytechnic 0 (0) 142 (100) 0 (0) 0 (0) 0 (0) Govt. Vocational Training School/ITI 0 (0) 142 (100) 8 (7) 38 (26) 57 (35) Private Vocational Training School/ITI 1 (2) 141 (98) 0 (0) 6 (4) 32 (26) Govt. Non Formal Training Centre 0 (0) 142 (100) 0 (0) 1 (0) 138 (97) Private Non Formal Training Centre 0 (0) 142 (100) 0 (0) 0 (0) 3 (3) Govt. School For Disabled 0 (0) 142 (100) 0 (0) 0 (0) 138 (99) Private School For Disabled 0 (0) 142 (100) 0 (0) 0 (0) 0 (0)	Private Engineering College	0 (0)	142 (100)	0 (0)	0 (0)	4 (4)	
Govt. Management Institute 0 (0) 142 (100) 0 (0) 0 (0) 141 (100) Private Management Institute 0 (0) 142 (100) 0 (0) 0 (0) 1 (0) Govt. Polytechnic 0 (0) 142 (100) 0 (0) 0 (0) 142 (100) Private Polytechnic 0 (0) 142 (100) 0 (0) 0 (0) 0 (0) Govt. Vocational Training School/ITI 0 (0) 142 (100) 8 (7) 38 (26) 57 (35) Private Vocational Training School/ITI 1 (2) 141 (98) 0 (0) 6 (4) 32 (26) Govt. Non Formal Training Centre 0 (0) 142 (100) 0 (0) 1 (0)	Govt. Medicine College	0 (0)	142 (100)	0 (0)	0 (0)	139 (97)	
Private Management Institute 0 (0) 142 (100) 0 (0) 0 (0) 1 (0) Govt. Polytechnic 0 (0) 142 (100) 0 (0) 0 (0) 142 (100) Private Polytechnic 0 (0) 142 (100) 0 (0) 0 (0) 0 (0) Govt. Vocational Training School/ITI 0 (0) 142 (100) 8 (7) 38 (26) 57 (35) Private Vocational Training School/ITI 1 (2) 141 (98) 0 (0) 6 (4) 32 (26) Govt. Non Formal Training Centre 0 (0) 142 (100) 0 (0) 1 (0) 138 (97) Private Non Formal Training Centre 0 (0) 142 (100) 0 (0) 0 (0) 3 (3) Govt. School For Disabled 0 (0) 142 (100) 0 (0) 0 (0) 138 (99) Private School For Disabled 0 (0) 142 (100) 0 (0) 0 (0) 0 (0) 0 (0) Government Others 0 (0) 142 (100) 0 (0) 0 (0) 0 (0) 0 (0)	Private Medicine College	1 (2)	141 (98)	0 (0)	0 (0)	2 (1)	
Govt. Polytechnic 0 (0) 142 (100) 0 (0) 0 (0) 142 (100) Private Polytechnic 0 (0) 142 (100) 0 (0) 0 (0) 0 (0) Govt. Vocational Training School/ITI 0 (0) 142 (100) 8 (7) 38 (26) 57 (35) Private Vocational Training School/ITI 1 (2) 141 (98) 0 (0) 6 (4) 32 (26) Govt. Non Formal Training Centre 0 (0) 142 (100) 0 (0) 1 (0) 138 (97) Private Non Formal Training Centre 0 (0) 142 (100) 0 (0) 0 (0) 3 (3) Govt. School For Disabled 0 (0) 142 (100) 0 (0) 0 (0) 138 (99) Private School For Disabled 0 (0) 142 (100) 0 (0) 0 (0) 4 (1) Government Others 0 (0) 142 (100) 0 (0) 0 (0) 0 (0) 0 (0)	Govt. Management Institute	0 (0)	142 (100)	0 (0)	0 (0)	141 (100)	
Private Polytechnic 0 (0) 142 (100) 0 (0) 0 (0) 0 (0) Govt. Vocational Training School/ITI 0 (0) 142 (100) 8 (7) 38 (26) 57 (35) Private Vocational Training School/ITI 1 (2) 141 (98) 0 (0) 6 (4) 32 (26) Govt. Non Formal Training Centre 0 (0) 142 (100) 0 (0) 1 (0) 138 (97) Private Non Formal Training Centre 0 (0) 142 (100) 0 (0) 0 (0) 3 (3) Govt. School For Disabled 0 (0) 142 (100) 0 (0) 0 (0) 138 (99) Private School For Disabled 0 (0) 142 (100) 0 (0) 0 (0) 4 (1) Government Others 0 (0) 142 (100) 0 (0) 0 (0) 0 (0) 0 (0)	Private Management Institute	0 (0)	142 (100)	0 (0)	0 (0)	1 (0)	
Govt. Vocational Training School/ITI 0 (0) 142 (100) 8 (7) 38 (26) 57 (35) Private Vocational Training School/ITI 1 (2) 141 (98) 0 (0) 6 (4) 32 (26) Govt. Non Formal Training Centre 0 (0) 142 (100) 0 (0) 1 (0) 138 (97) Private Non Formal Training Centre 0 (0) 142 (100) 0 (0) 0 (0) 3 (3) Govt. School For Disabled 0 (0) 142 (100) 0 (0) 0 (0) 138 (99) Private School For Disabled 0 (0) 142 (100) 0 (0) 0 (0) 4 (1) Government Others 0 (0) 142 (100) 0 (0) 0 (0) 0 (0)	Govt. Polytechnic	0 (0)	142 (100)	0 (0)	0 (0)	142 (100)	
Private Vocational Training School/ITI 1 (2) 141 (98) 0 (0) 6 (4) 32 (26) Govt. Non Formal Training Centre 0 (0) 142 (100) 0 (0) 1 (0) 138 (97) Private Non Formal Training Centre 0 (0) 142 (100) 0 (0) 0 (0) 3 (3) Govt. School For Disabled 0 (0) 142 (100) 0 (0) 0 (0) 138 (99) Private School For Disabled 0 (0) 142 (100) 0 (0) 0 (0) 4 (1) Government Others 0 (0) 142 (100) 0 (0) 0 (0) 0 (0)	Private Polytechnic	0 (0)	142 (100)	0 (0)	0 (0)	0 (0)	
Govt. Non Formal Training Centre 0 (0) 142 (100) 0 (0) 1 (0) 138 (97) Private Non Formal Training Centre 0 (0) 142 (100) 0 (0) 0 (0) 3 (3) Govt. School For Disabled 0 (0) 142 (100) 0 (0) 0 (0) 138 (99) Private School For Disabled 0 (0) 142 (100) 0 (0) 0 (0) 4 (1) Government Others 0 (0) 142 (100) 0 (0) 0 (0) 0 (0)	Govt. Vocational Training School/ITI	0 (0)	142 (100)	8 (7)	38 (26)	57 (35)	
Private Non Formal Training Centre 0 (0) 142 (100) 0 (0) 0 (0) 3 (3) Govt. School For Disabled 0 (0) 142 (100) 0 (0) 0 (0) 138 (99) Private School For Disabled 0 (0) 142 (100) 0 (0) 0 (0) 4 (1) Government Others 0 (0) 142 (100) 0 (0) 0 (0) 0 (0)	Private Vocational Training School/ITI	1 (2)	141 (98)	0 (0)	6 (4)	32 (26)	
Govt. School For Disabled 0 (0) 142 (100) 0 (0) 0 (0) 138 (99) Private School For Disabled 0 (0) 142 (100) 0 (0) 0 (0) 4 (1) Government Others 0 (0) 142 (100) 0 (0) 0 (0) 0 (0)	Govt. Non Formal Training Centre	0 (0)	142 (100)	0 (0)	1 (0)	138 (97)	
Private School For Disabled 0 (0) 142 (100) 0 (0) 0 (0) 4 (1) Government Others 0 (0) 142 (100) 0 (0) 0 (0) 0 (0)	Private Non Formal Training Centre	0 (0)	142 (100)	0 (0)	0 (0)	3 (3)	
Government Others 0 (0) 142 (100) 0 (0) 0 (0) 0 (0)	Govt. School For Disabled	0 (0)	142 (100)	0 (0)	0 (0)	138 (99)	
	Private School For Disabled	0 (0)	142 (100)	0 (0)	0 (0)	4 (1)	
Private Others 0 (0) 142 (100) 0 (0) 0 (0)	Government Others	0 (0)	142 (100)	0 (0)	0 (0)	0 (0)	
	Private Others	0 (0)	142 (100)	0 (0)	0 (0)	0 (0)	

Note : Distance A : Less than 5 km; B : Between 5-10 km; C : 10+ km.; Source : Data Analysis is based on 2011 Census.



DISCLAIMER

The Terms of Use and Disclaimer of Datanet India Private Limited (hereinafter referred to as "Datanet") for use of this analysis report of **Palitana Assembly Constituency (Palitana Vidhan Sabha)**:-

- 1. **Assembly Factbook™** is a Registered Trade Mark owned by Datanet.
- 2. All the maps are sketched and graphical representation only and have not been drawn to the scale and also not to represent the actual geographical area or boundary of the unit.
- 3. The data for the aforesaid analysis is based on authentic sources and has been culled from the various publications of Census, CSO and NSSO for district and block level data, various central and state government departments, Central & State Elections Commissions and the concerned Returning Officers' releases, Electoral Rolls, Election results and allied publications, internal assessment, surveys, estimates and analysis. Therefore, certain adjustment of data at micro level may have been done to arrive closer to the macro data.
- 4. Data have been provided on an "As Is" and "As AVAILABLE" basis
- 5. The colours shown in the maps or diagram and charts of a particular party, alliance or AC are indicative and do not represent them.
- 6. This publication which includes maps, sheets, graphs and data would be the property under copyright of Datanet only. The user may use these for its internal study, analysis and research purposes. It's public display, re-selling or any commercial uses by the user are not allowed.
- 7. Datanet has taken due care and caution in compilation and processing of data and allied information, but does not guarantee the accuracy, adequacy or completeness of any information/analysis and will be not responsible for any errors or omissions or for the results obtained from the use of such information/analysis.
- 8. All the contents for the publication have been culled from various authentic sources and Datanet reasonably believes such sources to be reliable, but does not make any representations, express or implied as to the accuracy or fitness of use of such information. The information or contents of the information/analysis do not constitute advice and should not be relied upon in making (or refraining from making) any decision. Any reliance placed upon the information provided by Datanet is the sole responsibility and strictly at the user's risk.
- 9. In no event will Datanet be liable for any damages (including, without limitation, damages for loss of business projects, or loss of profits) arising in contract, tort or otherwise from the use of or inability to use any of its contents, or from any action taken (or refrained from being taken) as a result of using the analysis or any of its contents. Datanet its directors, owners, editors, officials, employees, distributor and agents or any associate will not be liable for any errors in the information contained or any consequences arising from the use of the contents of the provided information/analysis.
- 10. If any provision of these terms and conditions is held invalid or illegal or unenforceable for any reason by any court of competent jurisdiction, such provision shall be severed and the remainder of provisions of the terms and conditions shall continue in full force and effect as if the Term of Use had been executed with the invalid, illegal or unenforceable provision eliminated.
- 11. If there are any discrepancies in the information provided, please bring it to attention of Datanet for suitable rectification measures.

Buy Online This Complete Book At

Datanet India eBooks Store

www.indiastatpublications.com

or go directly at

http://www.indiastatpublications.com/ Assembly_factbook/Gujarat/Bhavnagar/ Palitana indiastatelections

