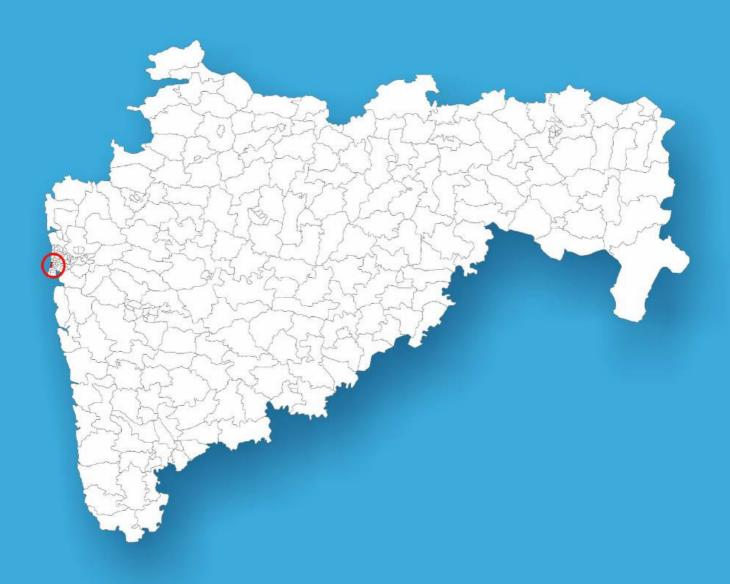


Maharashtra

Assembly Factbook™

Goregaon Assembly Constituency



Key Electoral Data of Goregaon Assembly Constituency (Vidhan Sabha)



Maharashtra Assembly Factbook[™]

Goregaon Assembly Constituency



Goregaon Vidhan Sabha

Editor & Director

Dr. R.K. Thukral

Research Editor

Dr. Shafeeq Rahman

Compiled, Researched and Published by

Datanet India Pvt. Ltd.

D-100, 1st Floor, Okhla Industrial Area, Phase-I, New Delhi- 110020.

Ph.: 91-11- 43580781-84

Email: support@indiastatpublications.com Website: www.indiastatelections.com

Online Book Store:

www.indiastatpublications.com

Report No.: AFB/MH-163-0123

ISBN: 978-93-5293-221-4

First Edition: January, 2018

Sixth Updated Edition: January, 2023

Price: Rs.11500/-

US\$ 310

© Datanet India Pvt. Ltd.

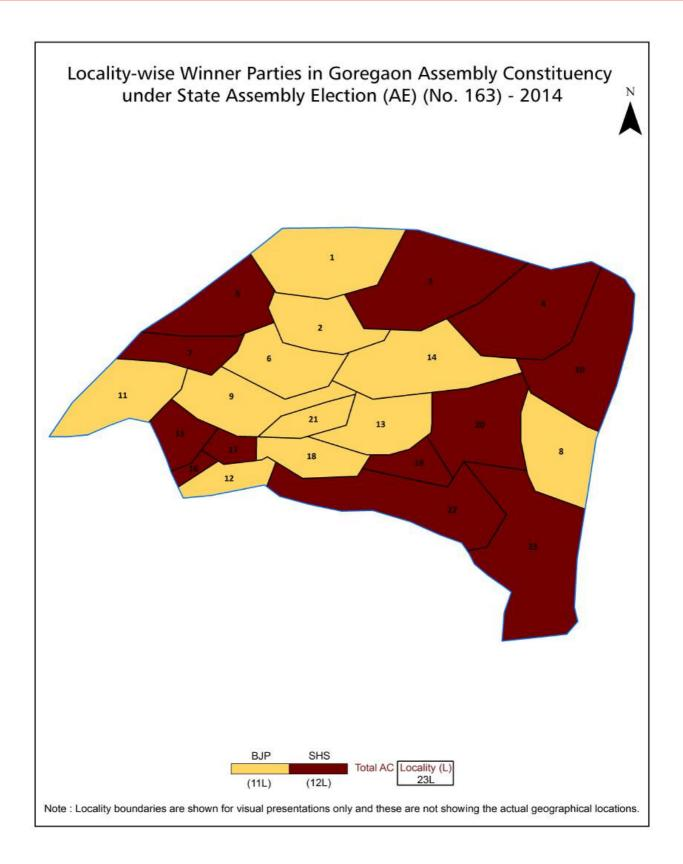
All rights reserved. No part of this book may be reproduced, stored in a retrieval system or transmitted in any form or by any means, mechanical photocopying, photographing, scanning, recording or otherwise without the prior written permission of the publisher. Please refer to Disclaimer at page no. 215 for the use of this publication.

Printed in India

Contents

No.	Particulars	Page No.
1	Introduction Assembly Constituency - (Vidhan Sabha) at a Glance Features of Assembly as per Delimitation Commission of India (2008)	1-2
2	Location and Political Maps Location Map Boundaries of Assembly Constituency - (Vidhan Sabha) in District Boundaries of Assembly Constituency under Parliamentary Constituency - (Lok Sabha) Locality-wise Winner Parties- 2019-PE, 2019-AE, 2014-PE, 2014-AE and 2009-PE	3-10
3	Administrative Setup (2011) District Sub-district Towns Villages Inhabited Villages Uninhabited Villages Village Panchayat Intermediate Panchayat	11
4	Demographics (2011) Population Households Rural/Urban Population Sex Ratio (Total & 0-6 Years) Religious Population Social Population Literacy Rate	12
5	Electoral Features Important Dates of Last Elections Held Electors by Gender Service Electors Voters Voters Turnout Polling Stations & Average Number of Electors per Polling Station Electors by Age Group Present Elected Representatives	13-18
6	Historical Summary Election Results Vote Share of Major Parties Winning Margin (Number & Percentage) Polarity of Parties Summary Result of Assembly Segment of Parliamentary Elections 2019, 2014, 2009, 2004 and 1999 Summary Result of Assembly Elections 2019, 2014, 2009, 2004, 1999, 1995, 1990, 1985, 1980, 1978, 1972, 1967 and 1962	19-40
7	Polling Station Level Election Results Name and Number of Polling Station 2019-PE, 2019-AE, 2014-PE, 2014-AE and 2009-PE Polling Station-wise Electors, Voters & Voters Turnout 2019-PE, 2019-AE, 2014-PE, 2014-AE and 2009-PE Polling Station wise Elections Results 2019-PE, 2019-AE, 2014-PE, 2014-AE and 2009-PE	41-208
8	Share of Assembly Constituency Share of Assembly Constituency - (Vidhan Sabha) in State, District and Parliamentary Constituency - (Lok Sabha)	209
9	Abbreviation & Sources	212-213
10	Disclaimer	215

Location & Political Map





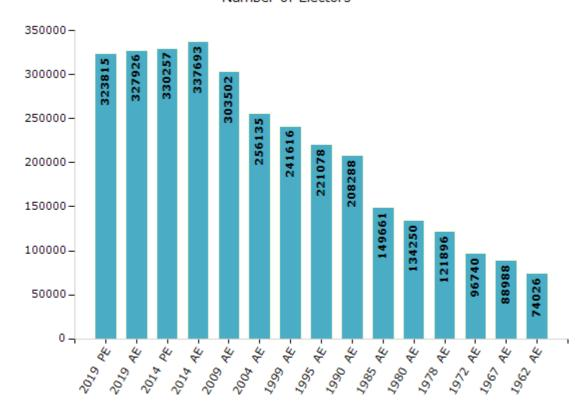
Electoral Features

Electors by Male & Female

Year	Male	Female	Others	Total
2019 PE	179461	144350	4	323815
2019 AE	181616	146306	4	327926
2014 PE	183933	146324	0	330257
2014 AE	187876	149817	0	337693
2009 PE	-	-	-	-
2009 AE	169406	134096	-	303502
2004 PE	-	-	-	-
2004 AE	141841	114294	-	256135
1999 PE	-	-	-	-

Year	Male	Female	Others	Total
1999 AE	135824	105792	-	241616
1995 AE	124037	97041	-	221078
1990 AE	119244	89044	-	208288
1985 AE	85987	63674	-	149661
1980 AE	78451	55799	-	134250
1978 AE	71203	50693	-	121896
1972 AE	49431	47309	-	96740
1967 AE	-	-	-	88988
1962 AE	-	-	-	74026

Number of Electors



 $\textbf{Note:} \ \mathsf{AE:} \ \mathsf{Assembly} \ \mathsf{Election}, \ \mathsf{PE:} \ \mathsf{Assembly} \ \mathsf{Segment} \ \mathsf{of} \ \mathsf{Parliamentary} \ \mathsf{Election}$

Historical Summary Election Results

Summary Result of Assembly Election - 2014

Candidate Name	Party	Votes	Votes %
Vidya Thakur	ВЈР	63629	38.85
Subhash Desai	SHS	58873	35.95
Ganesh Mhasnaji Kamble	INC	18414	11.24
Shashank Rao	NCP	9287	5.67
Sharad Keshav Sawant	MNS	6420	3.92
Manohar Ambadas Ratnaparkhe	BSP	1274	0.78
Virendrakumar Yadav	SP	936	0.57
Adv. Dr. Avisha Kulkarni	IND	563	0.34
Akil Ahmed Ali Sallan	AwVP	470	0.29
Rajesh Phoochand Tiwari	rpsn	410	0.25
Yogesh Pandurang Kupekar	IND	321	0.2
Anant Vitthal Jadhav	ВМИР	283	0.17
Masooq Iliyas Siddiqui	IND	274	0.17
Sameer Ali Antulay	IND	199	0.12
Dipti Ashok Walavalkar	IND	163	0.1
Vinodkumar Yadav	PWPI	140	0.09
Satyam Raj	RAPa	102	0.06
Vijayanand Shankarrao Shinde	HND	86	0.05
	NOTA	1935	1.18



Polling Station Level Election Results

Number and Name of Polling Stations (PS) (2019 AE)

Number of Polling Stations	Name of Polling Stations	Number of Polling Stations	Name of Polling Stations
1	Infant Jesus English School, Open Hall, Gr. Flr. P	22	Dalmiya Vidyalaya Sundar Nagar, 1 st Flr. Room No.
2	Infant Jesus English School, Open Hall, Gr. Flr. P	23	Dalmiya Vidyalaya Sundar Nagar, 1 st Flr. Room No.
3	Infant Jesus English School, Open Hall, Gr. Flr. P	24	Dalmiya Vidyalaya Sundar Nagar, 1 st Flr. Room No.
4	Infant Jesus English School, Open Hall, Gr. Flr. P	25	Dalmiya Vidyalaya Sundar Nagar, First Flr. Room N
5	Infant Jesus English School, Open Hall, Gr. Flr. P	26	Dalmiya Vidyalaya Sundar Nagar, First Flr. Room N
6	Infant Jesus English School, First Flr. Room No. 2	27	Dalmiya Vidyalaya Sundar Nagar, First Flr. Room N
7	Infant Jesus English School, First Flr.,Room No.3,	28	Survodhay Balika Vidyalaya,Malad(W),Play Gr.Mandap
8	Infant Jesus English School, First Flr.,Room No.4	29	Survodhay Balika Vidyalaya,Malad(W),Play Gr.Mandap
9	Infant Jesus English School, First Flr.,Room No.6	30	Survodhay Balika Vidyalaya,Malad(W),Play Gr.Mandap
10	Infant Jesus English School, First Flr.,Room No.7	31	Survodhay Balika Vidyalaya,Malad(W),Play Gr.Mandap
11	Dr. S. Radhakrishna English School, Gr. Flr. Room	32	Survodhay Balika Vidyalaya,Malad(W),Play Gr.Mandap
12	Dr. S. Radhakrishna English School, Gr. Flr. Room	33	Survodhay Balika Vidyalaya,Malad(W),Play Gr.Mandap
13	Dr. S. Radhakrishna English School, Gr. Flr. Room	34	St. Merry High School, Open Hall Partition-A
14	Dalmiya Vidyalaya Sundar Nagar, Gr. Flr. Hall Part	35	St. Merry High School, Open Hall Partition-B
15	Dalmiya Vidyalaya Sundar Nagar, Gr. Flr. Hall Part	36	St. Merry High School, Open Hall Partition-C
16	Dalmiya Vidyalaya Sundar Nagar, Gr. Flr. Hall Part	37	St. Merry High School, Open Hall Partition-D
17	Dalmiya Vidyalaya Sundar Nagar, Gr. Flr. Hall Part	38	St. Merry High School, Open Hall Partition-E
18	Dalmiya Vidyalaya Sundar Nagar, Gr. Flr. Room No.4	39	A.B.V.M. Agarwal Jatiya Koshs Sheth Jaggilal Potdar Academy
19	Dalmiya Vidyalaya Sundar Nagar, Gr. Flr. Room No.4	40	A.B.V.M. Agarwal Jatiya Koshs Sheth Jaggilal Potdar Academy
20	Dalmiya Vidyalaya Sundar Nagar, Gr. Flr. Room No.8	41	A.B.V.M. Agarwal Jatiya Koshs Sheth Jaggilal Potdar Academy
21	Dalmiya Vidyalaya Sundar Nagar, Gr. Flr. Room No.8	42	A.B.V.M. Agarwal Jatiya Koshs Sheth Jaggilal Potdar Academy Contd

Contd....



Polling Station Level Election Results

Polling Station-wise Votes Secured by Overall Top Five Parties in Goregaon Assembly in Assembly Election (AE) under Mumbai North-West Parliamentary Constituency in Maharashtra (2019)

Number of Polling Station	Winner - Vidya Jaiprakash Thakur (BJP)	Runner- up - Mohite Yuvraj Ganesh (INC)	3rd - Virendra Jadhav (MNS)	4th - Noshad Yakub Shikalgar (VBA)	5th - Amol Dasharath Sawant (BSP)	NOTA	Other	Total Votes Secured
36	422	50	15	0	1	14	5	507
37	313	38	39	0	1	12	4	407
38	412	39	14	3	0	12	2	482
39	261	37	70	0	3	8	3	382
40	387	40	11	0	0	22	0	460
41	461	62	13	1	3	17	1	558
42	285	72	224	1	5	8	7	602
43	227	81	351	6	6	6	12	689
44	141	39	95	0	19	5	6	305
45	124	43	112	3	12	10	2	306
46	167	144	111	17	17	6	2	464
47	98	152	53	16	4	4	2	329
48	150	146	123	2	5	5	2	433
49	254	49	25	1	0	17	1	347
50	272	132	112	1	6	13	7	543
51	218	185	79	4	10	5	4	505
52	309	71	220	7	14	12	8	641
53	219	103	166	9	3	9	8	517
54	222	97	180	6	7	16	9	537
55	226	115	120	6	3	10	6	486
56	301	99	138	13	8	9	11	579
57	222	94	81	27	9	13	3	449
58	317	60	92	3	0	25	2	499
59	333	46 55	73	0	0	26	5	483
60	488		110	0	5	30	4	692
61	231	21	57	0	2	12	2	325
62	104	177	109	1	1	5	2	399
63	79	194	82	2	3	4	2	366
64	81	415	15	7	1	8	4	531
65	64 54	223	19	2	0	5	0	314
66		237	20	3		6	3	323
67 68	46 148	303 27	15 48	4	0	2 12	2	372
				1	0		5	241
69	84	82	28	20	2	4	2	222
70	183	76	25	8	1	9	0	Contd

Contd....



Polling Station Level Election Results

Winner, Runner-up and 3rd Party Position & Winning Margin According to Polling Stations in Goregaon Assembly in Assembly Election (AE) under Mumbai North-West Parliamentary Constituency in Maharashtra (2019)

Polling Station Number	Winner Party	Winner Votes (%)	Runner- up Party	Runner- up Votes (%)	Winning Margin Votes (%)	Third Party	Third Party Votes (%)	Other Votes (%)
71	INC	235 (70.78)	ВЈР	69 (20.78)	166 (50)	MNS	16 (4.82)	12 (3.61)
72	INC	293 (76.7)	ВЈР	53 (13.87)	240 (62.83)	MNS	17 (4.45)	19 (4.97)
73	INC	238 (72.78)	ВЈР	51 (15.6)	187 (57.18)	MNS	19 (5.81)	19 (5.81)
74	INC	193 (71.22)	ВЈР	50 (18.45)	143 (52.77)	MNS	18 (6.64)	10 (3.69)
75	INC	175 (65.79)	ВЈР	72 (27.07)	103 (38.72)	MNS	9 (3.38)	10 (3.76)
76	INC	225 (79.51)	ВЈР	47 (16.61)	178 (62.9)	VBA	4 (1.41)	7 (2.47)
77	INC	311 (80.36)	ВЈР	57 (14.73)	254 (65.63)	VBA	6 (1.55)	13 (3.36)
78	ВЈР	223 (48.69)	MNS	123 (26.86)	100 (21.83)	INC	90 (19.65)	22 (4.8)
79	ВЈР	448 (65.21)	MNS	114 (16.59)	334 (48.62)	INC	81 (11.79)	44 (6.4)
80	ВЈР	278 (49.38)	INC	134 (23.8)	144 (25.58)	MNS	112 (19.89)	39 (6.93)
81	ВЈР	321 (62.7)	INC	91 (17.77)	230 (44.93)	MNS	62 (12.11)	38 (7.42)
82	ВЈР	206 (55.68)	INC	68 (18.38)	138 (37.3)	MNS	68 (18.38)	28 (7.57)
83	ВЈР	210 (59.66)	MNS	67 (19.03)	143 (40.63)	INC	48 (13.64)	27 (7.67)
84	ВЈР	432 (73.22)	MNS	67 (11.36)	365 (61.86)	INC	56 (9.49)	35 (5.93)
85	ВЈР	320 (67.8)	INC	69 (14.62)	251 (53.18)	MNS	56 (11.86)	27 (5.72)
86	ВЈР	356 (65.08)	MNS	95 (17.37)	261 (47.71)	INC	68 (12.43)	28 (5.12)
87	ВЈР	322 (77.78)	INC	45 (10.87)	277 (66.91)	MNS	30 (7.25)	17 (4.11)
88	ВЈР	339 (80.52)	INC	40 (9.5)	299 (71.02)	MNS	26 (6.18)	16 (3.8)
89	ВЈР	250 (76.45)	INC	45 (13.76)	205 (62.69)	MNS	16 (4.89)	16 (4.89)
90	ВЈР	201 (77.01)	INC	39 (14.94)	162 (62.07)	MNS	4 (1.53)	17 (6.51)
91	ВЈР	298 (69.79)	INC	78 (18.27)	220 (51.52)	MNS	27 (6.32)	24 (5.62)
91A	ВЈР	312 (78)	INC	53 (13.25)	259 (64.75)	MNS	6 (1.5)	29 (7.25)
92	ВЈР	223 (73.84)	INC	34 (11.26)	189 (62.58)	MNS	28 (9.27)	17 (5.63)
93	ВЈР	267 (74.17)	INC	55 (15.28)	212 (58.89)	MNS	28 (7.78)	10 (2.78)
94	ВЈР	268 (76.57)	INC	35 (10)	233 (66.57)	MNS	25 (7.14)	22 (6.29)
95	INC	176 (78.92)	ВЈР	30 (13.45)	146 (65.47)	MNS	11 (4.93)	6 (2.69)
96	INC	149 (45.71)	ВЈР	145 (44.48)	4 (1.23)	MNS	25 (7.67)	7 (2.15)
97	ВЈР	149 (37.53)	MNS	136 (34.26)	13 (3.27)	INC	81 (20.4)	31 (7.81)
98	ВЈР	337 (42.77)	MNS	224 (28.43)	113 (14.34)	INC	180 (22.84)	47 (5.96)
99	ВЈР	189 (43.25)	MNS	149 (34.1)	40 (9.15)	INC	77 (17.62)	22 (5.03)
100	ВЈР	136 (43.31)	MNS	84 (26.75)	52 (16.56)	INC	72 (22.93)	22 (7.01)
101	ВЈР	216 (38.85)	MNS	182 (32.73)	34 (6.12)	INC	138 (24.82)	20 (3.6)
102	ВЈР	191 (44.01)	INC	177 (40.78)	14 (3.23)	MNS	30 (6.91)	36 (8.29)
103	ВЈР	174 (49.71)	INC	83 (23.71)	91 (26)	MNS	60 (17.14)	33 (9.43)
104	ВЈР	100 (46.3)	MNS	53 (24.54)	47 (21.76)	INC	50 (23.15)	13 (6.02)

Contd....



DISCLAIMER

The Terms of Use and Disclaimer of Datanet India Private Limited (hereinafter referred to as "Datanet") for use of this analysis report of **Goregaon Assembly Constituency (Goregaon Vidhan Sabha)**:-

- 1. **Assembly Factbook™** is a Registered Trade Mark owned by Datanet.
- 2. All the maps are sketched and graphical representation only and have not been drawn to the scale and also not to represent the actual geographical area or boundary of the unit.
- 3. The data for the aforesaid analysis is based on authentic sources and has been culled from the various publications of Census, CSO and NSSO for district and block level data, various central and state government departments, Central & State Elections Commissions and the concerned Returning Officers' releases, Electoral Rolls, Election results and allied publications, internal assessment, surveys, estimates and analysis. Therefore, certain adjustment of data at micro level may have been done to arrive closer to the macro data.
- 4. Data have been provided on an "As Is" and "As AVAILABLE" basis
- 5. The colours shown in the maps or diagram and charts of a particular party, alliance or AC are indicative and do not represent them.
- 6. This publication which includes maps, sheets, graphs and data would be the property under copyright of Datanet only. The user may use these for its internal study, analysis and research purposes. It's public display, re-selling or any commercial uses by the user are not allowed.
- 7. Datanet has taken due care and caution in compilation and processing of data and allied information, but does not guarantee the accuracy, adequacy or completeness of any information/analysis and will be not responsible for any errors or omissions or for the results obtained from the use of such information/analysis.
- 8. All the contents for the publication have been culled from various authentic sources and Datanet reasonably believes such sources to be reliable, but does not make any representations, express or implied as to the accuracy or fitness of use of such information. The information or contents of the information/analysis do not constitute advice and should not be relied upon in making (or refraining from making) any decision. Any reliance placed upon the information provided by Datanet is the sole responsibility and strictly at the user's risk.
- 9. In no event will Datanet be liable for any damages (including, without limitation, damages for loss of business projects, or loss of profits) arising in contract, tort or otherwise from the use of or inability to use any of its contents, or from any action taken (or refrained from being taken) as a result of using the analysis or any of its contents. Datanet its directors, owners, editors, officials, employees, distributor and agents or any associate will not be liable for any errors in the information contained or any consequences arising from the use of the contents of the provided information/analysis.
- 10. If any provision of these terms and conditions is held invalid or illegal or unenforceable for any reason by any court of competent jurisdiction, such provision shall be severed and the remainder of provisions of the terms and conditions shall continue in full force and effect as if the Term of Use had been executed with the invalid, illegal or unenforceable provision eliminated.
- 11. If there are any discrepancies in the information provided, please bring it to attention of Datanet for suitable rectification measures.

Buy Online This Complete Book At

Datanet India eBooks Store

www.indiastatpublications.com

or go directly at

http://www.indiastatpublications.com/
Assembly_factbook/Maharashtra/Mumbai_North-West/
Goregaon

(indiastatelections

