

Karnataka Assembly Factbook[™]

Khanapur Assembly Constituency



Key Electoral Data of Khanapur Assembly Constituency (Vidhan Sabha)



Karnataka Assembly Factbook[™] Khanapur Assembly Constituency



Khanapur Vidhan Sabha

Editor & Director

Dr. R.K. Thukral

Research Editor

Dr. Shafeeq Rahman

Compiled, Researched and Published by

Datanet India Pvt. Ltd. D-100, 1st Floor, Okhla Industrial Area, Phase-I, New Delhi- 110020. Ph.: 91-11- 43580781-84 Email : support@indiastatpublications.com Website : http://www.indiastatelections.com

Online Book Store :

www.indiastatpublications.com

Report No. : AFB/KA-014-0125

ISBN : 978-93-5802-100-4

First Edition : January, 2018

Eighth Updated Edition : January, 2025

Price : Rs.11500/-

US\$ 310

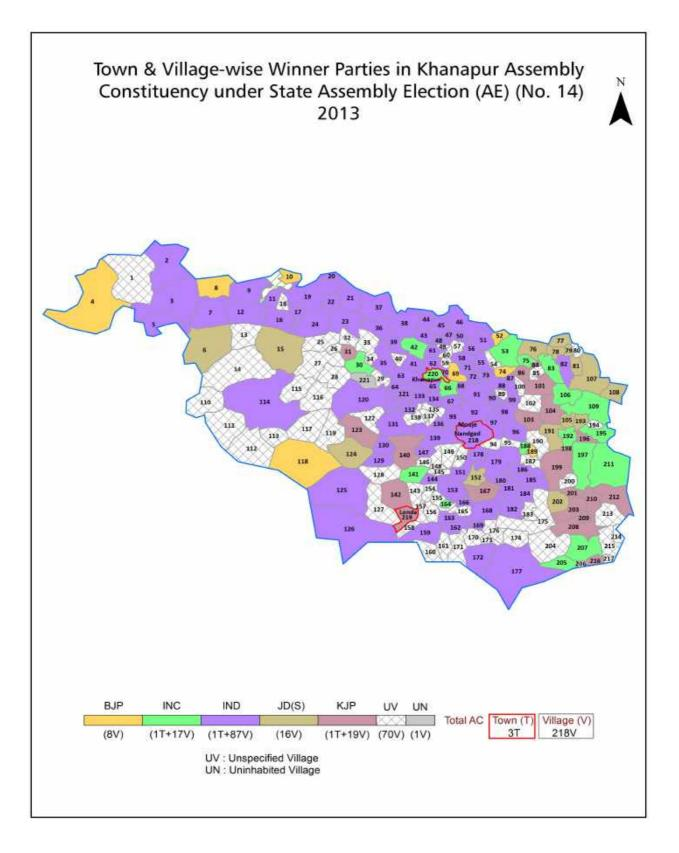
© Datanet India Pvt. Ltd.

All rights reserved. No part of this book may be reproduced, stored in a retrieval system or transmitted in any form or by any means, mechanical photocopying, photographing, scanning, recording or otherwise without the prior written permission of the publisher. Please refer to Disclaimer at page no. 227 for the use of this publication.

Printed in India

No.	Particulars	Page No.				
1	Introduction Assembly Constituency - (Vidhan Sabha) at a Glance Features of Assembly as per Delimitation Commission of India (2008)	1-2				
	Location and Political Maps					
2	Location Map Boundaries of Assembly Constituency - (Vidhan Sabha) in District Boundaries of Assembly Constituency under Parliamentary Constituency - (Lok Sabha) Town & Village-wise Winner Parties- 2024, 2023, 2019, 2018, 2014, 2013 and 2009	3-11				
	Administrative Setup (2011)					
3	District Sub-district Towns Villages Inhabited Villages Uninhabited Villages Village Panchayat Intermediate Panchayat	12-23				
	Demographics (2011)					
4	Population Households Rural/Urban Population Towns and Villages by Population Size Sex Ratio (Total & 0-6 Years) Religious Population Social Population Literacy Rate	24-25				
	Electoral Features					
5	Important Dates of Last Elections Held Electors by Gender Service Electors Voters Voters Turnout Polling Stations & Average Number of Electors per Polling Station Electors by Age Group Present Elected Representatives	26-31				
	Historical Summary Election Results					
6	Vote Share of Major Parties Winning Margin (Number & Percentage) Polarity of Parties Summary Result of Assembly Segment of Parliamentary Elections 2024, 2019, 2014, 2009, 2004 and 1999 Summary Result of Assembly Elections 2023, 2018, 2013, 2008, 2004, 1999, 1994, 1989, 1985, 1983, 1978, 1972, 1967, 1962 and 1957	32-55				
	Polling Station Level Election Results					
7	Name and Number of Polling Station 2024, 2023, 2019, 2018, 2014, 2013 and 2009 Polling Station-wise Electors, Voters & Voters Turnout 2024, 2023, 2019, 2018, 2014, 2013 and 2009 Polling Station wise Elections Results 2024, 2023, 2019, 2018, 2014, 2013 and 2009	56-207				
-	Share of Assembly Constituency					
8	Share of Assembly Constituency - (Vidhan Sabha) in State, District and Parliamentary Constituency - (Lok Sabha)	208				
	Socio-Economic Amenities (2011)					
9	Access to Administrative Units Agricultural, Manufacturing and Industrial Commodities Demographic Indicators Education Health & Manpower Drinking Water Supply Sanitation Entertainment and Recreations Infrastructure Power Food Allocation Distribution and Marketing of Agriculture Commodities Infrastructure Transport and Road Infrastructure Communication Banking and Financial Services Land Use Irrigation Source					
10	Abbreviation & Sources	225-226				
11	Disclaimer	227				

Location & Political Map



indiastatelections

Administrative Setup

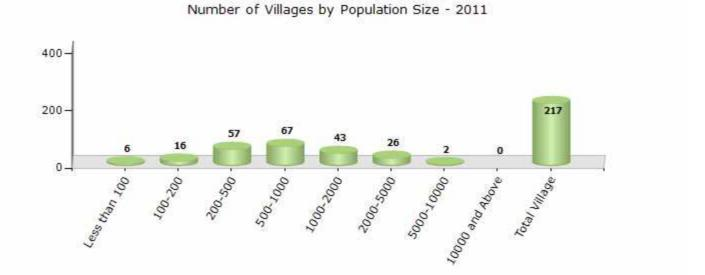
List of Village Panchayat & Intermediate Panchayat (Block) Name - 2011

Village Name	Village Panchayat Name	Intermediate Panchayat Name
Abanali	Shiroli	Khanapur
Adi	Bidi	Khanapur
Akrali	Mohiset	Khanapur
Allehol	Chapagaon	Khanapur
Alloli-Kansoli	Nagurda	Khanapur
Amagaon	Amate	Khanapur
Amate	Amate	Khanapur
Ambewadi	Gunji	Khanapur
Amboli	Nilawade	Khanapur
Anagadi	Bijagarni	Khanapur
Ankale	Idalhond	Khanapur
Asoga	Manturga	Khanapur
Avarolli	Kodachwad	Khanapur
Bacholi	Ramgurwadi	Khanapur
Bailur	Bailur	Khanapur
Balagund	Godholi	Khanapur
Balogi	Lokoli	Khanapur
Bamanakop	Nagaragali	Khanapur
Banki-Basarikatti	Bekwad	Khanapur
Baragaon	Baragaon	Khanapur
Bastawad	Nagaragali	Khanapur
Bekwad	Bekwad	Khanapur
Betageri	Golyali	Khanapur
Betne	Kanakumbi	Khanapur
Bhalake (K.H.)	Gunji	Khanapur
Bhalake(B.K)	Gunji	Khanapur
Bhandargali	Baragaon	Khanapur
Bhatewadi	Ghotagali	Khanapur
Bhistenatti	Godholi	Khanapur

Demographic

Number of Villages by Population Size - 2011

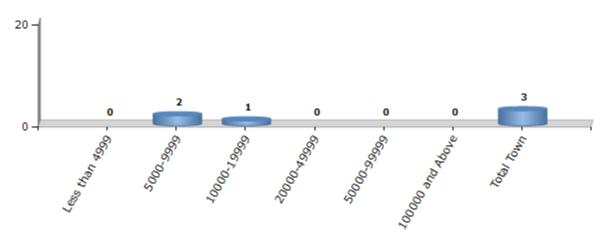
Less than 100	100- 200	200- 500	500- 1000	1000- 2000	2000- 5000	5000- 10000	10000 and Above	Total Village
6	16	57	67	43	26	2	0	217



Number of Towns by Population Size - 2011

Less than	5000-9999	10000-	20000-	50000-	100000 and	Total
4999		19999	49999	99999	Above	Town
0	2	1	0	0	0	3

Number of Towns by Population Size - 2011





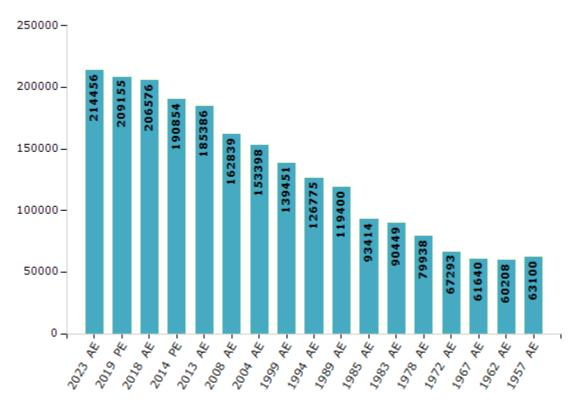


Electoral Features

Electors by Male & Female

Year	Male	Female	Others	Total	Year	Male	Female	Others	Total
2023 AE	111490	102956	10	214456	1999 AE	69950	69501	-	139451
2019 PE	108712	100431	12	209155	1994 AE	63719	63056	-	126775
2018 AE	107122	99448	6	206576	1989 AE	60130	59270	-	119400
2014 PE	100170	90677	7	190854	1985 AE	46406	47008	-	93414
2013 AE	97539	87840	7	185386	1983 AE	44827	45622	-	90449
2009 PE	-	-	-	-	1978 AE	39657	40281	-	79938
2008 AE	84699	78140	-	162839	1972 AE	33025	34268	-	67293
2004 PE	-	-	-	-	1967 AE	-	-	-	61640
2004 AE	77821	75577	-	153398	1962 AE	-	-	-	60208
1999 PE	-	-	-	-	1957 AE	-	-	-	63100

Number of Electors



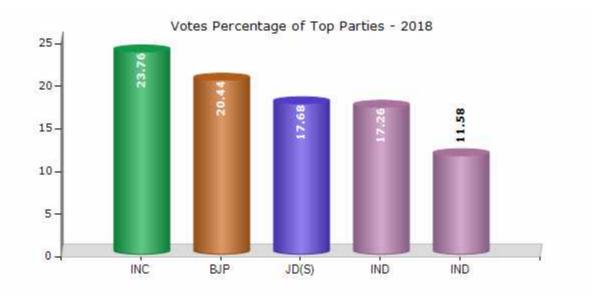
Note : AE : Assembly Election, PE : Assembly Segment of Parliamentary Election



Historical Summary Election Results

Summary Result of Assembly Election - 2018

Candidate Name	Party	Votes	Votes %
Dr. Anjali Hemant Nimbalkar	INC	36649	23.76
Vithal Halagekar	ВЈР	31516	20.44
Bagwan Nasir Papulsab	JD(S)	27272	17.68
Arvind Chandrakant Patil	IND	26613	17.26
Vilas Krishna Belgaonkar	IND	17851	11.58
Jothiba Pralhad Remani	IND	5898	3.82
Krishnaji Pundalik Patil	IND	2153	1.4
Yashavanth Thimanna Nippanikar	INCP	1326	0.86
Shrikant Hanmant Bhajantri	IND	1171	0.76
Desai Meghana Chandrakant	AIMEP	843	0.55
Laxman Yallappa Bannar	IND	798	0.52
Mahadev Yallappa Shindolkar	IND	568	0.37
	ΝΟΤΑ	1561	1.01





Polling Station Level Election Results

Number and Name of Polling Stations (PS) (2023)

Number of Polling Stations	Name of Polling Stations
1	Govt Senior Primary Marathi School Chigule
2	Govt Senior Primary Marathi School Chorla
3	Govt Marathi Senior Primary School Mana
4	Government Marathi Higher Primary School Kanakumbi (Right Side)
5	Government Higher Primary Marathi School Kanakumbi (Left Side)
6	Govt Marathi Junior Primary School Betane
7	Govt Senior Primary Marathi School Parwada
8	Govt Senior Primary Marathi School Talawade
9	Govt Senior Primary Marathi School Chikhale
10	Govt Senior Primary Marathi School Amate
11	Govt Senior Primary Marathi School Golyali
12	Govt Higher Primary Marathi School Torali
13	Govt Marathi Senior Primary School Gawali
14	Govt Marathi Higher Primary School Chapoli
15	Govt Marathi Higher Primary School Kalamani
16	Govt Marathi Junior Primary School Betageri
17	Govt Marathi Model School Bailur Left Side
18	Govt Marathi Model School, Bailur Right
19	Govt Marathi Junior Primary School Habbanahatti
20	Govt Marathi Junior Primary School Moraba
21	Govt Marathi Senior Primary School Kusamali

Number of Polling Stations	Name of Polling Stations
22	Government Marathi Higher Primary School Jamboti (Left Side)
23	Govt Marathi Higher Primary School Jamboti Right Side
24	Govt Marathi Junior Primary School Vadagaon
25	Govt Marathi Higher Primary School Hemmadaga
26	Govt Marathi Higher Primary School Right Bhaga Olamani
27	Govt Marathi Senior Primary Left Side School Olamani
28	Govt Marathi Senior Primary School Uchavade
29	Govt Marathi Senior Primary School Nilawade
30	Government Marathi Junior Primary School Daroli
31	Govt Marathi Higher Primary School Nerase
32	Government Kannada Senior Primary School Ashoka Nagar
33	Govt Marathi Higher Primary School Shiroli
34	Govt Marathi Higher Primary School Dongargaon
35	Govt Marathi Higher Primary School Varakad
36	Government Marathi Junior Primary School, Akrali
37	Govt Marathi Junior Primary School Ambewadi
38	Govt Senior Marathi Primary School Amboli
39	Government Senior Primary Marathi School Modekoppa
40	Govt Marathi Junior Primary School Left Side Theerthakunde
41	Govt Senior Primary Kannada School Balabhaga Theerthakunde
42	Govt Junior Primary Marathi School Kansoli



Polling Station Level Election Results

Polling Station-wise Votes Secured by Overall Top Five Parties in Khanapur Assembly in Assembly Election (AE) under Uttara Kannada Parliamentary Constituency in Karnataka (2023)

Number of Polling Station		Runner-up - Dr. Anjali Hemant Nimbalkar (INC)	3rd - Bagawan Nasir Papulsab (JD(S))	4th - Muralidhar Ganapati Patil (IND)	5th - Sitaram Maruti Sutar (IND)	ΝΟΤΑ	Other	Total Votes Secured
36	614	65	18	9	17	17	53	793
37	177	16	10	61	9	2	0	275
38	414	49	46	89	13	1	40	652
39	603	114	7	71	10	2	13	820
40	273	313	14	11	3	7	26	647
41	157	341	12	9	6	6	23	554
42	382	176	4	62	9	8	18	659
43	44	181	61	6	5	2	4	303
44	552	108	4	117	12	4	7	804
45	408	159	15	51	4	4	14	655
46	521	32	2	53	10	3	11	632
47	257	40	6	18	9	10	14	354
48	271	135	5	22	3	3	4	443
49	435	100	9	107	6	3	2	662
50	216	378	13	6	4	9	15	641
51	4	99	10	3	0	0	8	124
52	563	182	12	48	9	6	27	847
53	352	16	1	53	0	5	13	440
54	340	47	7	315	20	11	14	754
55	296	204	7	33	5	2	5	552
56	448	87	16	81	7	10	7	656
57	348	55	11	71	13	3	15	516
58	267	51	49	67	11	0	22	467
59	359	133	4	7	4	7	8	522
60	264	181	74	12	1	4	4	540
61	163	140	42	2	0	4	2	353
62	146	173	98	4	2	5	8	436
63	210	226	97	5	2	3	5	548
64	195	126	74	9	0	3	10	417
65	113	291	88	0	3	11	11	517
66	581	58	50	27	12	8	14	750
67	236	46	90	36	3	1	41	453
68	107	79	3	34	3	0	2	228
69	188	2	1	43	7	2	2	245
70	228	234	11	11	1	3	2	490





Polling Station Level Election Results

Winner, Runner-up and 3rd Party Position & Winning Margin According to Polling Stations in Khanapur Assembly in Assembly Election (AE) under Uttara Kannada Parliamentary Constituency in Karnataka (2023)

71BJP472 (ö.7.6)IND (MGP)99 (14.2)374 (53.6)INC92 (12.2)334 (73.1)72BJP396 (9.34)INC69 (12.3)302 (57.04)IND (MGP)70 (6.6)20 (2.7)74BJP636 (71.22)INC106 (14.54)427 (58.5)INC64 (7.34)64 (5.13)75BJP614 (7.41)IND (MGP)140 (16.60)474 (54.35)INC64 (7.34)26 (9.3)76BJP636 (71.22)INC121 (22.37)360 (37.82)IND (MGP)126 (3.32)101 (13.7)26 (9.32)76BJP637 (61.9)INC121 (22.37)360 (37.82)IND (MGP)124 (13.7)110 (12.9)77BJPB37 (39.55)INC257 (30.16)80 (9.39)IND (MGP)148 (17.7)110 (12.9)78BJPB33 (73.64)IND (MGP)130 (3.8)674 (63.4)IND (MGP)133 (28.3)32 (6.8)80INC136 (55.52)BJP140 (29.79)25 (5.32)JD(5)133 (28.3)32 (6.8)81INC136 (55.15)BJP170 (23.53)S5 (10.72)JD(5)133 (28.3)32 (6.8)84BJP431 (66.64)INC106 (12.28)306 (42.2)JD(5)416 (1.3)48 (56.9)85BJP460 (60.94)INC126 (23.8)S1 (1.3)IND (MGP)70 (10.82)36 (57.8)86BJPA66 (64.9)INC126 (23.8)S1 (1.3)IND (MGP)68 (7.5.9)91 (1.0)	Polling Station Number	Winner Party	Winner Votes (%)	Runner- up Party	Runner- up Votes (%)	Winning Margin Votes (%)	Third Party	Third Party Votes (%)	Other Votes (%)
73 BJP 533 (73.11) INC 106 (14.54) 427 (58.57) IND (MGP) 70 (9.6) 20 (2.74) 74 BJP 636 (71.22) INC 137 (15.34) 499 (55.88) IND (MGP) 89 (9.97) 31 (3.47) 75 BJP 614 (70.41) IND (MGP) 31 (119) 178 (64.26) DD(5) 11 (3.97) 26 (3.93) 77 BJP 573 (60.19) INC 213 (22.37) 360 (37.82) IND (MGP) 148 (17.37) 110 (12.91) 79 BJP 837 (37.55) INC 257 (30.16) 80 (9.39) IND (MGP) 140 (12.30) 226 (3.27) JD(5) 121 (17.44) 27 (3.89) 80 INC 136 (55.51) BJP 140 (23.05) 25 (5.32) JD(5) 133 (28.3) 32 (6.81) 81 INC 126 (51.75) BJP 127 (74.44) 109 (7.31) JD(5) 53 (1.41) 37 (6.39) 82 INC 226 (44.81) INC (172 (3.53) 55 (10.72) JD(5) 144 (6.13) 48 (6.69)	71	BJP	473 (67.86)	IND (MGP)	99 (14.2)	374 (53.66)	INC	92 (13.2)	33 (4.73)
74 BJP 63G (71.22) INC 137 (15.34) 499 (55.8) IND (MGP) 89 (9.97) 31 (3.47) 75 BJP 614 (70.41) IND (MGP) 140 (16.06) 474 (54.35) INC 64 (7.34) 54 (6.19) 76 BJP 209 (75.45) IND (MGP) 31 (11.19) 178 (64.26) JD(S) 11 (3.37) 226 (9.39) 78 BJP 337 (39.55) INC 257 (30.16) 80 (9.39) IND (MGP) 139 (13.08) 674 (63.4) INC 74 (6.96) 37 (3.48) 80 INC 386 (55.62) BJP 160 (23.05) 226 (32.57) DJ(S) 131 (1.47) 27 (3.89) 81 INC 136 (55.11) BJP 140 (29.79) 25 (5.32) DJ(S) 53 (1.43) 32 (6.61) 83 BJP 227 (44.25) INC 172 (33.53) 55 (10.72) DJ(S) 61 (11.89) 53 (10.33) 84 BJP 431 (66.62) INC 106 (12.69) 323 (49.33) IND (MGP) 70 (10.82) 38 (5.77) </td <td>72</td> <td>BJP</td> <td>389 (69.34)</td> <td>INC</td> <td>69 (12.3)</td> <td>320 (57.04)</td> <td>IND (MGP)</td> <td>68 (12.12)</td> <td>35 (6.24)</td>	72	BJP	389 (69.34)	INC	69 (12.3)	320 (57.04)	IND (MGP)	68 (12.12)	35 (6.24)
75 BJP 614 (70.41) IND (MGP) 140 (16.06) 474 (54.35) INC 64 (7.34) 54 (6.19) 76 BJP 209 (75.45) IND (MGP) 31 (11.19) 178 (64.26) JD(S) 11 (3.97) 26 (9.39) 77 BJP 373 (60.19) INC 213 (22.37) 360 (37.82) IND (MGP) 146 (1.32) 110 (12.91) 78 BJP 813 (76.48) IND (MGP) 133 (13.08) 674 (63.4) INC 74 (6.66) 37 (3.48) 80 INC 366 (55.62) BJP 160 (23.05) 226 (32.57) DD(S) 131 (28.3) 32 (6.81) 81 INC 326 (51.75) BJP 127 (34.41) 109 (17.31) DD(S) 53 (1.81) 34 (5.4) 83 BJP 427 (44.25) INC 172 (33.53) 510.72) DD(S) 64 (1.81) 48 (6.69) 84 BJP 431 (66.22) INC 108 (16.22) DD(S) 84 (1.8.1) 71 (7.69) 86 INC 475 (51.46) BJP <td>73</td> <td>BJP</td> <td>533 (73.11)</td> <td>INC</td> <td>106 (14.54)</td> <td>427 (58.57)</td> <td>IND (MGP)</td> <td>70 (9.6)</td> <td>20 (2.74)</td>	73	BJP	533 (73.11)	INC	106 (14.54)	427 (58.57)	IND (MGP)	70 (9.6)	20 (2.74)
76 BJP 209 (75.45) IND (MGP) 31 (11.19) 178 (64.26) JD(S) 11 (3.97) 26 (9.39) 77 BJP 573 (60.19) INC 213 (22.37) 360 (37.82) IND (MGP) 126 (11.24) 40 (4.2) 78 BJP B37 (39.55) INC 257 (30.16) 80 (9.39) IND (MGP) 148 (17.37) 110 (12.91) 79 BJP B31 (76.48) IND (MGP) 139 (13.08) 674 (63.4) INC 74 (65.9) 37 (34.8) 80 INC 165 (35.11) BJP 140 (29.79) 25 (5.32) DD(S) 121 (17.44) 27 (3.89) 81 INC 326 (51.75) BJP 217 (34.44) 109 (17.31) DD(S) 53 (8.41) 34 (5.4) 83 BJP 221 (42.5) INC 108 (16.69) 322 (49.93) IND (MGP) 70 (10.82) 38 (5.87) 84 BJP 466 (64.9) INC 126 (12.33) 322 (49.93) IND (MGP) 71 (7.69) 87 BJP 456 (64.2)	74	BJP	636 (71.22)	INC	137 (15.34)	499 (55.88)	IND (MGP)	89 (9.97)	31 (3.47)
77 BJP 757 (60.19) INC 213 (22.37) 360 (37.82) IND (MGP) 126 (13.24) 40 (4.2) 78 BJP 337 (39.55) INC 257 (30.16) 80 (9.39) IND (MGP) 148 (17.37) 110 (12.91) 79 BJP B13 (76.48) IND (MGP) 139 (13.08) 674 (63.4) INC 74 (6.56) 37 (3.89) 80 INC 386 (55.62) BJP 160 (23.05) 226 (32.77) JD(S) 121 (17.44) 27 (3.89) 81 INC 165 (35.11) BJP 140 (29.79) 25 (5.32) JD(S) 13 (8.41) 34 (5.41) 82 INC 122 (17.44.4) 109 (17.31) JD(S) 53 (8.41) 34 (5.67) 83 BJP 431 (66.62) INC 100 (16.69) 323 (49.93) IND (MGP) 70 (10.82) 38 (5.87) 84 BJP 446 (64.9) INC 126 (22.8) 306 (24.26) JD(S) 48 (1.53) 110 (12.91) 86 INC A75 (51.46) BJP 2	75	BJP	614 (70.41)	IND (MGP)	140 (16.06)	474 (54.35)	INC	64 (7.34)	54 (6.19)
78 BJP 337 (39.55) INC 257 (30.16) 80 (9.39) IND (MGP) 148 (17.37) 110 (12.91) 79 BJP B13 (76.48) IND (MGP) 139 (13.08) 674 (63.4) INC 74 (6.96) 37 (3.48) 80 INC 386 (55.62) BJP 160 (23.05) 226 (32.57) JD(S) 131 (28.3) 32 (68.1) 81 INC 165 (35.11) BJP 140 (29.9) 25 (5.32) JD(S) 133 (28.3) 32 (68.1) 82 INC 326 (55.52) INC 172 (33.53) 55 (10.72) JD(S) 61 (1.189) 53 (10.33) 84 BJP 431 (66.62) INC 108 (16.69) 323 (49.93) IND (MGP) 70 (10.82) 38 (5.87) 85 BJP 466 (64.9) INC 126 (24.8) JD(S) 88 (10.28) 95 (11.13) 86 INC 475 (51.46) BJP 249 (26.98) 226 (24.48) JD(S) 88 (0.28) 95 (11.18) 87 BJP 316 (45.73) INC <td>76</td> <td>BJP</td> <td>209 (75.45)</td> <td>IND (MGP)</td> <td>31 (11.19)</td> <td>178 (64.26)</td> <td>JD(S)</td> <td>11 (3.97)</td> <td>26 (9.39)</td>	76	BJP	209 (75.45)	IND (MGP)	31 (11.19)	178 (64.26)	JD(S)	11 (3.97)	26 (9.39)
79 BJP 813 (76.48) IND (MGP) 139 (13.08) 674 (63.4) INC 74 (6.96) 37 (3.48) 80 INC 366 (55.62) BJP 160 (23.05) 226 (32.57) JD(S) 121 (17.44) 27 (3.89) 81 INC 165 (35.11) BJP 140 (29.79) 25 (5.32) JD(S) 133 (28.3) 32 (6.81) 82 INC 326 (51.75) BJP 217 (34.44) 109 (17.31) JD(S) 51 (11.89) 53 (10.33) 84 BJP 431 (66.62) INC 108 (16.69) 233 (49.33) IND (MCP) 70 (10.22) 38 (5.67) 85 BJP 466 (64.9) INC 160 (22.28) 306 (42.62) JD(S) 44 (6.13) 48 (6.69) 86 INC 475 (51.46) BJP 249 (26.98) 226 (24.48) JD(S) 88 (10.28) 95 (11.1) 87 BJP 346 (40.42) INC 287 (38.2) 19 (2.2) JD(S) 88 (10.28) 95 (11.1) 88 BJP 161 (5.73) <td>77</td> <td>BJP</td> <td>573 (60.19)</td> <td>INC</td> <td>213 (22.37)</td> <td>360 (37.82)</td> <td>IND (MGP)</td> <td>126 (13.24)</td> <td>40 (4.2)</td>	77	BJP	573 (60.19)	INC	213 (22.37)	360 (37.82)	IND (MGP)	126 (13.24)	40 (4.2)
80 INC 386 (55.62) BJP 160 (23.05) 226 (32.57) JD(S) 121 (17.4) 27 (3.89) 81 INC 165 (35.11) BJP 140 (29.79) 25 (5.32) JD(S) 133 (28.3) 32 (6.81) 82 INC 326 (51.75) BJP 217 (34.44) 109 (17.31) JD(S) 53 (8.41) 34 (5.4) 83 BJP 227 (44.25) INC 172 (33.53) 55 (10.72) JD(S) 61 (1.89) 53 (10.33) 84 BJP 431 (66.62) INC 108 (16.69) 323 (49.93) IND (MGP) 70 (10.82) 38 (5.67) 85 BJP 466 (64.9) INC 160 (22.28) 306 (42.62) JD(S) 44 (6.13) 48 (6.69) 86 INC 475 (51.46) BJP 249 (26.98) 226 (24.48) JD(S) 128 (13.87) 71 (7.69) 87 BJP 346 (40.42) INC 284 (31.45) 176 (13.49) IND (MGP) 68 (7.53) 91 (10.08) 89 BJP 316 (45.73)<	78	BJP	337 (39.55)	INC	257 (30.16)	80 (9.39)	IND (MGP)	148 (17.37)	110 (12.91)
81 INC 165 (35.11) BJP 140 (29.79) 25 (5.32) JD(S) 133 (28.3) 32 (6.81) 82 INC 326 (51.75) BJP 217 (34.44) 109 (17.31) JD(S) 53 (8.41) 34 (5.4) 83 BJP 227 (44.25) INC 172 (33.53) 55 (10.72) JD(S) 61 (11.89) 53 (10.33) 84 BJP 431 (66.62) INC 108 (16.69) 323 (49.39) IND (MGP) 70 (10.82) 38 (5.87) 85 BJP 466 (64.9) INC 160 (22.28) 306 (42.62) JD(S) 128 (13.87) 71 (7.69) 86 INC 475 (51.46) BJP 249 (26.98) 226 (24.8) JD(S) 88 (10.28) 95 (11.1) 87 BJP 316 (45.23) INC 265 (38.35) 51 (7.38) IND (MGP) 68 (7.53) 91 (10.08) 89 BJP 501 (63.82) INC 169 (21.53) 332 (42.29) IND (MGP) 55 (5.65) 40 (5.1) 91 INC 308 (54.61)	79	BJP	813 (76.48)	IND (MGP)	139 (13.08)	674 (63.4)	INC	74 (6.96)	37 (3.48)
82 INC 326 (51.75) BJP 217 (34.44) 109 (17.31) JD(5) 53 (8.41) 34 (54) 83 BJP 227 (44.25) INC 172 (33.53) 55 (10.72) JD(5) 61 (11.89) 53 (10.33) 84 BJP 431 (66.62) INC 108 (16.69) 323 (49.93) IND (MGP) 70 (10.82) 38 (5.87) 85 BJP 466 (64.9) INC 160 (22.28) 306 (42.62) JD(5) 44 (6.13) 48 (6.69) 86 INC 475 (51.46) BJP 249 (26.98) 226 (24.48) JD(5) 128 (13.87) 71 (7.69) 87 BJP 346 (40.42) INC 327 (38.2) 19 (2.22) JD(5) 88 (10.28) 95 (11.1) 88 BJP 460 (50.94) INC 286 (38.35) 51 (7.38) IND (MGP) 68 (7.53) 91 (0.08) 90 BJP 501 (63.23) INC 169 (21.53) 332 (42.29) IND (MGP) 56 (8.1) 54 (7.81) 91 INC 302 (56.45) <td>80</td> <td>INC</td> <td>386 (55.62)</td> <td>BJP</td> <td>160 (23.05)</td> <td>226 (32.57)</td> <td>JD(S)</td> <td>121 (17.44)</td> <td>27 (3.89)</td>	80	INC	386 (55.62)	BJP	160 (23.05)	226 (32.57)	JD(S)	121 (17.44)	27 (3.89)
83 BJP 227 (44.25) INC 172 (33.53) 55 (10.72) JD(5) 61 (11.89) 53 (10.33) 84 BJP 431 (66.62) INC 108 (16.69) 323 (49.93) IND (MGP) 70 (10.82) 38 (5.87) 85 BJP 466 (64.9) INC 160 (22.28) 306 (42.62) JD(5) 44 (6.13) 48 (6.69) 86 INC 475 (51.46) BJP 249 (26.98) 226 (24.48) JD(5) 128 (13.87) 71 (7.69) 87 BJP 346 (40.42) INC 327 (38.2) 19 (2.22) JD(5) 88 (10.28) 95 (11.1) 88 BJP 460 (50.94) INC 284 (31.45) 176 (19.49) IND (MGP) 68 (7.53) 91 (10.08) 89 BJP 501 (63.82) INC 169 (21.53) 332 (42.9) IND (MGP) 75 (9.55) 40 (5.1) 91 INC 308 (54.61) BJP 156 (27.66) 152 (26.5) JD(5) 59 (9.35) 16 (2.9) 93 INC 271 (50.65)<	81	INC	165 (35.11)	BJP	140 (29.79)	25 (5.32)	JD(S)	133 (28.3)	32 (6.81)
84 BJP 431 (66.62) INC 108 (16.69) 322 (49.93) IND (MGP) 70 (10.82) 38 (5.87) 85 BJP 466 (64.9) INC 160 (22.28) 306 (42.62) JD(S) 44 (6.13) 48 (6.69) 86 INC 475 (51.46) BJP 249 (26.98) 226 (24.48) JD(S) 128 (13.87) 71 (7.69) 87 BJP 346 (40.42) INC 327 (38.2) 19 (2.22) JD(S) 88 (10.28) 95 (11.1) 88 BJP 460 (50.94) INC 284 (31.45) 176 (19.49) IND (MGP) 68 (7.53) 91 (10.08) 89 BJP 316 (45.73) INC 265 (38.35) 51 (7.38) IND (MGP) 75 (9.55) 40 (5.1) 91 INC 308 (54.61) BJP 156 (27.66) 152 (26.95) JD(S) 43 (7.62) 57 (10.11) 92 INC 302 (56.45) BJP 167 (31.21) 135 (25.24) JD(S) 50 (9.35) 16 (2.99) 93 INC 271 (50.65)	82	INC	326 (51.75)	BJP	217 (34.44)	109 (17.31)	JD(S)	53 (8.41)	34 (5.4)
85 BJP 466 (64.9) INC 160 (22.28) 306 (42.62) JD(S) 44 (6.13) 48 (6.69) 86 INC 475 (51.46) BJP 249 (26.98) 226 (24.48) JD(S) 128 (13.87) 71 (7.69) 87 BJP 346 (40.42) INC 327 (38.2) 19 (2.22) JD(S) 88 (10.28) 95 (11.1) 88 BJP 460 (50.94) INC 284 (31.45) 176 (19.49) IND (MGP) 68 (7.53) 91 (10.08) 89 BJP 316 (45.73) INC 265 (38.35) 51 (7.38) IND (MGP) 56 (8.1) 54 (7.81) 90 BJP 501 (63.82) INC 169 (21.53) 332 (42.29) IND (MGP) 75 (9.55) 40 (5.1) 91 INC 308 (54.61) BJP 156 (27.66) 152 (26.95) JD(S) 50 (9.35) 16 (2.99) 93 INC 271 (50.65) BJP 192 (35.89) 79 (14.76) IND (MGP) 37 (6.92) 35 (6.54) 94 BJP 53 (71.63)<	83	BJP	227 (44.25)	INC	172 (33.53)	55 (10.72)	JD(S)	61 (11.89)	53 (10.33)
86 INC 475 (51.6) BJP 249 (26.98) 226 (24.48) JD(S) 128 (13.87) 71 (7.69) 87 BJP 346 (40.42) INC 327 (38.2) 19 (2.22) JD(S) 88 (10.28) 95 (11.1) 88 BJP 460 (50.94) INC 284 (31.45) 176 (19.49) IND (MGP) 68 (7.53) 91 (10.08) 89 BJP 316 (45.73) INC 265 (38.35) 51 (7.38) IND (MGP) 56 (8.1) 54 (7.81) 90 BJP 501 (63.82) INC 169 (21.53) 332 (42.29) IND (MGP) 75 (9.55) 40 (5.1) 91 INC 308 (54.61) BJP 156 (27.66) 152 (26.95) JD(S) 50 (9.35) 16 (2.99) 93 INC 271 (50.65) BJP 192 (35.89) 79 (14.76) IND (MGP) 37 (6.92) 35 (6.54) 94 BJP 553 (71.63) INC 143 (18.52) 410 (53.11) IND (MGP) 41 (5.31) 35 (4.53) 95 BJP 433 (72	84	BJP	431 (66.62)	INC	108 (16.69)	323 (49.93)	IND (MGP)	70 (10.82)	38 (5.87)
87BJP346 (40.42)INC327 (38.2)19 (2.22)JD(S)88 (10.28)95 (11.1)88BJP460 (50.94)INC284 (31.45)176 (19.49)IND (MGP)68 (7.53)91 (10.08)89BJP316 (45.73)INC265 (38.35)51 (7.38)IND (MGP)56 (8.1)54 (7.81)90BJP501 (63.82)INC169 (21.53)332 (42.29)IND (MGP)75 (9.55)40 (5.1)91INC308 (54.61)BJP156 (27.66)152 (26.95)JD(S)43 (7.62)57 (10.11)92INC302 (56.45)BJP167 (31.21)135 (25.24)JD(S)50 (9.35)16 (2.99)93INC271 (50.65)BJP192 (35.89)79 (14.76)IND (MGP)37 (6.92)35 (6.54)94BJP553 (71.63)INC143 (18.52)410 (53.11)IND (MGP)41 (5.31)35 (4.53)95BJP433 (72.9)IND (MGP)85 (14.31)348 (58.59)INC35 (5.89)41 (6.9)96BJP646 (68.07)INC137 (14.44)509 (53.63)IND (MGP)99 (10.43)67 (7.06)97BJP494 (51.24)INC420 (43.57)74 (7.67)JD(S)14 (1.45)36 (3.73)98BJP552 (53.33)IND (MGP)77 (13.86)305 (60.4)INC48 (9.5)12 (2.38)100BJP435 (66.31)IND (MGP)73 (7.33)680 (68.27)INC63 (6.33)107 (10.74)102	85	BJP	466 (64.9)	INC	160 (22.28)	306 (42.62)	JD(S)	44 (6.13)	48 (6.69)
88BJP460 (50.94)INC284 (31.45)176 (19.4)IND (MGP)68 (7.53)91 (10.08)89BJP316 (45.73)INC265 (38.35)51 (7.38)IND (MGP)56 (8.1)54 (7.81)90BJP501 (63.82)INC169 (21.53)332 (42.29)IND (MGP)75 (9.55)40 (5.1)91INC308 (54.61)BJP156 (27.66)152 (26.95)JD(S)43 (7.62)57 (10.11)92INC302 (56.45)BJP167 (31.21)135 (25.24)JD(S)50 (9.35)16 (2.99)93INC271 (50.65)BJP192 (35.89)79 (14.76)IND (MGP)37 (6.92)35 (6.54)94BJP553 (71.63)INC143 (18.52)410 (53.11)IND (MGP)41 (5.31)35 (4.53)95BJP433 (72.9)IND (MGP)85 (14.31)348 (58.59)INC35 (5.89)41 (6.9)96BJP646 (68.07)INC137 (14.44)509 (53.63)IND (MGP)99 (10.43)67 (7.06)97BJP494 (51.24)INC420 (43.57)74 (7.67)JD(S)14 (1.45)36 (3.73)98BJP552 (53.33)IND (MGP)70 (13.86)305 (6.04)INC48 (9.5)12 (2.38)100BJP435 (66.31)IND (MGP)73 (7.33)680 (68.27)INC63 (6.33)107 (10.74)102BJP445 (75.81)IND (MGP)73 (7.33)680 (68.27)INC63 (6.33)107 (10.74)<	86	INC	475 (51.46)	BJP	249 (26.98)	226 (24.48)	JD(S)	128 (13.87)	71 (7.69)
89BJP316 (45.73)INC265 (38.35)51 (7.38)IND (MGP)56 (8.1)54 (7.81)90BJP501 (63.82)INC169 (21.53)332 (42.29)IND (MGP)75 (9.55)40 (5.1)91INC308 (54.61)BJP156 (27.66)152 (26.95)JD(S)43 (7.62)57 (10.11)92INC302 (56.45)BJP167 (31.21)135 (25.24)JD(S)50 (9.35)16 (2.99)93INC271 (50.65)BJP192 (35.89)79 (14.76)IND (MGP)37 (6.92)35 (6.54)94BJP553 (71.63)INC143 (18.52)410 (53.11)IND (MGP)41 (5.31)35 (4.53)95BJP433 (72.9)IND (MGP)85 (14.31)348 (58.59)INC35 (5.89)41 (6.9)96BJP646 (68.07)INC137 (14.44)509 (53.63)IND (MGP)99 (10.43)67 (7.66)97BJP494 (51.24)INC420 (43.57)74 (7.67)JD(S)14 (1.45)36 (3.73)98BJP552 (53.33)IND (MGP)73 (13.86)305 (60.4)INC48 (9.5)12 (2.38)100BJP435 (66.31)IND (MGP)73 (7.33)680 (68.27)INC63 (6.33)107 (10.74)102BJP445 (75.81)IND (MGP)73 (7.33)680 (68.27)INC43 (7.33)34 (5.79)103BJP351 (75.32)IND (MGP)76 (16.31)275 (59.01)INC43 (7.33)34 (5.79) <td< td=""><td>87</td><td>BJP</td><td>346 (40.42)</td><td>INC</td><td>327 (38.2)</td><td>19 (2.22)</td><td>JD(S)</td><td>88 (10.28)</td><td>95 (11.1)</td></td<>	87	BJP	346 (40.42)	INC	327 (38.2)	19 (2.22)	JD(S)	88 (10.28)	95 (11.1)
90BJP501 (63.82)INC169 (21.53)332 (42.29)IND (MGP)75 (9.55)40 (5.1)91INC308 (54.61)BJP156 (27.66)152 (26.95)JD(S)43 (7.62)57 (10.11)92INC302 (56.45)BJP167 (31.21)135 (25.24)JD(S)50 (9.35)16 (2.99)93INC271 (50.65)BJP192 (35.89)79 (14.76)IND (MGP)37 (6.92)35 (6.54)94BJP553 (71.63)INC143 (18.52)410 (53.11)IND (MGP)41 (5.31)35 (4.53)95BJP433 (72.9)IND (MGP)85 (14.31)348 (58.59)INC35 (5.89)41 (6.9)96BJP646 (68.07)INC137 (14.44)509 (53.63)IND (MGP)99 (10.43)67 (7.06)97BJP494 (51.24)INC420 (43.57)74 (7.67)JD(S)14 (1.45)36 (3.73)98BJP552 (53.33)IND (MGP)374 (36.14)178 (17.19)INC74 (7.15)35 (3.36)99BJP375 (74.26)IND (MGP)70 (13.86)305 (60.4)INC48 (9.5)12 (2.38)101BJP753 (75.6)IND (MGP)73 (7.33)680 (68.27)INC63 (6.33)107 (10.74)102BJP445 (75.81)IND (MGP)76 (16.31)275 (59.01)INC61 (3.43)23 (4.94)103BJP351 (75.32)IND (MGP)76 (16.31)275 (59.01)INC16 (3.43)23 (4.94)	88	BJP	460 (50.94)	INC	284 (31.45)	176 (19.49)	IND (MGP)	68 (7.53)	91 (10.08)
91INC308 (54.61)BJP156 (27.66)152 (26.95)JD(S)43 (7.62)57 (10.11)92INC302 (56.45)BJP167 (31.21)135 (25.24)JD(S)50 (9.35)16 (2.99)93INC271 (50.65)BJP192 (35.89)79 (14.76)IND (MGP)37 (6.92)35 (6.54)94BJP553 (71.63)INC143 (18.52)410 (53.11)IND (MGP)41 (5.31)35 (4.53)95BJP433 (72.9)IND (MGP)85 (14.31)348 (58.59)INC35 (5.89)41 (6.9)96BJP646 (68.07)INC137 (14.44)509 (53.63)IND (MGP)99 (10.43)67 (7.06)97BJP494 (51.24)INC420 (43.57)74 (7.67)JD(S)14 (1.45)36 (3.73)98BJP552 (53.33)IND (MGP)374 (36.14)178 (17.19)INC74 (7.15)35 (3.38)99BJP375 (74.26)IND (MGP)70 (13.86)305 (60.4)INC48 (9.5)12 (2.38)100BJP435 (66.31)IND (MGP)73 (7.33)680 (68.27)INC63 (6.33)107 (10.74)102BJP445 (75.81)IND (MGP)73 (7.33)680 (68.27)INC43 (7.33)34 (5.79)103BJP351 (75.22)IND (MGP)76 (16.31)275 (59.01)INC43 (7.33)34 (5.79)104BJP794 (76.42)IND (MGP)173 (16.65)621 (59.77)INC30 (2.89)42 (4.04) </td <td>89</td> <td>BJP</td> <td>316 (45.73)</td> <td>INC</td> <td>265 (38.35)</td> <td>51 (7.38)</td> <td>IND (MGP)</td> <td>56 (8.1)</td> <td>54 (7.81)</td>	89	BJP	316 (45.73)	INC	265 (38.35)	51 (7.38)	IND (MGP)	56 (8.1)	54 (7.81)
92INC302 (56.45)BJP167 (31.21)135 (25.24)JD(S)50 (9.35)16 (2.99)93INC271 (50.65)BJP192 (35.89)79 (14.76)IND (MGP)37 (6.92)35 (6.54)94BJP553 (71.63)INC143 (18.52)410 (53.11)IND (MGP)41 (5.31)35 (4.53)95BJP433 (72.9)IND (MGP)85 (14.31)348 (58.59)INC35 (5.89)41 (6.9)96BJP646 (68.07)INC137 (14.44)509 (53.63)IND (MGP)99 (10.43)67 (7.06)97BJP494 (51.24)INC420 (43.57)74 (7.67)JD(S)14 (1.45)36 (3.73)98BJP552 (53.33)IND (MGP)374 (36.14)178 (17.19)INC74 (7.15)35 (3.38)99BJP375 (74.26)IND (MGP)70 (13.86)305 (60.4)INC48 (9.5)12 (2.38)100BJP435 (66.31)IND (MGP)73 (7.33)680 (68.27)INC63 (6.33)107 (10.74)102BJP445 (75.81)IND (MGP)65 (11.07)380 (64.74)INC43 (7.33)34 (5.79)103BJP351 (75.32)IND (MGP)76 (16.31)275 (59.01)INC16 (3.43)23 (4.94)104BJP794 (76.42)IND (MGP)173 (16.65)621 (59.77)INC30 (2.89)42 (4.04)	90	BJP	501 (63.82)	INC	169 (21.53)	332 (42.29)	IND (MGP)	75 (9.55)	40 (5.1)
93INC271 (50.65)BJP192 (35.89)79 (14.76)IND (MGP)37 (6.92)35 (6.54)94BJP553 (71.63)INC143 (18.52)410 (53.11)IND (MGP)41 (5.31)35 (4.53)95BJP433 (72.9)IND (MGP)85 (14.31)348 (58.59)INC35 (5.89)41 (6.9)96BJP646 (68.07)INC137 (14.44)509 (53.63)IND (MGP)99 (10.43)67 (7.06)97BJP494 (51.24)INC420 (43.57)74 (7.67)JD(S)14 (1.45)36 (3.73)98BJP552 (53.33)IND (MGP)374 (36.14)178 (17.19)INC74 (7.15)35 (3.38)99BJP375 (74.26)IND (MGP)70 (13.86)305 (60.4)INC48 (9.5)12 (2.38)100BJP435 (66.31)IND (MGP)73 (7.33)680 (68.27)INC63 (6.33)107 (10.74)101BJP753 (75.6)IND (MGP)65 (11.07)380 (64.74)INC43 (7.33)34 (5.79)103BJP351 (75.32)IND (MGP)76 (16.31)275 (59.01)INC16 (3.43)23 (4.94)104BJP794 (76.42)IND (MGP)173 (16.65)621 (59.77)INC30 (2.89)42 (4.04)	91	INC	308 (54.61)	BJP	156 (27.66)	152 (26.95)	JD(S)	43 (7.62)	57 (10.11)
94BJP553 (71.63)INC143 (18.52)410 (53.11)IND (MGP)41 (5.31)35 (4.53)95BJP433 (72.9)IND (MGP)85 (14.31)348 (58.59)INC35 (5.89)41 (6.9)96BJP646 (68.07)INC137 (14.44)509 (53.63)IND (MGP)99 (10.43)67 (7.06)97BJP494 (51.24)INC420 (43.57)74 (7.67)JD(S)14 (1.45)36 (3.73)98BJP552 (53.33)IND (MGP)374 (36.14)178 (17.19)INC74 (7.15)35 (3.38)99BJP375 (74.26)IND (MGP)70 (13.86)305 (60.4)INC48 (9.5)12 (2.38)100BJP435 (66.31)IND (MGP)73 (7.33)680 (68.27)INC63 (6.33)107 (10.74)102BJP445 (75.81)IND (MGP)76 (16.31)275 (59.01)INC43 (7.33)34 (5.79)103BJP351 (75.32)IND (MGP)76 (16.31)275 (59.01)INC30 (2.89)42 (4.04)104BJP794 (76.42)IND (MGP)173 (16.65)621 (59.77)INC30 (2.89)42 (4.04)	92	INC	302 (56.45)	BJP	167 (31.21)	135 (25.24)	JD(S)	50 (9.35)	16 (2.99)
95BJP433 (72.9)IND (MGP)85 (14.31)348 (58.59)INC35 (5.89)41 (6.9)96BJP646 (68.07)INC137 (14.44)509 (53.63)IND (MGP)99 (10.43)67 (7.06)97BJP494 (51.24)INC420 (43.57)74 (7.67)JD(S)14 (1.45)36 (3.73)98BJP552 (53.33)IND (MGP)374 (36.14)178 (17.19)INC74 (7.15)35 (3.38)99BJP375 (74.26)IND (MGP)70 (13.86)305 (60.4)INC48 (9.5)12 (2.38)100BJP435 (66.31)IND (MGP)171 (26.07)264 (40.24)INC35 (5.34)15 (2.29)101BJP753 (75.6)IND (MGP)73 (7.33)680 (68.27)INC63 (6.33)107 (10.74)102BJP445 (75.81)IND (MGP)65 (11.07)380 (64.74)INC43 (7.33)34 (5.79)103BJP351 (75.32)IND (MGP)76 (16.31)275 (59.01)INC16 (3.43)23 (4.94)104BJP794 (76.42)IND (MGP)173 (16.65)621 (59.77)INC30 (2.89)42 (4.04)	93	INC	271 (50.65)	BJP	192 (35.89)	79 (14.76)	IND (MGP)	37 (6.92)	35 (6.54)
96BJP646 (68.07)INC137 (14.44)509 (53.63)IND (MGP)99 (10.43)67 (7.06)97BJP494 (51.24)INC420 (43.57)74 (7.67)JD(S)14 (1.45)36 (3.73)98BJP552 (53.33)IND (MGP)374 (36.14)178 (17.19)INC74 (7.15)35 (3.38)99BJP375 (74.26)IND (MGP)70 (13.86)305 (60.4)INC48 (9.5)12 (2.38)100BJP435 (66.31)IND (MGP)171 (26.07)264 (40.24)INC35 (5.34)15 (2.29)101BJP753 (75.6)IND (MGP)73 (7.33)680 (68.27)INC63 (6.33)107 (10.74)102BJP445 (75.81)IND (MGP)65 (11.07)380 (64.74)INC43 (7.33)34 (5.79)103BJP351 (75.32)IND (MGP)76 (16.31)275 (59.01)INC16 (3.43)23 (4.94)104BJP794 (76.42)IND (MGP)173 (16.65)621 (59.77)INC30 (2.89)42 (4.04)	94	BJP	553 (71.63)	INC	143 (18.52)	410 (53.11)	IND (MGP)	41 (5.31)	35 (4.53)
97BJP494 (51.24)INC420 (43.57)74 (7.67)JD(S)14 (1.45)36 (3.73)98BJP552 (53.33)IND (MGP)374 (36.14)178 (17.19)INC74 (7.15)35 (3.38)99BJP375 (74.26)IND (MGP)70 (13.86)305 (60.4)INC48 (9.5)12 (2.38)100BJP435 (66.31)IND (MGP)171 (26.07)264 (40.24)INC35 (5.34)15 (2.29)101BJP753 (75.6)IND (MGP)73 (7.33)680 (68.27)INC63 (6.33)107 (10.74)102BJP445 (75.81)IND (MGP)65 (11.07)380 (64.74)INC43 (7.33)34 (5.79)103BJP351 (75.32)IND (MGP)76 (16.31)275 (59.01)INC16 (3.43)23 (4.94)104BJP794 (76.42)IND (MGP)173 (16.65)621 (59.77)INC30 (2.89)42 (4.04)	95	BJP	433 (72.9)	IND (MGP)	85 (14.31)	348 (58.59)	INC	35 (5.89)	41 (6.9)
98 BJP 552 (53.33) IND (MGP) 374 (36.14) 178 (17.19) INC 74 (7.15) 35 (3.38) 99 BJP 375 (74.26) IND (MGP) 70 (13.86) 305 (60.4) INC 48 (9.5) 12 (2.38) 100 BJP 435 (66.31) IND (MGP) 171 (26.07) 264 (40.24) INC 35 (5.34) 15 (2.29) 101 BJP 753 (75.6) IND (MGP) 73 (7.33) 680 (68.27) INC 63 (6.33) 107 (10.74) 102 BJP 445 (75.81) IND (MGP) 65 (11.07) 380 (64.74) INC 43 (7.33) 34 (5.79) 103 BJP 351 (75.32) IND (MGP) 76 (16.31) 275 (59.01) INC 16 (3.43) 23 (4.94) 104 BJP 794 (76.42) IND (MGP) 173 (16.65) 621 (59.77) INC 30 (2.89) 42 (4.04)	96	BJP	646 (68.07)	INC	137 (14.44)	509 (53.63)	IND (MGP)	99 (10.43)	67 (7.06)
99BJP375 (74.26)IND (MGP)70 (13.86)305 (60.4)INC48 (9.5)12 (2.38)100BJP435 (66.31)IND (MGP)171 (26.07)264 (40.24)INC35 (5.34)15 (2.29)101BJP753 (75.6)IND (MGP)73 (7.33)680 (68.27)INC63 (6.33)107 (10.74)102BJP445 (75.81)IND (MGP)65 (11.07)380 (64.74)INC43 (7.33)34 (5.79)103BJP351 (75.32)IND (MGP)76 (16.31)275 (59.01)INC16 (3.43)23 (4.94)104BJP794 (76.42)IND (MGP)173 (16.65)621 (59.77)INC30 (2.89)42 (4.04)	97	BJP	494 (51.24)	INC	420 (43.57)	74 (7.67)	JD(S)	14 (1.45)	36 (3.73)
100 BJP 435 (66.31) IND (MGP) 171 (26.07) 264 (40.24) INC 35 (5.34) 15 (2.29) 101 BJP 753 (75.6) IND (MGP) 73 (7.33) 680 (68.27) INC 63 (6.33) 107 (10.74) 102 BJP 445 (75.81) IND (MGP) 65 (11.07) 380 (64.74) INC 43 (7.33) 34 (5.79) 103 BJP 351 (75.32) IND (MGP) 76 (16.31) 275 (59.01) INC 16 (3.43) 23 (4.94) 104 BJP 794 (76.42) IND (MGP) 173 (16.65) 621 (59.77) INC 30 (2.89) 42 (4.04)	98	BJP	552 (53.33)	IND (MGP)	374 (36.14)	178 (17.19)	INC	74 (7.15)	35 (3.38)
101BJP753 (75.6)IND (MGP)73 (7.33)680 (68.27)INC63 (6.33)107 (10.74)102BJP445 (75.81)IND (MGP)65 (11.07)380 (64.74)INC43 (7.33)34 (5.79)103BJP351 (75.32)IND (MGP)76 (16.31)275 (59.01)INC16 (3.43)23 (4.94)104BJP794 (76.42)IND (MGP)173 (16.65)621 (59.77)INC30 (2.89)42 (4.04)	99	BJP	375 (74.26)	IND (MGP)	70 (13.86)	305 (60.4)	INC	48 (9.5)	12 (2.38)
102BJP445 (75.81)IND (MGP)65 (11.07)380 (64.74)INC43 (7.33)34 (5.79)103BJP351 (75.32)IND (MGP)76 (16.31)275 (59.01)INC16 (3.43)23 (4.94)104BJP794 (76.42)IND (MGP)173 (16.65)621 (59.77)INC30 (2.89)42 (4.04)	100	BJP	435 (66.31)	IND (MGP)	171 (26.07)	264 (40.24)	INC	35 (5.34)	15 (2.29)
103 BJP 351 (75.32) IND (MGP) 76 (16.31) 275 (59.01) INC 16 (3.43) 23 (4.94) 104 BJP 794 (76.42) IND (MGP) 173 (16.65) 621 (59.77) INC 30 (2.89) 42 (4.04)	101	BJP	753 (75.6)	IND (MGP)	73 (7.33)	680 (68.27)	INC	63 (6.33)	107 (10.74)
104 BJP 794 (76.42) IND (MGP) 173 (16.65) 621 (59.77) INC 30 (2.89) 42 (4.04)	102	BJP	445 (75.81)	IND (MGP)	65 (11.07)	380 (64.74)	INC	43 (7.33)	34 (5.79)
	103	BJP	351 (75.32)	IND (MGP)	76 (16.31)	275 (59.01)	INC	16 (3.43)	23 (4.94)
105 BJP 352 (70.54) IND (MGP) 116 (23.25) 236 (47.29) INC 21 (4.21) 10 (2)	104	BJP	794 (76.42)	IND (MGP)	173 (16.65)	621 (59.77)	INC	30 (2.89)	42 (4.04)
	105	BJP	352 (70.54)	IND (MGP)	116 (23.25)	236 (47.29)	INC	21 (4.21)	10 (2)



Socio-Economic Amenities - Rural

Access to Education Facilities

	Number of Village (% of Population)							
Particulars	Available	Not Available	If Not Available (Distance of Nearest Facility)					
			Α	В	С			
Govt. Primary School	212 (98)	5 (2)	1 (0)	3 (1)	0 (0)			
Private Primary School	14 (18)	203 (82)	0 (0)	0 (0)	0 (0)			
Govt. Middle School	130 (81)	87 (19)	49 (10)	30 (6)	0 (0)			
Private Middle School	8 (10)	209 (90)	5 (2)	0 (0)	0 (0)			
Govt. Secondary School	44 (41)	173 (59)	75 (26)	61 (21)	12 (3)			
Private Secondary School	18 (12)	199 (88)	6 (2)	5 (1)	1 (0)			
Govt. Senior Secondary School	8 (8)	209 (92)	33 (16)	67 (35)	53 (18)			
Private Senior Secondary School	12 (6)	205 (94)	7 (3)	30 (12)	7 (1)			
Govt. Arts and Science Degree College	3 (4)	214 (96)	15 (10)	59 (32)	102 (37)			
Private Arts and Science Degree College	14 (5)	203 (95)	5 (2)	7 (3)	13 (7)			
Govt. Engineering College	0 (0)	217 (100)	0 (0)	0 (0)	3 (2)			
Private Engineering College	0 (0)	217 (100)	0 (0)	2 (1)	212 (97)			
Govt. Medicine College	0 (0)	217 (100)	28 (16)	23 (13)	166 (71)			
Private Medicine College	0 (0)	217 (100)	0 (0)	0 (0)	0 (0)			
Govt. Management Institute	0 (0)	217 (100)	0 (0)	0 (0)	0 (0)			
Private Management Institute	0 (0)	217 (100)	0 (0)	2 (1)	215 (99)			
Govt. Polytechnic	1 (1)	216 (99)	13 (8)	43 (22)	139 (60)			
Private Polytechnic	1 (1)	216 (99)	6 (2)	5 (2)	10 (4)			
Govt. Vocational Training School/ITI	1 (1)	216 (99)	17 (10)	58 (29)	120 (49)			
Private Vocational Training School/ITI	1 (1)	216 (99)	4 (1)	0 (0)	17 (10)			
Govt. Non Formal Training Centre	1 (1)	216 (99)	19 (10)	48 (25)	144 (61)			
Private Non Formal Training Centre	1 (1)	216 (99)	0 (0)	0 (0)	5 (3)			
Govt. School For Disabled	0 (0)	217 (100)	0 (0)	9 (7)	205 (91)			
Private School For Disabled	0 (0)	217 (100)	0 (0)	0 (0)	3 (1)			
Government Others	0 (0)	217 (100)	0 (0)	1 (1)	12 (5)			
Private Others	0 (0)	217 (100)	0 (0)	0 (0)	0 (0)			

Note : Distance A : Less than 5 km; B : Between 5-10 km; C : 10+ km.; Source : Data Analysis is based on 2011 Census.



DISCLAIMER

The Terms of Use and Disclaimer of Datanet India Private Limited (hereinafter referred to as "Datanet") for use of this analysis report of **Khanapur Assembly Constituency (Khanapur Vidhan Sabha)** :-

- 1. **Assembly Factbook**[™] is a Registered Trade Mark owned by Datanet.
- 2. All the maps are sketched and graphical representation only and have not been drawn to the scale and also not to represent the actual geographical area or boundary of the unit.
- 3. The data for the aforesaid analysis is based on authentic sources and has been culled from the various publications of Census, CSO and NSSO for district and block level data, various central and state government departments, Central & State Elections Commissions and the concerned Returning Officers' releases, Electoral Rolls, Election results and allied publications, internal assessment, surveys, estimates and analysis. Therefore, certain adjustment of data at micro level may have been done to arrive closer to the macro data.
- 4. Data have been provided on an "As Is" and "As AVAILABLE" basis
- 5. The colours shown in the maps or diagram and charts of a particular party, alliance or AC are indicative and do not represent them.
- 6. This publication which includes maps, sheets, graphs and data would be the property under copyright of Datanet only. The user may use these for its internal study, analysis and research purposes. It's public display, re-selling or any commercial uses by the user are not allowed.
- 7. Datanet has taken due care and caution in compilation and processing of data and allied information, but does not guarantee the accuracy, adequacy or completeness of any information/analysis and will be not responsible for any errors or omissions or for the results obtained from the use of such information/analysis.
- 8. All the contents for the publication have been culled from various authentic sources and Datanet reasonably believes such sources to be reliable, but does not make any representations, express or implied as to the accuracy or fitness of use of such information. The information or contents of the information/analysis do not constitute advice and should not be relied upon in making (or refraining from making) any decision. Any reliance placed upon the information provided by Datanet is the sole responsibility and strictly at the user's risk.
- 9. In no event will Datanet be liable for any damages (including, without limitation, damages for loss of business projects, or loss of profits) arising in contract, tort or otherwise from the use of or inability to use any of its contents, or from any action taken (or refrained from being taken) as a result of using the analysis or any of its contents. Datanet its directors, owners, editors, officials, employees, distributor and agents or any associate will not be liable for any errors in the information contained or any consequences arising from the use of the contents of the provided information/analysis.
- 10. If any provision of these terms and conditions is held invalid or illegal or unenforceable for any reason by any court of competent jurisdiction, such provision shall be severed and the remainder of provisions of the terms and conditions shall continue in full force and effect as if the Term of Use had been executed with the invalid, illegal or unenforceable provision eliminated.
- 11. If there are any discrepancies in the information provided, please bring it to attention of Datanet for suitable rectification measures.

Buy Online This Complete Book At

Datanet India eBooks Store

www.indiastatpublications.com

or go directly at

http://www.indiastatpublications.com/ Assembly_factbook/Karnataka/Uttara_Kannada/ Khanapur

indiastatelections

