

Chhattisgarh

Assembly Factbook™

Vaishali Nagar Assembly Constituency



Key Electoral Data of Vaishali Nagar Assembly Constituency (Vidhan Sabha)



Chhattisgarh Assembly Factbook™

Vaishali Nagar Assembly Constituency



Vaishali Nagar Vidhan Sabha

Editor & Director

Dr. R.K. Thukral

Research Editor

Dr. Shafeeq Rahman

Compiled, Researched and Published by

Datanet India Pvt. Ltd.

D-100, 1st Floor, Okhla Industrial Area, Phase-I, New Delhi- 110020.

Ph.: 91-11- 43580781-84

Email: support@indiastatpublications.com Website: www.indiastatelections.com

Online Book Store:

www.indiastatpublications.com

Report No.: AFB/CG-66-0125

ISBN: 978-93-87312-96-8

First Edition: January, 2018

Eighth Updated Edition: January, 2025

Price: Rs. 11500/-

US\$ 310

© Datanet India Pvt. Ltd.

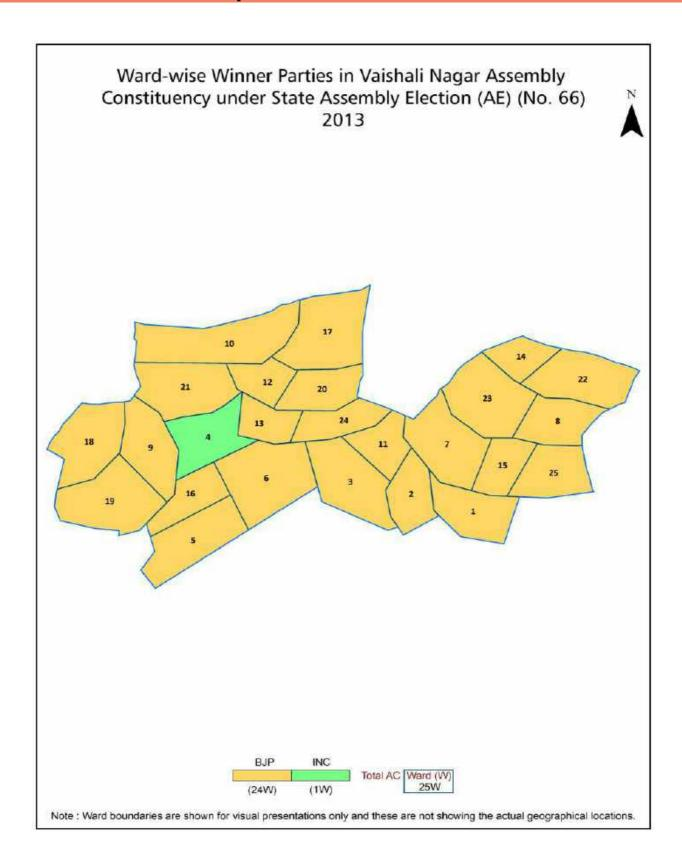
All rights reserved. No part of this book may be reproduced, stored in a retrieval system or transmitted in any form or by any means, mechanical photocopying, photographing, scanning, recording or otherwise without the prior written permission of the publisher. Please refer to Disclaimer at page no. 180 for the use of this publication.

Printed in India

Contents

No.	Particulars	Page No.				
1	Introduction Assembly Constituency - (Vidhan Sabha) at a Glance Features of Assembly as per Delimitation Commission of India (2008)	1-2				
	Location and Political Maps					
2	Location Map Boundaries of Assembly Constituency - (Vidhan Sabha in District Boundaries of Assembly Constituency under Parliamentary Constituency - (Lok Sabha) Ward-wise Winner Parties- 2024, 2023, 2019, 2018, 2014, 2013, 2009 and 2008	3-11				
	Administrative Setup (2011)					
3	District Sub-district Towns Villages Inhabited Villages Uninhabited Villages Village Panchayat Intermediate Panchayat	12				
	Demographics (2011)					
4	Population Households Rural/Urban Population Ward by Population Size Sex Ratio (Total & 0-6 Years) Religious Population Social Population Literacy Rate	13-14				
	Electoral Features					
5	Important Dates of Last Elections Held Electors by Gender Service Electors Voters Voters Turnout Polling Stations & Average Number of Electors per Polling Station Electors by Age Group Present Elected Representatives					
	Historical Summary Election Results					
6	Vote Share of Major Parties Winning Margin (Number & Percentage Polarity of Parties Summary Result of Assembly Segment of Parliamentary Elections 2024, 2019, 2014 and 2009 Summary Result of Assembly Elections 2023, 2018, 2013 and 2008	21-30				
	Polling Station Level Election Results					
7	Name and Number of Polling Station 2024, 2023, 2019, 2018, 2014, 2013, 2009 and 2008 Polling Station-wise Electors, Voters & Voters Turnout 2024, 2023, 2019, 2018, 2014, 2013, 2009 and 2008 Polling Station wise Elections Results 2024, 2023, 2019, 2018, 2014, 2013, 2009 and 2008	31-174				
	Share of Assembly Constituency					
8	are of Assembly Constituency - (Vidhan Sabha) in State, District and liamentary Constituency - (Lok Sabha)					
9	Abbreviation & Sources	177-178				
10	Disclaimer	180				

Location & Political Map



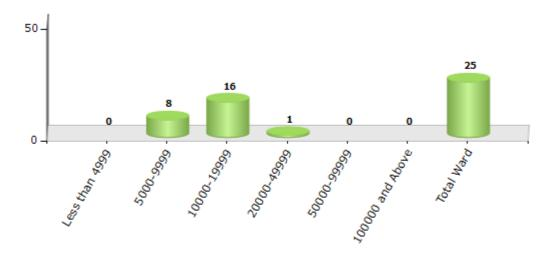


Demographics

Number of Ward by Population Size - 2011

Less than	5000-9999	10000-	20000-	50000-	100000 and	Total
4999		19999	49999	99999	Above	Ward
0	8	16	1	0	0	25

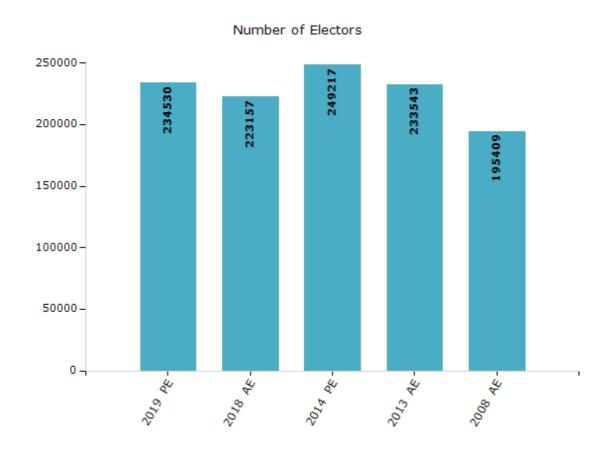
Number of Ward by Population Size - 2011



Electoral Features

Electoral by Male & Female

Year	Male	Female	Others	Total	Year	Male	Female	Others	Total
2019 PE	118854	115668	8	234530	2009 PE	-	-	-	-
2018 AE	113411	109722	24	223157	2008 AE	102869	92540	-	195409
2014 PE	128668	120520	29	249217	2004 PE	-	-	-	-
2013 AE	121205	112312	26	233543	2003 AE	-	-	-	-



Note: AE: Assembly Election, PE: Assembly Segment of Parliamentary Election

Historical Summary Election Results

Summary Result of Assembly Election - 2013

Candidate Name	Party	Votes	Votes %
Vidyaratan Bhasin	ВЈР	72594	51.89
Bhajan Singh Nirankari	INC	48146	34.41
Akhtar Janisar	CSM	8700	6.22
Inder Lal Lahare	BSP	1876	1.34
Pooja Mousi	IND	1025	0.73
Nazrul Islam Khan	IND	845	0.6
Markande Sunil Kumar	IND	838	0.6
Dharmender Yadav	IND	549	0.39
Ramnarayan Yadav	IND	515	0.37
Ali Hussain Siddiqui	IND	422	0.3
Gajanand Jangade	CPI(ML)(L)	301	0.22
Krishna Singh	IND	253	0.18
Harish Kumar Dubay	RPI(A)	252	0.18
Ram Kumar Sahu	IND	247	0.18
Surendra Kapoor Kake Bhaiya	внмм	196	0.14
Dhirendra Pratap Singh	LJP	185	0.13
Nilam Robbins	SP	168	0.12
Meena Tumane	RABP	127	0.09
	NOTA	2670	1.91



Polling Station Level Election Results

Number and Name of Polling Stations (PS) (2018)

Number of Polling Stations	Name of Polling Stations	Number of Polling Stations	Name of Polling Stations
1	Khamhriya Ward No. 01	21	Motilal Nehru Nagar West Ward No. 03
2	Khamhariya Ward No. 01	22	Motilal Nehru Nagar West Ward No. 03
3	Khamhariya Ward No. 01	23	Motilal Nehru Nagar Ward No. 03
4	Junwani Basti Ward No. 01	24	Motilal Nehru Nagar Ward No. 03
5	Junwani Basti Ward No. 01	25	Motilal Nehru Nagar Ward No. 03
6	Junwani Basti Ward No. 01	26	Motilal Nehru Nagar Ward No. 03
7	Junwani Basti Ward No. 01	27	Motilal Nehru Nagar Sada Staf Quarter Ward No. 03
7A	Junwani Basti Ward No. 01	28	Motilal Nehru Nagar Ward No. 03
8	Junwani Basti Uttar Ward No. 02	29	Motilal Nehru Nagar Ward No. 03
9	Junwani Basti Uttar Ward No. 02	30	Kosa Nagar Ward No. 03
10	Junwani Basti Uttar Ward No. 02	31	Kosa Nagar Ward No. 03
11	Junwani Smriti Nagar Ward No. 02	32	Dixit Colony Kosa Nagar Ward No. 03
12	Junwani Smriti Nagar Ward No. 02	33	Dixit Colony Kosa Nagar Ward No. 03
13	Junwani Smriti Nagar Ward No. 02	34	Kosa Nagar Ward No. 03
14	Junwani Smriti Nagar Ward No. 02	35	Radhika Nagar Supela Ward No. 04
15	Junwani Model Town East Ward No. 02	36	Radhika Nagar Supela Ward No. 04
16	Junwani Model Town East Ward No. 02	37	Radhika Nagar Supela Ward No. 04
17	Junwani Model Town East Ward No. 02	38	Krishna Nagar Supela Ward No. 04
18	Junwani Model Town West Ward No. 02	39	Krishna Nagar Supela Ward No. 04
19	Junwani Model Town West Ward No. 02	40	Krishna Nagar Supela Ward No. 04
20	Motilal Nehru Nagar West Ward No. 03	41	Krishna Nagar Supela Ward No. 04
			Contd

Contd....



Polling Station Level Election Results

Polling Station-wise Votes Secured by Overall Top Five Parties in Vaishali Nagar Assembly in Assembly Election (AE) under Durg Parliamentary Constituency in Chhattisgarh (2018)

Number of Polling Station	Winner - Vidya Ratan Bhasin (BJP)	Runner-up - Badruddin Qureshi (INC)	3rd - Manoj Kumar (JCCJ)	4th - Hemant Chauhan (IND)	5th - Anjula Bhargava (AAP)	NOTA	Other	Total Votes Secured
35	401	201	20	1	7	18	9	657
36	296	222	34	0	6	6	8	572
37	211	176	84	1	2	11	9	494
38	348	154	49	3	1	7	18	580
39	212	145	108	4	6	6	21	502
40	330	158	37	3	0	9	20	557
41	293	237	70	3	3	12	6	624
42	391	271	76	4	1	15	50	808
43	393	283	59	2	3	7	36	783
44	266	387	98	5	2	17	23	798
45	235	145	59	5	1	10	14	469
46	297	191	19	5	2	17	19	550
47	201	371	49	5	1	10	21	658
48	331	240	62	5	3	12	21	674
49	374	115	45	7	0	8	14	563
50	179	164	37	8	1	78	32	499
51	262	299	65	3	1	15	19	664
52	349	182	47	2	2	8	16	606
53	365	201	17	4	0	8	15	610
54	113	376	31	1	3	7	10	541
55	180	492	47	6	3	4	15	747
56	270	216	141	5	9	9	22	672
57	387	206	5	3	6	6	19	632
58	292	236	17	4	6	6	12	573
59	314	359	23	2	3	9	13	723
60	351	228	26	15	4	18	15	657
61	366	208	17	6	2	14	23	636
62	321	145	25	11	1	21	23	547
63	237	167	31	0	2	6	7	450
64	440	259	12	6	3	12	33	765
65	343	256	15	1	2	5	10	632
66	517	207	27	6	4	8	23	792
67	404	233	21	25	3	9	21	716
68	476	228	38	10	1	9	22	784
69	402	296	66	6	3	20	24	817

Contd....



Polling Station Level Election Results

Winner, Runner-up and 3rd Party Position & Winning Margin According to Polling Stations in Vaishali Nagar Assembly in Assembly Election (AE) under Durg Parliamentary Constituency in Chhattisgarh (2018)

Polling Station Number	Winner Party	Winner Votes (%)	Runner- up Party	Runner- up Votes (%)	Winning Margin Votes (%)	Third Party	Third Party Votes (%)	Other Votes (%)
70	ВЈР	290 (49.4)	INC	247 (42.08)	43 (7.32)	JCCJ	25 (4.26)	25 (4.26)
71	ВЈР	370 (51.25)	INC	249 (34.49)	121 (16.76)	IND (HC)	38 (5.26)	65 (9)
72	ВЈР	337 (52.9)	INC	179 (28.1)	158 (24.8)	JCCJ	65 (10.2)	56 (8.79)
73	ВЈР	306 (45.27)	INC	289 (42.75)	17 (2.52)	JCCJ	37 (5.47)	44 (6.51)
74	ВЈР	443 (49.78)	INC	333 (37.42)	110 (12.36)	IND (YS)	41 (4.61)	73 (8.2)
75	ВЈР	320 (48.78)	INC	254 (38.72)	66 (10.06)	JCCJ	53 (8.08)	29 (4.42)
76	ВЈР	247 (42.37)	INC	241 (41.34)	6 (1.03)	JCCJ	41 (7.03)	54 (9.26)
77	INC	372 (46.79)	ВЈР	356 (44.78)	16 (2.01)	JCCJ	18 (2.26)	49 (6.16)
78	ВЈР	344 (45.62)	INC	319 (42.31)	25 (3.31)	JCCJ	42 (5.57)	49 (6.5)
79	ВЈР	396 (50.45)	INC	313 (39.87)	83 (10.58)	JCCJ	36 (4.59)	40 (5.1)
80	ВЈР	410 (61.19)	INC	217 (32.39)	193 (28.8)	JCCJ	14 (2.09)	29 (4.33)
81	INC	310 (41.72)	ВЈР	306 (41.18)	4 (0.54)	JCCJ	54 (7.27)	73 (9.83)
82	ВЈР	315 (43.93)	INC	291 (40.59)	24 (3.34)	JCCJ	45 (6.28)	66 (9.21)
83	ВЈР	391 (57.75)	INC	209 (30.87)	182 (26.88)	JCCJ	33 (4.87)	44 (6.5)
84	INC	387 (54.51)	ВЈР	217 (30.56)	170 (23.95)	JCCJ	58 (8.17)	48 (6.76)
85	ВЈР	263 (47.73)	INC	227 (41.2)	36 (6.53)	JCCJ	36 (6.53)	25 (4.54)
86	ВЈР	405 (48.1)	INC	333 (39.55)	72 (8.55)	JCCJ	42 (4.99)	62 (7.36)
87	ВЈР	436 (52.22)	INC	328 (39.28)	108 (12.94)	JCCJ	19 (2.28)	52 (6.23)
88	ВЈР	281 (53.22)	INC	200 (37.88)	81 (15.34)	JCCJ	17 (3.22)	30 (5.68)
89	ВЈР	415 (65.05)	INC	164 (25.71)	251 (39.34)	JCCJ	35 (5.49)	24 (3.76)
90	ВЈР	323 (60.83)	INC	169 (31.83)	154 (29)	JCCJ	10 (1.88)	29 (5.46)
91	ВЈР	380 (65.74)	INC	162 (28.03)	218 (37.71)	JCCJ	12 (2.08)	24 (4.15)
92	ВЈР	515 (71.93)	INC	161 (22.49)	354 (49.44)	JCCJ	12 (1.68)	28 (3.91)
93	ВЈР	430 (70.49)	INC	126 (20.66)	304 (49.83)	JCCJ	12 (1.97)	42 (6.89)
94	ВЈР	543 (68.39)	INC	196 (24.69)	347 (43.7)	JCCJ	16 (2.02)	39 (4.91)
95	ВЈР	432 (50.76)	INC	332 (39.01)	100 (11.75)	JCCJ	26 (3.06)	61 (7.17)
96	ВЈР	280 (53.95)	INC	188 (36.22)	92 (17.73)	JCCJ	27 (5.2)	24 (4.62)
97	ВЈР	231 (44.85)	INC	216 (41.94)	15 (2.91)	JCCJ	36 (6.99)	32 (6.21)
98	INC	338 (49.49)	ВЈР	289 (42.31)	49 (7.18)	JCCJ	31 (4.54)	25 (3.66)
99	INC	537 (71.31)	ВЈР	159 (21.12)	378 (50.19)	JCCJ	37 (4.91)	20 (2.66)
100	INC	495 (93.05)	JCCJ	23 (4.32)	472 (88.73)	ВЈР	6 (1.13)	8 (1.5)
101	INC	250 (50.1)	ВЈР	223 (44.69)	27 (5.41)	JCCJ	11 (2.2)	15 (3.01)
102	ВЈР	281 (55.42)	INC	177 (34.91)	104 (20.51)	JCCJ	26 (5.13)	23 (4.54)
103	INC	308 (50.66)	ВЈР	183 (30.1)	125 (20.56)	JCCJ	83 (13.65)	34 (5.59)
104	INC	581 (89.52)	ВЈР	50 (7.7)	531 (81.82)	JCCJ	8 (1.23)	10 (1.54)

Contd....



DISCLAIMER

The Terms of Use and Disclaimer of Datanet India Private Limited (hereinafter referred to as "Datanet") for use of this analysis report of **Vaishali Nagar Assembly Constituency (Vaishali Nagar Vidhan Sabha)**:-

- 1. **Assembly Factbook™** is a Registered Trade Mark owned by Datanet.
- 2. All the maps are sketched and graphical representation only and have not been drawn to the scale and also not to represent the actual geographical area or boundary of the unit.
- 3. The data for the aforesaid analysis is based on authentic sources and has been culled from the various publications of Census, CSO and NSSO for district and block level data, various central and state government departments, Central & State Elections Commissions and the concerned Returning Officers' releases, Electoral Rolls, Election results and allied publications, internal assessment, surveys, estimates and analysis. Therefore, certain adjustment of data at micro level may have been done to arrive closer to the macro data.
- 4. Data have been provided on an "As Is" and "As AVAILABLE" basis
- 5. The colours shown in the maps or diagram and charts of a particular party, alliance or AC are indicative and do not represent them.
- 6. This publication which includes maps, sheets, graphs and data would be the property under copyright of Datanet only. The user may use these for its internal study, analysis and research purposes. It's public display, re-selling or any commercial uses by the user are not allowed.
- 7. Datanet has taken due care and caution in compilation and processing of data and allied information, but does not guarantee the accuracy, adequacy or completeness of any information/analysis and will be not responsible for any errors or omissions or for the results obtained from the use of such information/analysis.
- 8. All the contents for the publication have been culled from various authentic sources and Datanet reasonably believes such sources to be reliable, but does not make any representations, express or implied as to the accuracy or fitness of use of such information. The information or contents of the information/analysis do not constitute advice and should not be relied upon in making (or refraining from making) any decision. Any reliance placed upon the information provided by Datanet is the sole responsibility and strictly at the user's risk.
- 9. In no event will Datanet be liable for any damages (including, without limitation, damages for loss of business projects, or loss of profits) arising in contract, tort or otherwise from the use of or inability to use any of its contents, or from any action taken (or refrained from being taken) as a result of using the analysis or any of its contents. Datanet its directors, owners, editors, officials, employees, distributor and agents or any associate will not be liable for any errors in the information contained or any consequences arising from the use of the contents of the provided information/analysis.
- 10. If any provision of these terms and conditions is held invalid or illegal or unenforceable for any reason by any court of competent jurisdiction, such provision shall be severed and the remainder of provisions of the terms and conditions shall continue in full force and effect as if the Term of Use had been executed with the invalid, illegal or unenforceable provision eliminated.
- 11. If there are any discrepancies in the information provided, please bring it to attention of Datanet for suitable rectification measures.

Get Complete Book

At Datanet India eBooks Store

www.datanetindia-ebooks.com

or go directly at

http://www.datanetindiaebooks.com/Assembly_factbook/Chhattisgarh/Durg/ Vaishali_Nagar () indiastatelections

