

Chhattisgarh Assembly Factbook[™]

Bilaspur Assembly Constituency



Key Electoral Data of Bilaspur Assembly Constituency (Vidhan Sabha)



Chhattisgarh Assembly Factbook™

Bilaspur Assembly Constituency



Bilaspur Vidhan Sabha

Editor & Director

Dr. R.K. Thukral

Research Editor

Dr. Shafeeq Rahman

Compiled, Researched and Published by

Datanet India Pvt. Ltd.

D-100, 1st Floor, Okhla Industrial Area, Phase-I, New Delhi- 110020.

Ph.: 91-11- 43580781-84

Email: support@indiastatpublications.com Website: www.indiastatelections.com

Online Book Store:

www.indiastatpublications.com

Report No.: AFB/CG-30-0125

ISBN: 978-93-87312-31-9

First Edition: January, 2018

Eighth Updated Edition: January, 2025

Price: Rs. 11500/-

US\$ 310

© Datanet India Pvt. Ltd.

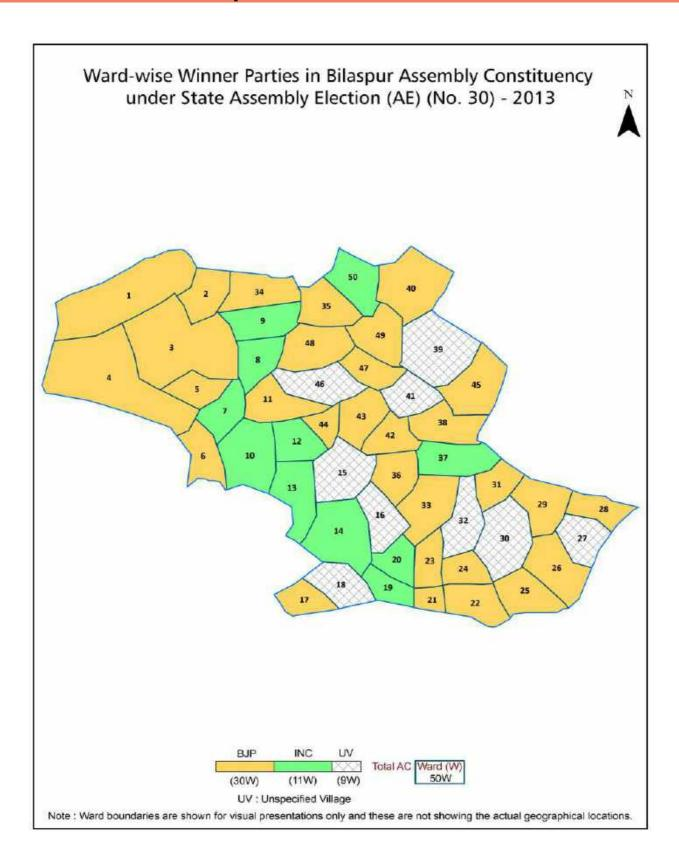
All rights reserved. No part of this book may be reproduced, stored in a retrieval system or transmitted in any form or by any means, mechanical photocopying, photographing, scanning, recording or otherwise without the prior written permission of the publisher. Please refer to Disclaimer at page no. 180 for the use of this publication.

Printed in India

Contents

No.	Particulars	Page No.
1	Introduction Assembly Constituency - (Vidhan Sabha) at a Glance Features of Assembly as per Delimitation Commission of India (2008)	1-2
	Location and Political Maps	
2	Location Map Boundaries of Assembly Constituency - (Vidhan Sabha in District Boundaries of Assembly Constituency under Parliamentary Constituency - (Lok Sabha) Ward-wise Winner Parties- 2024, 2023, 2019, 2018, 2014, 2013, 2009 and 2008	3-11
	Administrative Setup (2011)	
3	District Sub-district Towns Villages Inhabited Villages Uninhabited Villages Village Panchayat Intermediate Panchayat	12
	Demographics (2011)	
4	Population Households Rural/Urban Population Ward by Population Size Sex Ratio (Total & 0-6 Years) Religious Population Social Population Literacy Rate	13-14
	Electoral Features	
5	Important Dates of Last Elections Held Electors by Gender Service Electors Voters Voters Turnout Polling Stations & Average Number of Electors per Polling Station Electors by Age Group Present Elected Representatives	15-20
	Historical Summary Election Results	
6	Vote Share of Major Parties Winning Margin (Number & Percentage Polarity of Parties Summary Result of Assembly Segment of Parliamentary Elections 2024, 2019, 2014, 2009 and 2004 Summary Result of Assembly Elections 2023, 2018, 2013, 2008 and 2003	21-32
	Polling Station Level Election Results	
7	Name and Number of Polling Station 2024, 2023, 2019, 2018, 2014, 2013, 2009 and 2008 Polling Station-wise Electors, Voters & Voters Turnout 2024, 2023, 2019, 2018, 2014, 2013, 2009 and 2008 Polling Station wise Elections Results 2024, 2023, 2019, 2018, 2014, 2013, 2009 and 2008	33-174
	Share of Assembly Constituency	
8	Share of Assembly Constituency - (Vidhan Sabha) in State, District and Parliamentary Constituency - (Lok Sabha)	175
9	Abbreviation & Sources	177-178
10	Disclaimer	180

Location & Political Map

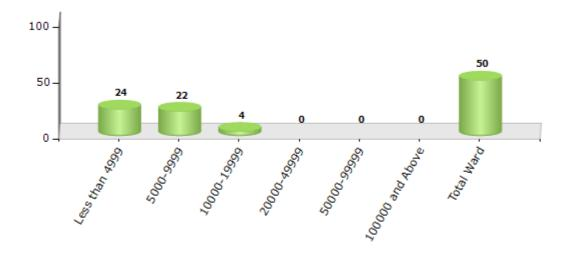


Demographics

Number of Ward by Population Size - 2011

Less than	5000-9999	10000-	20000-	50000-	100000 and	Total
4999		19999	49999	99999	Above	Ward
24	22	4	0	0	0	50

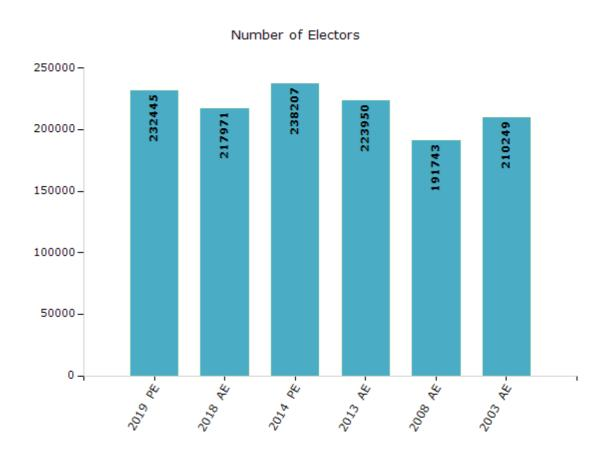
Number of Ward by Population Size - 2011



Electoral Features

Electoral by Male & Female

Year	Male	Female	Others	Total	Year	Male	Female	Others	Total
2019 PE	116202	116221	22	232445	2009 PE	-	-	-	-
2018 AE	109444	108508	19	217971	2008 AE	99008	92735	-	191743
2014 PE	121260	116947	0	238207	2004 PE	-	-	-	-
2013 AE	114647	109303	0	223950	2003 AE	108512	101737	-	210249



Note: AE: Assembly Election, PE: Assembly Segment of Parliamentary Election

Historical Summary Election Results

Summary Result of Assembly Election - 2013

Candidate Name	Party	Votes	Votes %
Amar Agrawal	ВЈР	72255	53.22
Vani Rao	INC	56656	41.73
(Vakil) Vidya Prakash Jangde	IND	849	0.63
Sitaram Singh	BSP	671	0.49
Anil Kumar Gaikwad	IND	288	0.21
Mohan Mishra	IND	272	0.2
Mahesh Kumar Tiwari (Mahraj)	IND	199	0.15
Engineer Indrasen Mogre	IND	186	0.14
Mohammad Yusuf	MNDP	136	0.1
Vineet Singh	AVIRP	116	0.09
Brijnandan Lokhande	RGOP	113	0.08
Anand Kumar Tandan	IND	110	0.08
Mo. Nazarul Haq	ВНВР	105	0.08
Salim Khan	BSSP	96	0.07
Eng. Ramphal Mandre	PRCP	53	0.04
	NOTA	3669	2.7

Polling Station Level Election Results

Number and Name of Polling Stations (PS) (2018)

Number of Polling Stations	Name of Polling Stations	Number of Polling Stations	Name of Polling Stations
1	Bilaspur Nagarpalika Ward N 59	22	Bilaspur Nagar Palik Nigam Ward N.54
2	Bilaspur Nagarpalika Ward N 59 Ram Kirshna Paramhans	23	Purana Sarkanda Arvind Nagar Ward No. 54
3	Bilaspur Nagarpalika Nigam Ward N 59	24	Bilaspur Nagar Palik Nigam Ward No. 54 Arvind Nagar
4	Bilaspur Nagarpalika Nigam Ward N 59	25	Rani Durgawati Nagar Ward No. 51
5	Bilaspur Nagarpalika Nigam Ward N 59	26	Rani Durgawati Nagar Ward No. 51
6	Bilaspur Nagarpalika Nigam Ward N 59	27	Shastriy Nagar Ward No 56
7	Bilaspur Nagarpaliknigam Ward 58 Devki Nandannagar Dixit	28	Rani Durgawati Nagar Ward No. 51
8	Bilaspur Nagarpaliknigam Ward 58 Devki Nandannagar Dixit	29	Shastri Nagar Ward 56
9	Bilaspur Nagarpaliknigam Ward 58 Devki Nandannagar Dixit	30	Shastri Nagar Ward No. 56
10	Bilaspur Nagarpaliknigam Ward 58 Devki Nandannagar Dixit	31	Shastri Nagar Ward No. 56
11	Bilaspur Nagarpalika Nigam Ward N 54	32	Shastri Nagar Ward No. 56
12	Bilaspur Nagarpaliknigam Ward 58 Devki Nandannagar Dixit	33	Ward No. 56 Shashtir Nagar
13	Bilaspur Nagam Palik Nigam Ward No. 54 Arvind Nagar	34	Shastri Nagar Ward No. 56
14	Bilaspur Nagar Palik Nigam Ward No. 54 Arvind Nagar	35	Vikas Nagar Ward No. 1
15	Bilaspur Nagar Palik Nigam Ward No. 54 Arvind Nagar	36	Bilaspur Nagar Palik Nigam Ward N.01 Vikas Nagar
16	Bilaspur Nagar Palik Nigam Ward No. 54 Arvind Nagar	37	Vikas Nagar Ward 1
17	Bilaspur Nagar Palik Nigam Ward No. 54 Arvind Nagar	38	Neharu Nagar Ward No. 3
18	Bilaspur Nagar Palik Nigam Ward No. 54 Arvind Nagar	39	Neharu Nagar Ward No. 3
19	Bilaspur Nagar Palik Nigam Ward No. 54 Arvind Nagar	40	Nehru Nagar Ward No. 3
20	Bilaspur Nagar Palik Nigam Ward No. 54 Arvind Nagar	41	Bilaspur Nagar Palik Nigam, Nerhu Nagar Ward 03
21	Bilaspur Nagar Palik Nigam Ward No. 54 Arvind Nagar	42	Nehru Nagar Ward 3



Polling Station Level Election Results

Polling Station-wise Votes Secured by Overall Top Five Parties in Bilaspur Assembly in Assembly Election (AE) under Bilaspur Parliamentary Constituency in Chhattisgarh (2018)

Number of Polling Station	Winner - Shailesh Pandey (INC)	Runner-up - Amar Agrawal (BJP)	3rd - Brijesh Sahu (JCCJ)	4th - Dr. Shailesh Ahuja, Advocate (AAP)	5th - Avishek Ekka (IND)	NOTA	Other	Total Votes Secured
36	366	305	18	2	3	6	6	706
37	243	230	11	1	0	6	6	497
38	275	185	3	4	0	7	10	484
39	207	203	6	2	3	10	15	446
40	402	184	9	4	1	3	8	611
41	368	352	16	5	1	15	24	781
42	170	170	13	3	0	4	6	366
43	408	283	29	2	3	10	27	762
44	342	287	48	9	0	6	10	702
45	329	203	11	4	0	2	15	564
46	408	218	55	2	5	10	25	723
47	279	268	12	0	1	2	8	570
48	289	236	8	3	3	9	16	564
49	323	306	12	1	3	1	12	658
50	219	177	9	1	0	1	3	410
51	291	331	12	7	5	9	13	668
52	284	448	5	3	5	12	20	777
53	192	236	8	7	2	4	3	452
54	185	305	10	3	0	5	10	518
55	261	262	5	6	0	2	3	539
56	395	389	17	5	1	5	4	816
57	267	230	8	0	7	0	5	517
58	267	233	11	3	6	8	7	535
59	218	304	2	15	0	11	15	565
60	268	380	9	10	2	2	15	686
61	325	291	5	9	2	4	15	651
62	313	272	11	9	2	4	19	630
63	391	294	14	4	5	6	16	730
64	238	226	6	8	5	6	19	508
65	335	350	11	4	1	9	34	744
66	218	184	8	1	1	3	17	432
67	319	231	29	4	3	7	35	628
68	284	160	18	8	0	4	20	494
69	259	151	16	2	2	2	14	446
70	323	239	10	7	0	8	9	596

Contd....



Polling Station Level Election Results

Winner, Runner-up and 3rd Party Position & Winning Margin According to Polling Stations in Bilaspur Assembly in Assembly Election (AE) under Bilaspur Parliamentary Constituency in Chhattisgarh (2018)

Polling Station Number	Winner Party	Winner Votes (%)	Runner- up Party	Runner- up Votes (%)	Winning Margin Votes (%)	Third Party	Third Party Votes (%)	Other Votes (%)
71	INC	427 (57.78)	ВЈР	215 (29.09)	212 (28.69)	JCCJ	64 (8.66)	33 (4.47)
72	INC	411 (64.83)	ВЈР	180 (28.39)	231 (36.44)	JCCJ	27 (4.26)	16 (2.52)
73	INC	392 (56.16)	ВЈР	269 (38.54)	123 (17.62)	ABSSP	9 (1.29)	28 (4.01)
74	INC	260 (41.2)	ВЈР	185 (29.32)	75 (11.88)	JCCJ	151 (23.93)	35 (5.55)
75	INC	166 (40.1)	ВЈР	129 (31.16)	37 (8.94)	JCCJ	89 (21.5)	30 (7.25)
76	INC	263 (48.35)	ВЈР	253 (46.51)	10 (1.84)	JCCJ	7 (1.29)	21 (3.86)
77	INC	425 (79.74)	ВЈР	80 (15.01)	345 (64.73)	JCCJ	4 (0.75)	24 (4.5)
78	INC	232 (49.26)	ВЈР	227 (48.2)	5 (1.06)	JCCJ	4 (0.85)	8 (1.7)
79	INC	355 (61.53)	ВЈР	185 (32.06)	170 (29.47)	JCCJ	24 (4.16)	13 (2.25)
80	INC	234 (50.11)	ВЈР	164 (35.12)	70 (14.99)	JCCJ	51 (10.92)	18 (3.85)
81	JCCJ	250 (40.32)	ВЈР	177 (28.55)	73 (11.77)	INC	137 (22.1)	56 (9.03)
82	INC	326 (63.06)	ВЈР	138 (26.69)	188 (36.37)	JCCJ	38 (7.35)	15 (2.9)
83	ВЈР	221 (34.53)	JCCJ	204 (31.88)	17 (2.65)	INC	159 (24.84)	56 (8.75)
84	INC	211 (45.67)	ВЈР	184 (39.83)	27 (5.84)	JCCJ	50 (10.82)	17 (3.68)
85	INC	333 (56.16)	ВЈР	219 (36.93)	114 (19.23)	JCCJ	21 (3.54)	20 (3.37)
86	INC	209 (64.31)	ВЈР	83 (25.54)	126 (38.77)	JCCJ	26 (8)	7 (2.15)
87	INC	330 (63.34)	ВЈР	124 (23.8)	206 (39.54)	JCCJ	54 (10.36)	13 (2.5)
88	INC	419 (66.51)	ВЈР	146 (23.17)	273 (43.34)	JCCJ	41 (6.51)	24 (3.81)
89	INC	485 (65.54)	ВЈР	218 (29.46)	267 (36.08)	JCCJ	14 (1.89)	23 (3.11)
90	ВЈР	257 (51.92)	INC	202 (40.81)	55 (11.11)	JCCJ	9 (1.82)	27 (5.45)
91	INC	264 (47.65)	ВЈР	241 (43.5)	23 (4.15)	JCCJ	27 (4.87)	22 (3.97)
92	ВЈР	430 (61.69)	INC	223 (31.99)	207 (29.7)	IND (AE)	13 (1.87)	31 (4.45)
93	INC	464 (78.91)	ВЈР	110 (18.71)	354 (60.2)	JCCJ	3 (0.51)	11 (1.87)
94	INC	263 (59.37)	BJP	140 (31.6)	123 (27.77)	JCCJ	14 (3.16)	26 (5.87)
95	INC	133 (46.18)	BJP	124 (43.06)	9 (3.12)	JCCJ	17 (5.9)	14 (4.86)
96	INC	606 (74.91)	BJP	162 (20.02)	444 (54.89)	JCCJ	9 (1.11)	32 (3.96)
97	INC	307 (58.03)	BJP	179 (33.84)	128 (24.19)	JCCJ	10 (1.89)	33 (6.24)
98	INC	571 (74.64)	BJP	155 (20.26)	416 (54.38)	JCCJ	14 (1.83)	25 (3.27)
99	INC	431 (47.05)	BJP	388 (42.36)	43 (4.69)	JCCJ	46 (5.02)	51 (5.57)
100	INC	395 (64.23)	BJP	178 (28.94)	217 (35.29)	JCCJ	19 (3.09)	23 (3.74)
101	INC	294 (53.75)	ВЈР	122 (22.3)	172 (31.45)	JCCJ	91 (16.64)	40 (7.31)
102	ВЈР	258 (49.52)	INC	243 (46.64)	15 (2.88)	AAP	3 (0.58)	17 (3.26)
103	INC	353 (47.96)	ВЈР	346 (47.01)	7 (0.95)	JCCJ	10 (1.36)	27 (3.67)
104	ВЈР	338 (54.52)	INC	254 (40.97)	84 (13.55)	IND (TR)	5 (0.81)	23 (3.71)
105	INC	361 (48.59)	ВЈР	347 (46.7)	14 (1.89)	IND (RK)	6 (0.81)	29 (3.9)

Contd....



DISCLAIMER

The Terms of Use and Disclaimer of Datanet India Private Limited (hereinafter referred to as "Datanet") for use of this analysis report of **Bilaspur Assembly Constituency (Bilaspur Vidhan Sabha)**:-

- Assembly Factbook™ is a Registered Trade Mark owned by Datanet.
- 2. All the maps are sketched and graphical representation only and have not been drawn to the scale and also not to represent the actual geographical area or boundary of the unit.
- 3. The data for the aforesaid analysis is based on authentic sources and has been culled from the various publications of Census, CSO and NSSO for district and block level data, various central and state government departments, Central & State Elections Commissions and the concerned Returning Officers' releases, Electoral Rolls, Election results and allied publications, internal assessment, surveys, estimates and analysis. Therefore, certain adjustment of data at micro level may have been done to arrive closer to the macro data.
- 4. Data have been provided on an "As Is" and "As AVAILABLE" basis
- 5. The colours shown in the maps or diagram and charts of a particular party, alliance or AC are indicative and do not represent them.
- 6. This publication which includes maps, sheets, graphs and data would be the property under copyright of Datanet only. The user may use these for its internal study, analysis and research purposes. It's public display, re-selling or any commercial uses by the user are not allowed.
- 7. Datanet has taken due care and caution in compilation and processing of data and allied information, but does not guarantee the accuracy, adequacy or completeness of any information/analysis and will be not responsible for any errors or omissions or for the results obtained from the use of such information/analysis.
- 8. All the contents for the publication have been culled from various authentic sources and Datanet reasonably believes such sources to be reliable, but does not make any representations, express or implied as to the accuracy or fitness of use of such information. The information or contents of the information/analysis do not constitute advice and should not be relied upon in making (or refraining from making) any decision. Any reliance placed upon the information provided by Datanet is the sole responsibility and strictly at the user's risk.
- 9. In no event will Datanet be liable for any damages (including, without limitation, damages for loss of business projects, or loss of profits) arising in contract, tort or otherwise from the use of or inability to use any of its contents, or from any action taken (or refrained from being taken) as a result of using the analysis or any of its contents. Datanet its directors, owners, editors, officials, employees, distributor and agents or any associate will not be liable for any errors in the information contained or any consequences arising from the use of the contents of the provided information/analysis.
- 10. If any provision of these terms and conditions is held invalid or illegal or unenforceable for any reason by any court of competent jurisdiction, such provision shall be severed and the remainder of provisions of the terms and conditions shall continue in full force and effect as if the Term of Use had been executed with the invalid, illegal or unenforceable provision eliminated.
- 11. If there are any discrepancies in the information provided, please bring it to attention of Datanet for suitable rectification measures.

Get Complete Book

At Datanet India eBooks Store

www.datanetindia-ebooks.com

or go directly at

http://www.datanetindiaebooks.com/Assembly_factbook/Chhattisgarh/Bilaspur/ Bilaspur () indiastatelections

